

MSCI Global Investable Market Indices Methodology

Index Construction Objectives, Guiding Principles and Methodology for the MSCI Global Investable Market Indices

February 2011

Table of Contents

	tline of the Methodology Book	
Sec	tion 1: Introduction to the MSCI Global Investable Market Indices	6
Sec	tion 2: Constructing the MSCI Global Investable Market Indices	8
2.1	Defining the Equity Universe	
	2.1.1 Identifying Eligible Equity Securities	8
	2.1.2 Country Classification of Eligible Securities	
2.2	DETERMINING THE MARKET INVESTABLE EQUITY UNIVERSES	
	2.2.1 Equity Universe Minimum Size Requirement	
	2.2.2 Equity Universe Minimum Float-Adjusted Market Capitalization Requirement	
	2.2.3 DM and EM Minimum Liquidity Requirement	
	2.2.4 Global Minimum Foreign Inclusion Factor Requirement	
	2.2.5 Minimum Length of Trading Requirement	
2.3	DEFINING MARKET CAPITALIZATION SIZE-SEGMENTS FOR EACH MARKET	
2.5	2.3.1 Defining the Market Coverage Target Range for Each Size-Segment	
	2.3.2 Determining the Global Minimum Size Range for Each Size-Segment	17 15
	2.3.2.1 Defining the Global Minimum Size Reference	15
	2.3.3 Determining the Segment Number of Companies and Associated Market Size-Segment Cutoffs	
	2.3.4 Assigning Companies to the Size-Segments	
	2.3.5 Applying Final Size-Segment Investability Requirements and Index Continuity Rules	
	2.3.5.1 Minimum Free Float Market Capitalization Requirement	
	2.3.5.2 Minimum Liquidity Requirement for the Standard Indices	19
	2.3.5.3 Minimum Foreign Room Requirement for the Standard Indices	
2.4	INDEX CONTINUITY RULES FOR THE STANDARD INDICES	
2.5	CREATING STYLE INDICES WITHIN EACH SIZE-SEGMENT	
2.6	CLASSIFYING SECURITIES UNDER THE GLOBAL INDUSTRY CLASSIFICATION STANDARD	
2.7	Creating Size-Segment Indices: Examples	22
2.7	CREATING SIZE-SEGMENT INDICES: EXAMPLES	
		22
	2.7.1 Determining Market Size-Segment Cutoffs and Assigning Companies to the Size-Segments	22
Sec	2.7.1 Determining Market Size-Segment Cutoffs and Assigning Companies to the Size-Segments tion 3: Maintaining the MSCI Global Investable Market Indices	22 25 25
Sec	2.7.1 Determining Market Size-Segment Cutoffs and Assigning Companies to the Size-Segments tion 3: Maintaining the MSCI Global Investable Market Indices SEMI-ANNUAL INDEX REVIEWS IN MAY AND NOVEMBER	22 25 26 26
Sec	2.7.1 Determining Market Size-Segment Cutoffs and Assigning Companies to the Size-Segments tion 3: Maintaining the MSCI Global Investable Market Indices SEMI-ANNUAL INDEX REVIEWS IN MAY AND NOVEMBER	22252626
Sec	2.7.1 Determining Market Size-Segment Cutoffs and Assigning Companies to the Size-Segments tion 3: Maintaining the MSCI Global Investable Market Indices	222526262627
Sec	2.7.1 Determining Market Size-Segment Cutoffs and Assigning Companies to the Size-Segments tion 3: Maintaining the MSCI Global Investable Market Indices	22252626262727
Sec	2.7.1 Determining Market Size-Segment Cutoffs and Assigning Companies to the Size-Segments	2225262626272728
Sec	2.7.1 Determining Market Size-Segment Cutoffs and Assigning Companies to the Size-Segments	22252626272728
Sec	2.7.1 Determining Market Size-Segment Cutoffs and Assigning Companies to the Size-Segments tion 3: Maintaining the MSCI Global Investable Market Indices	2225262627272828
Sec	2.7.1 Determining Market Size-Segment Cutoffs and Assigning Companies to the Size-Segments	222526262727282828
Sec	2.7.1 Determining Market Size-Segment Cutoffs and Assigning Companies to the Size-Segments tion 3: Maintaining the MSCI Global Investable Market Indices SEMI-ANNUAL INDEX REVIEWS IN MAY AND NOVEMBER 3.1.1 Updating the Equity Universe 3.1.2 Updating the Market Investable Equity Universes 3.1.2.1 Updating the Equity Universe Minimum Size Requirement 3.1.2.2 Updating the Equity Universe Minimum Free Float—Adjusted Market Capitalization 3.1.2.3 Minimum Liquidity Requirement for Existing Constituents 3.1.2.4 Global Minimum Foreign Inclusion Factor Requirement 3.1.3 Recalculating the Global Minimum Size References and Global Minimum Size Ranges 3.1.4 Reassessing the Segment Number of Companies and the Market Size-Segment Cutoffs 3.1.4.1 Determining Initial Segment Number of Companies 3.1.4.2 Changes in the Segment Number of Companies	
Sec	2.7.1 Determining Market Size-Segment Cutoffs and Assigning Companies to the Size-Segments tion 3: Maintaining the MSCI Global Investable Market Indices SEMI-ANNUAL INDEX REVIEWS IN MAY AND NOVEMBER 3.1.1 Updating the Equity Universe 3.1.2 Updating the Market Investable Equity Universes 3.1.2.1 Updating the Equity Universe Minimum Size Requirement 3.1.2.2 Updating the Equity Universe Minimum Free Float—Adjusted Market Capitalization 3.1.2.3 Minimum Liquidity Requirement for Existing Constituents 3.1.2.4 Global Minimum Foreign Inclusion Factor Requirement 3.1.3 Recalculating the Global Minimum Size References and Global Minimum Size Ranges 3.1.4 Reassessing the Segment Number of Companies and the Market Size-Segment Cutoffs 3.1.4.1 Determining Initial Segment Number of Companies 3.1.5 Assigning Companies to Appropriate Size-Segments	2225262627272828282828
Sec	2.7.1 Determining Market Size-Segment Cutoffs and Assigning Companies to the Size-Segments tion 3: Maintaining the MSCI Global Investable Market Indices SEMI-ANNUAL INDEX REVIEWS IN MAY AND NOVEMBER 3.1.1 Updating the Equity Universe 3.1.2 Updating the Market Investable Equity Universes 3.1.2.1 Updating the Equity Universe Minimum Size Requirement 3.1.2.2 Updating the Equity Universe Minimum Free Float—Adjusted Market Capitalization 3.1.2.3 Minimum Liquidity Requirement for Existing Constituents 3.1.2.4 Global Minimum Foreign Inclusion Factor Requirement 3.1.3 Recalculating the Global Minimum Size References and Global Minimum Size Ranges 3.1.4 Reassessing the Segment Number of Companies and the Market Size-Segment Cutoffs 3.1.4.1 Determining Initial Segment Number of Companies 3.1.5 Assigning Companies to Appropriate Size-Segments 3.1.5 Using Buffer Zones to Manage the Migration of Companies between Size-Segment Indices	
Sec	2.7.1 Determining Market Size-Segment Cutoffs and Assigning Companies to the Size-Segments tion 3: Maintaining the MSCI Global Investable Market Indices SEMI-ANNUAL INDEX REVIEWS IN MAY AND NOVEMBER 3.1.1 Updating the Equity Universe 3.1.2 Updating the Market Investable Equity Universes 3.1.2.1 Updating the Equity Universe Minimum Size Requirement 3.1.2.2 Updating the Equity Universe Minimum Free Float—Adjusted Market Capitalization 3.1.2.3 Minimum Liquidity Requirement for Existing Constituents 3.1.2.4 Global Minimum Foreign Inclusion Factor Requirement 3.1.3 Recalculating the Global Minimum Size References and Global Minimum Size Ranges 3.1.4 Reassessing the Segment Number of Companies and the Market Size-Segment Cutoffs 3.1.4.1 Determining Initial Segment Number of Companies 3.1.4.2 Changes in the Segment Number of Companies 3.1.5 Assigning Companies to Appropriate Size-Segments 3.1.5 Using Buffer Zones to Manage the Migration of Companies between Size-Segment Indices 3.1.6 Assessing Conformity with Final Size-Segment Investability Requirements	222526262727282828283131
Sec	2.7.1 Determining Market Size-Segment Cutoffs and Assigning Companies to the Size-Segments tion 3: Maintaining the MSCI Global Investable Market Indices. SEMI-ANNUAL INDEX REVIEWS IN MAY AND NOVEMBER. 3.1.1 Updating the Equity Universe. 3.1.2 Updating the Market Investable Equity Universes. 3.1.2.1 Updating the Equity Universe Minimum Size Requirement. 3.1.2.2 Updating the Equity Universe Minimum Free Float—Adjusted Market Capitalization. 3.1.2.3 Minimum Liquidity Requirement for Existing Constituents. 3.1.2.4 Global Minimum Foreign Inclusion Factor Requirement. 3.1.2.5 Recalculating the Global Minimum Size References and Global Minimum Size Ranges. 3.1.4 Reassessing the Segment Number of Companies and the Market Size-Segment Cutoffs. 3.1.4.1 Determining Initial Segment Number of Companies. 3.1.4.2 Changes in the Segment Number of Companies. 3.1.5 Assigning Companies to Appropriate Size-Segments. 3.1.5 Using Buffer Zones to Manage the Migration of Companies between Size-Segment Indices. 3.1.6 Assessing Conformity with Final Size-Segment Investability Requirements.	222526262727282828293131
Sec	2.7.1 Determining Market Size-Segment Cutoffs and Assigning Companies to the Size-Segments tion 3: Maintaining the MSCI Global Investable Market Indices SEMI-ANNUAL INDEX REVIEWS IN MAY AND NOVEMBER 3.1.1 Updating the Equity Universe 3.1.2 Updating the Market Investable Equity Universes 3.1.2.1 Updating the Equity Universe Minimum Size Requirement 3.1.2.2 Updating the Equity Universe Minimum Free Float-Adjusted Market Capitalization 3.1.2.3 Minimum Liquidity Requirement for Existing Constituents 3.1.2.4 Global Minimum Foreign Inclusion Factor Requirement 3.1.3 Recalculating the Global Minimum Size References and Global Minimum Size Ranges 3.1.4 Reassessing the Segment Number of Companies and the Market Size-Segment Cutoffs 3.1.4.1 Determining Initial Segment Number of Companies 3.1.4.2 Changes in the Segment Number of Companies 3.1.5.1 Using Buffer Zones to Manage the Migration of Companies between Size-Segment Indices 3.1.6 Assessing Conformity with Final Size-Segment Investability Requirements 3.1.6.1 For New Constituents 3.1.6.2 For Existing Constituents	
Sec	2.7.1 Determining Market Size-Segment Cutoffs and Assigning Companies to the Size-Segments	2225262627282828313132313233
Sec	2.7.1 Determining Market Size-Segment Cutoffs and Assigning Companies to the Size-Segments	
Sec 3.1	2.7.1 Determining Market Size-Segment Cutoffs and Assigning Companies to the Size-Segments. 2.7.1 Maintaining the MSCI Global Investable Market Indices. SEMI-ANNUAL INDEX REVIEWS IN MAY AND NOVEMBER. 3.1.1 Updating the Equity Universe. 3.1.2 Updating the Equity Universe. 3.1.2.1 Updating the Equity Universe Minimum Size Requirement. 3.1.2.2 Updating the Equity Universe Minimum Free Float—Adjusted Market Capitalization. 3.1.2.3 Minimum Liquidity Requirement for Existing Constituents. 3.1.2.4 Global Minimum Foreign Inclusion Factor Requirement. 3.1.3 Recalculating the Global Minimum Size References and Global Minimum Size Ranges. 3.1.4 Reassessing the Segment Number of Companies and the Market Size-Segment Cutoffs. 3.1.4.1 Determining Initial Segment Number of Companies. 3.1.4.2 Changes in the Segment Number of Companies. 3.1.5 Assigning Companies to Appropriate Size-Segments. 3.1.5 Using Buffer Zones to Manage the Migration of Companies between Size-Segment Indices. 3.1.6 Assessing Conformity with Final Size-Segment Investability Requirements. 3.1.6.1 For New Constituents. 3.1.6.2 For Existing Constituents. 3.1.7 Semi-Annual Index Review of Changes in Foreign Inclusion Factors (FIFs). 3.1.8 Semi-Annual Index Review of Changes in Number of Shares (NOS).	
Sec	2.7.1 Determining Market Size-Segment Cutoffs and Assigning Companies to the Size-Segments stion 3: Maintaining the MSCI Global Investable Market Indices SEMI-ANNUAL INDEX REVIEWS IN MAY AND NOVEMBER 3.1.1 Updating the Equity Universe 3.1.2 Updating the Equity Universe Minimum Size Requirement 3.1.2.1 Updating the Equity Universe Minimum Free Float—Adjusted Market Capitalization 3.1.2.2 Updating the Equity Universe Minimum Free Float—Adjusted Market Capitalization 3.1.2.3 Minimum Liquidity Requirement for Existing Constituents 3.1.4 Global Minimum Foreign Inclusion Factor Requirement 3.1.5 Recalculating the Global Minimum Size References and Global Minimum Size Ranges 3.1.4 Determining Initial Segment Number of Companies and the Market Size-Segment Cutoffs 3.1.5 Assigning Companies to Appropriate Size-Segments 3.1.5 Using Buffer Zones to Manage the Migration of Companies between Size-Segment Indices 3.1.6 Assessing Conformity with Final Size-Segment Investability Requirements 3.1.6.1 For New Constituents 3.1.7 Semi-Annual Index Review of Changes in Foreign Inclusion Factors (FIFs) 3.1.8 Semi-Annual Index Review of Changes in Number of Shares (NOS) QUARTERLY INDEX REVIEWS IN FEBRUARY AND AUGUST	
Sec 3.1	2.7.1 Determining Market Size-Segment Cutoffs and Assigning Companies to the Size-Segments stion 3: Maintaining the MSCI Global Investable Market Indices	
Sec 3.1	2.7.1 Determining Market Size-Segment Cutoffs and Assigning Companies to the Size-Segments. 2.7.1 Maintaining the MSCI Global Investable Market Indices. 2.7.2 SEMI-ANNUAL INDEX REVIEWS IN MAY AND NOVEMBER. 3.1.1 Updating the Equity Universe. 3.1.2 Updating the Market Investable Equity Universes. 3.1.2.1 Updating the Equity Universe Minimum Size Requirement. 3.1.2.2 Updating the Equity Universe Minimum Free Float—Adjusted Market Capitalization. 3.1.2.3 Minimum Liquidity Requirement for Existing Constituents. 3.1.2.4 Global Minimum Foreign Inclusion Factor Requirement. 3.1.3 Recalculating the Global Minimum Size References and Global Minimum Size Ranges. 3.1.4 Reassessing the Segment Number of Companies and the Market Size-Segment Cutoffs. 3.1.4.1 Determining Initial Segment Number of Companies. 3.1.5 Assigning Companies to Appropriate Size-Segments. 3.1.5 Assigning Companies to Appropriate Size-Segment Investability Requirements. 3.1.6.1 For New Constituents. 3.1.6.2 For Existing Constituents. 3.1.6.3 For Existing Constituents. 3.1.6.5 For Existing Constituents. 3.1.7 Semi-Annual Index Review of Changes in Foreign Inclusion Factors (FIFs). 3.1.8 Semi-Annual Index Review of Changes in Number of Shares (NOS). 3.1.9 Date of Data Used for Semi-Annual Index Review. QUARTERLY INDEX REVIEWS IN FEBRUARY AND AUGUST. 3.2.1 Quarterly Index Review of Size-Segment Migrations. 3.2.1.1 Updating the Global Minimum Size References and Global Minimum Size Ranges.	
Sec 3.1	2.7.1 Determining Market Size-Segment Cutoffs and Assigning Companies to the Size-Segments. 2.7.1 Maintaining the MSCI Global Investable Market Indices. SEMI-ANNUAL INDEX REVIEWS IN MAY AND NOVEMBER. 3.1.1 Updating the Equity Universe. 3.1.2 Updating the Market Investable Equity Universes. 3.1.2.1 Updating the Equity Universe Minimum Size Requirement. 3.1.2.2 Updating the Equity Universe Minimum Free Float—Adjusted Market Capitalization. 3.1.2.3 Minimum Liquidity Requirement for Existing Constituents. 3.1.2.4 Global Minimum Foreign Inclusion Factor Requirement. 3.1.3 Recalculating the Global Minimum Size References and Global Minimum Size Ranges. 3.1.4 Determining Initial Segment Number of Companies and the Market Size-Segment Cutoffs. 3.1.4.1 Determining Initial Segment Number of Companies. 3.1.5 Assigning Companies to Appropriate Size-Segments. 3.1.5 Using Buffer Zones to Manage the Migration of Companies between Size-Segment Indices. 3.1.6 For New Constituents. 3.1.7 Semi-Annual Index Review of Changes in Foreign Inclusion Factors (FIFs). 3.1.8 Semi-Annual Index Review of Changes in Number of Shares (NOS). 3.1.9 Date of Data Used for Semi-Annual Index Review. QUARTERLY INDEX REVIEWS IN FEBRUARY AND AUGUST. 3.2.1 Quarterly Index Review of Size-Segment Migrations. 3.2.1.1 Updating the Global Minimum Size References and Global Minimum Size Ranges.	

MSCI Global Investable Market Indices Methodology

| February 2011

	3.2.2	Quarterly Index Review of Addition of Companies Currently not Constituents of the Investable	
	202	Indices	
	3.2.3	Quarterly Index Review of Changes in FIFs	
	3.2.4	Quarterly Index Review of Changes in Number of Shares (NOS)	
		ate of Data Used for Quarterly Index Review:	
3.3		GOING EVENT-RELATED CHANGES	
	3.3.1	Determining the Interim Market Size-Segment Cutoffs for Daily Maintenance	
	3.3.2	Updating the Segment Number of Companies	
	3.3.3	Corporate Events Affecting Existing Index Constituents	
	3.3.3		
	3.3.3		
	3.3.3		
	3.3.3	. ,	
	3.3.4	Corporate Events Affecting Non-Index Constituents	
		.1 IPOs and Other Early Inclusions	
3.4		NOUNCEMENT POLICY	
	3.4.1	Semi-Annual Index Review	
	3.4.2	Quarterly Index Review	
	3.4.3	Ongoing Event-Related Changes	
	3.4.3		
	3.4.3		
	3.4.4	IPOs and Other Early Inclusions	
	3.4.5	Global Industry Classification Standard (GICS)	49
Sec	tion 4:	MSCI All Cap Indices	50
4.1	Coi	NSTRUCTING THE MSCI ALL CAP INDICES	50
	4.1.1	Micro Cap Maximum Size Requirement	
	4.1.2	Micro Cap Minimum Size Requirement	
	4.1.3	Micro Cap Minimum Liquidity Requirement	
	4.1.4	Global Minimum Foreign Inclusion Factor Requirement	
	4.1.5	Minimum Length of Trading Requirement	
4.2		NTAINING THE MSCI ALL CAP INDICES	
7.2	4.2.1	Semi-Annual Index Reviews in May and November	
	4.2.1 4.2.1	•	
	4.2.1		
	4.2.2	Quarterly Index Reviews of February and August	
	4.2.3	Ongoing Event-Related Changes	
_			
Sec		MSCI Frontier Markets Indices	
5.1	Fre	ONTIER MARKETS DEFINITION	54
	5.1.1	Updating MSCI Frontier Markets Index Coverage	54
5.2	ME	THODOLOGY USED TO CONSTRUCT AND MAINTAIN THE MSCI FRONTIER MARKETS INDICES	54
	5.2.1	Categorization of Frontier Markets into Larger and Smaller Markets	55
	5.2.1	.1 Equity Universe Minimum Float-Adjusted Market Capitalization Requirement	56
	5.2.1	.2 Global Minimum Foreign Inclusion Factor Requirement	56
	5.2.1		
	5.2.2	Categorization of Frontier Markets into very low, low or average liquidity markets	
	5.2.3	Final Size-Segment Investability Requirements	57
	5.2.4	Treatment of Securities with Low Foreign Room	58
	5.2.5	Index Continuity Rules	59
	5.2.6	Implementation of Corporate Events	59
	5.2.7	IPOs and Other Early Inclusions	60
An	pendix	I: Equity Markets and Universe	
	-	II: Market Classification Framework	
	-		
Ap	pendix	III: Country Classification of Securities	72
An	pendix	IV: Free Float Definition and Estimation Guidelines	76

MSCI Global Investable Market Indices Methodology

| February 2011

Appendix V: Global Industry Classification Standard (GICS)	86
Appendix VI: Price Source for Securities	92
Appendix VII: Policy Regarding Trading Suspensions During Index Reviews	93
Appendix VIII: Updating the Global Minimum Size References and Ranges	
Appendix IX: Minimum Market-Relative Liquidity Requirements for the Standard Index	
Appendix X: MSCI Frontier Markets Indices Country Classification	
Appendix XI: Transition	
Provisional Indices	100
Deriving the Size-Segment Indices at Initial Construction of the Provisional Indices Publication of Provisional Indices	
REFLECTING CONSTITUENT CHANGES IN THE STANDARD INDICES AT THE TRANSITION POINTSINDEX REVIEWS AND TREATMENT OF ON-GOING MARKET EVENTS DURING THE TRANSITION PERIOD	
Ongoing Event Related Changes	
May 2007 Annual Full Country Index Review of the Standard Indices and Semi-Annual Index Review	
Small Cap Index	
August 2007 Quarterly Index Review	
November 2007 Semi-Annual Index Review.	
February 2008 Quarterly Index Review	
May 2008 Semi-Annual Index Review	
Transitioning Other Indices	106
Global Value and Growth Indices	106
Euro and Pan-Euro Indices	
Indices Based on the Standard Indices	106
SUMMARY TRANSITION TIMELINE	108
Appendix XII: Transition of MSCI China A Index	111
Appendix XIII: MSCI DR Indices	114

Outline of the Methodology Book

This methodology book outlines MSCI's index objectives and details the methodology employed to create and maintain the MSCI Global Investable Market Indices.

Section 1 provides an introduction and background to the MSCI Global Investable Market Index family including the objectives and design of the indices.

Section 2 details the principles and the methodology used for index construction. This includes the investability requirements and the size-segmentation methodology used in constructing the indices.

Section 3 describes the maintenance principles employed for reflecting the evolution of the markets in a timely fashion while providing index stability and controlling turnover.

Section 4 details the principles and the methodology used for MSCI All Cap Indices construction.

Section 5 details the principles and the methodology used for MSCI Frontier Markets Indices construction.

The Appendices contain details on equity market coverage, country classification of securities, free float definition and estimation, and other attributes.

This book was last updated in February 2011.

Section 1: Introduction to the MSCI Global Investable Market Indices

For over 35 years, MSCI has constructed the most widely used international equity indices for institutional investors. The MSCI global equity indices have maintained their leading position because they have evolved over time to continue to appropriately reflect the international investable opportunity set of equities while addressing the changing and expanding investment interests of cross-border investors.

MSCI's objective is to construct and maintain its global equity indices in such a way that they may contribute to the international investment process by serving as:

- Relevant and accurate performance benchmarks.
- The basis for asset allocation and portfolio construction across geographic markets, size-segments, style segments, and sectors.
- Effective research tools.
- The basis for investment vehicles.

Developments in international equity markets and investment management processes have led many investors to desire very broad coverage and size-segmentation of the international equity markets. To address these desires and continue to meet our index construction and maintenance objective, after a thorough consultation with members of the international investment community, MSCI enhanced its Standard Index methodology, by moving from a sampled multi-cap approach to an approach targeting exhaustive coverage with non-overlapping size and style segments. The MSCI Standard and MSCI Small Cap Indices, along with the other MSCI equity indices based on them, transitioned to the Global Investable Market Indices methodology described in this methodology book. The transition was completed at the end of May 2008.

The Enhanced MSCI Standard Indices are composed of the MSCI Large Cap and Mid Cap Indices. The MSCI Global Small Cap Index transitioned to the MSCI Small Cap Index resulting from the Global Investable Market Indices methodology, and contains no overlap with constituents of the transitioned MSCI Standard Indices. In addition, under the MSCI Global Investable Market Indices methodology, there are new Small Cap Indices covering Emerging Markets countries. There are also new MSCI Value and Growth Indices constructed from the Small Cap Indices for both Emerging and Developed Markets. Together, the relevant MSCI Large Cap, Mid Cap and Small Cap Indices make up the MSCI Investable Market Index for each country, composite, sector, and style index that MSCI offers.

Based on transparent and objective rules, the Global Investable Market Indices are intended to provide:

- Exhaustive coverage of the investable opportunity set with non-overlapping size and style segmentation.
- A strong emphasis on investability and replicability of the indices through the use of size and liquidity screens.
- Size segmentation designed to achieve an effective balance between the objectives of global size integrity and country diversification.
- An innovative maintenance methodology that provides a superior balance between index stability and reflecting changes in the opportunity set in a timely way.

 A complete and consistent index family, with Standard, Large Cap, Mid Cap, Small Cap, and Investable Market Indices.

In addition to the innovations listed above, the Global Investable Market Indices methodology retains many of the features of the original methodology, such as:

- The use of a building block approach to permit the creation and calculation of meaningful composites.
- The creation of sector and industry indices using the Global Industry Classification Standard (GICS®).
- The creation of Value and Growth Indices using the current MSCI Global Value and Growth Methodology.
- Minimum free float requirements for eligibility and free float-adjusted capitalization weighting to appropriately reflect the size of each investment opportunity and facilitate the replicability of the Indices.
- Timely and consistent treatment of corporate events and synchronized rebalancings, globally.

In November 2010 MSCI also introduced a Micro Cap Size-Segment for developed markets as well as the MSCI World All Cap Index consisting of the Large, Mid, Small and Micro Cap Size-Segments in order to further broaden the coverage of the international equity markets.

Section 2: Constructing the MSCI Global Investable Market Indices

Constructing the MSCI Global Investable Market Indices involves the following steps:

- Defining the Equity Universe.
- Determining the Market Investable Equity Universe for each market.
- Determining market capitalization size-segments for each market.
- Applying Index Continuity Rules for the Standard Index.
- Creating style segments within each size-segment within each market.
- Classifying securities under the Global Industry Classification Standard (GICS®).

Each of these steps is described in detail below.

2.1 Defining the Equity Universe

The Equity Universe is defined by:

- Identifying eligible equity securities, and
- Classifying these eligible equity securities into the appropriate country.

2.1.1 Identifying Eligible Equity Securities

All listed equity securities, or listed securities that exhibit characteristics of equity securities, except mutual funds (other than Business Development Companies in the U.S.), ETFs, equity derivatives, limited partnerships, and most investment trusts are eligible for inclusion in the Equity Universe. Real Estate Investment Trusts (REITs) in some countries and certain income trusts in Canada are also eligible for inclusion.

Preferred shares that exhibit characteristics of equity securities are generally eligible. As the definition of the preferred shares may vary from country to country or even from one company to another, MSCI analyses this type of security on a case by case basis. The key criterion for a preferred share to be eligible is that it should not have features that make it resemble – and behave like – a fixed income security, such as the entitlement to a fixed dividend and/or, in case of liquidation, an entitlement to a company's net assets which is limited to the par value of the preferred share. On the other hand, preferred shares whose only difference compared to common shares is a limited voting power are typically eligible for inclusion in the Equity Universe.

2.1.2 Country Classification of Eligible Securities

Each company and its securities (i.e., share classes) is classified in one and only one country, which allows for a distinctive sorting of each company by its respective country.

The DM Equity Universe consists of all securities in the Equity Universe classified into a Developed Market.

Please refer to <u>Appendix I: Equity Markets and Universe</u> and <u>Appendix III: Country Classification of</u> Securities for further details.

2.2 Determining the Market Investable Equity Universes

A Market Investable Equity Universe for a market is derived by applying investability screens to individual companies and securities in the Equity Universe that are classified in that market. A market is equivalent to a single country, except in DM Europe, where all DM countries in Europe are aggregated into a single market for index construction purposes. Subsequently, individual DM Europe country indices within the MSCI Europe Index are derived from the constituents of the MSCI Europe Index under the Global Investable Market Indices methodology.

The Global Investable Equity Universe is the aggregation of all Market Investable Equity Universes. The DM Investable Equity Universe is the aggregation of all the Market Investable Equity Universes for Developed Markets.

Some of the investability requirements referred to above are applied at the individual security level and some at the overall company level, represented by the aggregation of individual securities of the company. As such, the inclusion or exclusion of one security does not imply the automatic inclusion or exclusion of other securities of the same company.

The investability screens used to determine the Investable Equity Universe in each market are:

- Equity Universe Minimum Size Requirement.
- Equity Universe Minimum Free Float-Adjusted Market Capitalization Requirement.
- DM and EM Minimum Liquidity Requirement.
- Global Minimum Foreign Inclusion Factor Requirement.
- Minimum Length of Trading Requirement.

2.2.1 Equity Universe Minimum Size Requirement

This investability screen is applied at the company level.

In order to be included in a Market Investable Equity Universe, a company must have the required minimum full market capitalization. This minimum full market capitalization is referred to as the Equity Universe Minimum Size Requirement. The Equity Universe Minimum Size Requirement applies to companies in all markets, Developed and Emerging, and is derived as follows:

- First, the <u>companies</u> in the DM Equity Universe are sorted in descending order of full market capitalization and the cumulative coverage of the free float-adjusted market capitalization of the DM Equity Universe is calculated at each company. Each company's free float-adjusted market capitalization is represented by the aggregation of the free float-adjusted market capitalization of the securities of that company in the Equity Universe.
- Second, when the cumulative free float-adjusted market capitalization coverage of 99% of the

sorted Equity Universe is achieved, the full market capitalization of the company at that point defines the Equity Universe Minimum Size Requirement.

 The rank of this company by descending order of full market capitalization within the DM Equity Universe is noted, and will be used in determining the Equity Universe Minimum Size Requirement at the next rebalance.

Example:

Using the steps mentioned above, in this example the full market capitalization of the 8008th company of USD 150 million will be chosen as the Equity Universe Minimum Size Requirement.

quity 01			Cumulative Free		
			Free Float-	Float-Adjusted	
		Full Market	Adjusted Market	Market	
		Capitalization	Capitalization	Capitalization	Rank of
Company	Country	(USD millions)	(USD millions)	Coverage	Company
Α	а	400,000	400,000	1.29%	1
В	а	360,000	360,000	2.45%	2
С	а	275,000	250,000	3.26%	3
AD	а	250,000	250,000	4.06%	4
AE	b	240,000	190,000	4.68%	5
AF	С	235,000	95,000	4.98%	6
GG	а	230,000	230,000	5.73%	7
AH	а	225,000	225,000	6.45%	8
AL	d	210,000	210,000	7.13%	9
www	f	1,000	250	98.99%	8,007
XYZ	g	150	130	99.00%	8,008
YYY	f	125	125	99.01%	8,009
ZZZZ	f	100	100	99.01%	8,010
Total			31,000,000	100.00%	

As of April 22, 2010, the Equity Universe Minimum Size Requirement is USD 112 million. Companies with full market capitalizations below this level are not included in any Market Investable Equity Universe. The Equity Universe Minimum Size Requirement is reviewed and, if necessary revised, at Semi-Annual Index Reviews.

2.2.2 Equity Universe Minimum Float-Adjusted Market Capitalization Requirement

This investability screen is applied at the individual security level. To be eligible for inclusion in a Market Investable Equity Universe, a security must have a free float-adjusted market capitalization equal to or higher than 50% of the Equity Universe Minimum Size Requirement.

2.2.3 DM and EM Minimum Liquidity Requirement

This investability screen is applied at the individual security level. To be eligible for inclusion in a Market Investable Equity Universe, a security must have adequate liquidity measured by:

• Twelve month and 3-month Annual Traded Value Ratio (ATVR);

Three month Frequency of Trading.

The ATVR screens out extreme daily trading volumes, taking into account the free float-adjusted market capitalization size of securities. The aim of the 12-month and 3-month ATVR together with 3-month Frequency of Trading is to select securities with a sound long and short-term liquidity.

A minimum liquidity level of 20% of 3-month ATVR and 90% of 3-month Frequency of Trading over the last 4 consecutive quarters, as well as 20% of 12-month ATVR are required for the inclusion of a security in a Market Investable Equity Universe of a Developed Market. This rule is referred to as the DM Minimum Liquidity Requirement.

A minimum liquidity level of 15% of 3-month ATVR and 80% of 3-month Frequency of Trading over the last 4 consecutive quarters, as well as 15% of 12-month ATVR are required for the inclusion of a security in a Market Investable Equity Universe of an Emerging Market. This rule is referred to as the EM Minimum Liquidity Requirement.

In instances when a security does not meet the above criteria, the security will be represented by a relevant liquid eligible Depositary Receipt if it is trading in the same geographical region.¹ Depositary Receipts are deemed liquid if they meet all the above mentioned criteria for 12-month ATVR, 3-month ATVR and 3-month Frequency of Trading.

Concerning the level of a stock price, there may be liquidity issues for securities trading at a very high stock price. Hence, a limit of USD 10,000 has been set and securities with stock prices above USD 10,000 fail the liquidity screening. This rule applies only for non-constituents of the MSCI Global Investable Market Indices. Consequently, current constituents of the MSCI Global Investable Market Indices would remain in the index if the stock price passes the USD 10,000 threshold.

The ATVR of each security is calculated in a 3-step process:

- First, monthly median traded values are computed using the median daily traded value, multiplied by the number of days in the month that the security traded. The daily traded value of a security is equal to the number of shares traded during the day, multiplied by the closing price of that security. The median daily traded value is the median of the daily traded values in a given month.
- Second, the monthly median traded value of a security is divided by its free float-adjusted security market capitalization at the end of the month, giving the monthly median traded value ratio.
- Finally, the 12-month ATVR is obtained by taking the average of the

¹ Exceptions: In Russia liquid ADRs may be eligible for inclusion in the Market Investable Equity Universe despite trading in a different time-zone. In Peru, liquid U.S. listings other than ADRs may be eligible for inclusion in the Market Investable Equity Universe. MSCI classifies markets into three main geographical regions: EMEA, Asia Pacific and Americas.

monthly median traded value ratios of the previous 12 months – or the number of months for which this data is available (previous 6 months, 3 months or 1 month) – and annualizing it by multiplying it by 12. The 3-month ATVR is obtained by taking the average of the monthly median traded value ratios of the previous 3 months – or 1 month if no 3 month of data is available– and annualizing it by multiplying it by 12.²

The 3-month Frequency of Trading is determined by dividing the number of days a security traded during a 3-month period by the number of trading days within this period.³

2.2.4 Global Minimum Foreign Inclusion Factor Requirement

This investability screen is applied at the individual security level.

To be eligible for inclusion in a Market Investable Equity Universe, a security's Foreign Inclusion Factor (FIF) must reach a certain threshold. The FIF of a security is defined as the proportion of shares outstanding that is available for purchase in the public equity markets by international investors. This proportion accounts for the available free float of and/or the foreign ownership limits applicable to a specific security (or company).

In general, a security must have a FIF equal to or larger than 0.15 to be eligible for inclusion in a Market Investable Equity Universe. This rule is referred to as the Global Minimum Foreign Inclusion Factor Requirement.

Exceptions to this general rule are made only in the limited cases where the exclusion of securities of a very large company would compromise the Standard Index's ability to fully and fairly represent the characteristics of the underlying market. Please refer to <u>Sub-section 2.3.5</u>: <u>Applying Final Size-Segment Investability Requirements and Index continuity Rules</u> for more details.

2.2.5 Minimum Length of Trading Requirement

This investability screen is applied at the individual security level.

For an IPO to be eligible for inclusion in a Market Investable Equity Universe, the new issue must have started trading at least four months before the implementation of the initial construction of the index or at least three months before the implementation of a Semi-Annual Index Review.

² ATVR values used in the regular Index Reviews as well as the relevant thresholds are not rounded.

³ At the time of the regular index reviews the ATVR and Frequency of Trading of securities that have been suspended during the relevant period are adjusted to exclude the suspension days [in those cases where the ATVR and/or Frequency of Trading are the decisive elements that trigger the non-addition or deletion of a security].

This rule is referred to as the Minimum Length of Trading Requirement. This requirement is applicable to small new issues in all markets.

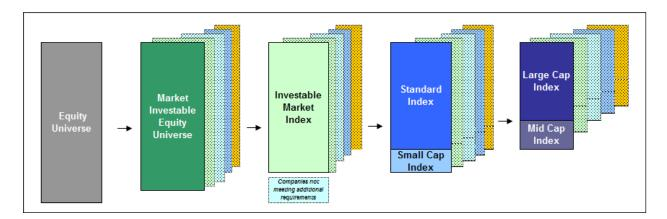
Large IPOs are not subject to the Minimum Length of Trading Requirement and may be included in a Market Investable Equity Universe and the Standard Index outside of a Quarterly or Semi-Annual Index Review. Please refer to <u>Sub-section</u> 3.3.4.1: <u>IPOs and Other Early Inclusions</u> for details.

2.3 Defining Market Capitalization Size-Segments for Each Market

Once a Market Investable Equity Universe is defined, it is segmented into the following size-based indices:

- Investable Market Index (Large + Mid + Small).
- Standard Index (Large + Mid)
- Large Cap Index
- Mid Cap Index
- Small Cap Index

The structure of the MSCI Global Investable Market Index family in each market is depicted below.



The Investable Market Index, the Standard Index and the Large Cap Index are created first, while the Mid Cap Index is derived as the difference between the Standard Index and the Large Cap Index and the Small Cap Index is derived as the difference between the Investable Market Index and the Standard Index.

In order to create size-segments that can be meaningfully aggregated into composites, the individual Market Size-Segments need to balance the following two objectives:

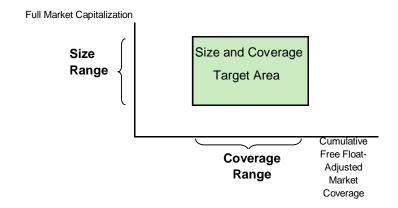
Achieving Global Size Integrity by ensuring that, within a given size-segment of a composite index, only
companies of comparable and relevant sizes are included across all markets. This can be measured by
looking at a size-segment cutoff relative to a free float-adjusted market capitalization coverage target
based on the Global Investable Equity Universe.

• Achieving Consistent Market Coverage by ensuring that each market's size-segment is represented in its proportional weight in the composite universe. This can be measured by looking at a size-segment cutoff relative to a consistent and comparable target size-segment coverage within each market.

It is not possible to achieve both of these objectives consistently and simultaneously across all markets. Therefore, to balance these objectives, the methodology sets a minimum size cutoff for each size-segment in each market using:

- A size range for all markets derived from a free float-adjusted target market capitalization of the Global Investable Equity Universe, together with
- A target free float-adjusted coverage range set within each individual Market Investable Equity Universe.

The intersection of these ranges specifies a Size and Coverage Target Area as depicted below. This is done for each of the three size-segment indices, namely the Investable Market Index, the Standard Index, and the Large Cap Indices.



Creating the Size-Segment Indices in each market involves the following steps:

- Defining the Market Coverage Target Range for each size-segment.
- Determining the Global Minimum Size Range for each size-segment.
- Determining the Market Size-Segment Cutoffs and associated Segment Number of Companies
- Assigning companies to the size-segments.
- Applying final size-segment investability requirements.

2.3.1 Defining the Market Coverage Target Range for Each Size-Segment

To define the Size-Segment Indices for a market, the following free float-adjusted market capitalization Market Coverage Target Ranges are applied to the Market Investable Equity Universe:

• Large Cap Index: $70\% \pm 5\%$.



• Standard Index: $85\% \pm 5\%$.

• Investable Market Index: 99%+1% or -0.5%.

The Mid Cap Index market coverage in each market is derived as the difference between the market coverage of the Standard Index and the Large Cap Index in that market.

The Small Cap Index market coverage in each market is derived as the difference between the free float-adjusted market coverage of the Investable Market Index and the Standard Index in that market.

2.3.2 Determining the Global Minimum Size Range for Each Size-Segment

The Global Minimum Size Range for each size-segment is determined by defining a Global Minimum Size Reference for Large Cap, Standard, and Investable Market Indices, and specifying a range of 0.5 times to 1.15 times those References.

2.3.2.1 Defining the Global Minimum Size Reference

The Global Minimum Size Reference for the Large Cap, Standard, and Investable Market size-segments are derived in a similar manner to the derivation of the Equity Universe Minimum Size as follows:

- First, the companies in the DM Investable Equity Universe are sorted in descending order of full market capitalization and the cumulative free float-adjusted market capitalization coverage of the DM Investable Equity Universe is calculated at each company.
- Then, the respective full market capitalizations of the companies that provide the following cumulative free float-adjusted market capitalization coverage of the DM Investable Equity Universe are chosen:

O DM Large Cap Index: 70% coverage.
 O DM Standard Index: 85% coverage.
 O DM Investable Market Index: 99% coverage.

 For Emerging Markets, the Global Minimum Size Reference is set at one-half the corresponding level of full market capitalization used for the Developed Markets for each size-segment.

The Global Minimum Size References for the Large Cap, Standard, and Investable Market segments, based on April 2010 data, are set forth below.

The full market capitalization of the company that provides an 85% cumulative free float-adjusted coverage of the DM Investable Equity Universe is USD 3.50 billion. This level, therefore, defines the Global Minimum Size Reference for DM Standard Indices. Applying the range of

0.5 times to 1.15 times to this Global Minimum Size Reference gives the Global Minimum Size Range of USD 1.75 billion to USD 4.03 billion for the DM Standard Indices. The EM range for the Standard Indices, therefore, is USD 0.88 billion to USD 2.02 billion.

Global Minimum Size Reference				
Percent of Free Float Adjusted Market Coverage	Developed Markets Investable Equity Universe	Developed Markets Global Minimum Size Reference	Emerging Markets Global Minimum Size Reference (50% of DM)	
	Universe			
	Large Cap			
70%	Mid Cap	10,225	5,113	
85%	Small Cap	3,503	1,752	
99%	Сар	312	156	
Note: All market caps are in USD millions. Data as of the close of October 21, 2010.				

2.3.3 Determining the Segment Number of Companies and Associated Market Size-Segment Cutoffs

The Market Size-Segment Cutoffs are derived by identifying a size cutoff which falls within, or as close as possible to, the Size and Coverage Target Area for that size-segment. For each size-segment, for each market, this is achieved as follows:

- The companies in the Market Investable Equity Universe are sorted in descending order of full market capitalization.
- The cumulative free float-adjusted capitalization coverage of the Market Investable Equity Universe is calculated at each company.
- MSCI notes the respective full market capitalization of the companies that provide the following free float-adjusted market capitalization coverage for the relevant size-segments:
 - Large Cap Index: 70%Standard Index: 85%.



- o Investable Market Index: 99%.*
- If the full market capitalization of the relevant company lies within the Global Minimum Size Range for the size-segment, then:
 - o The full market capitalization of the relevant company defines the Market Size-Segment Cutoff for that size-segment at that point in time.
 - O The number of companies with full market capitalization greater than or equal to the relevant company provides the Segment Number of Companies, which will be used to maintain the indices over time.
- If it is not, then:
 - O The number of companies is decreased until the full market capitalization of the smallest company in the size-segment is equal or higher than the lower bound of the Global Minimum Size Range for that size-segment. Or,
 - O The number of companies is increased to include all companies with a full market capitalization higher than the upper bound of the Global Minimum Size Range for that size-segment.
 - The full market capitalization of the last company defines the Market Size-Segment Cutoff for that segment and the Segment Number of Companies is set to this company's rank.

This process is designed to give priority to global size integrity over market coverage in situations where both objectives cannot be achieved simultaneously.

* For the Investable Market Index, at initial construction, the above process is not followed in order to provide as broad a coverage as possible without sacrificing size integrity. At initial construction the Market Size-Segment Cutoffs and associated Segment Number of Companies of the Investable Market segment are derived by including all companies equal to or larger than the Global Minimum Size Reference for the Investable Market Indices. As of April 12, 2007, the Global Minimum Size Reference was USD 370 million.

Since Size-Segment Indices are based on company full market capitalization, all securities of a company are always classified in the same size-segment. As a result, there may be more securities than companies in a given size-segment.

The Market Size-Segment Cutoffs and Segment Number of Companies are maintained daily, and updated at Semi-Annual and Quarterly Index Reviews, additionally taking into account index stability and continuity rules.

2.3.4 Assigning Companies to the Size-Segments

At initial construction, all companies with full market capitalization greater than or equal to that of the full market capitalization of the company that defines the Market Size-Segment Cutoff are assigned to that size-segment.

At Semi-Annual and Quarterly Index Reviews, the company assignment rules additionally take into account, new additions, and index continuity and stability rules.

Between Semi-Annual and Quarterly Index Reviews, the assignment of companies resulting from corporate events (e.g., mergers, IPOs, spin-offs) to the appropriate size-segments are based on Market Size-Segment Cutoffs that are updated daily. This process is described in <u>Sub-section 3.3:</u> Ongoing Event-Related Changes.

2.3.5 Applying Final Size-Segment Investability Requirements and Index Continuity Rules

To enhance the replicability of Size-Segment Indices, additional size-segment investability requirements are set for the Investable Market and the Standard Indices.

2.3.5.1 Minimum Free Float Market Capitalization Requirement

If the Market Size-Segment Cutoff is within the Global Minimum Size Range for the Investable Market Index, a security can be included in the Investable Market Index only if its free float-adjusted market capitalization is at least 50% of the Market Size-Segment Cutoff for the Investable Market Index. In the case of the Market Size-Segment Cutoff being above the Global Minimum Size Range upper boundary for the Investable Market Index, the security's free float-adjusted market capitalization must be at least 50% of the upper boundary of the Global Minimum Size Range for the Investable Market Index. In the case of the Market Size-Segment Cutoff being below the Global Minimum Size Range lower boundary for the Investable Market Index, the security's free float-adjusted market capitalization must be at least 50% of the lower boundary of the Global Minimum Size Range for the Investable Market Index.

If the Market Size-Segment Cutoff is within the Global Minimum Size Range for the Standard Index, a security can be included in the Standard Index only if its free float-adjusted market capitalization is at least 50% of the Market Size-Segment Cutoff for the Standard Index. In the case of the Market Size-Segment Cutoff being above the Global Minimum Size Range upper boundary for the Standard Index, the security's free float-adjusted market capitalization must be at least 50% of the upper boundary of the Global Minimum Size Range for the Standard Index. In the case of the Market Size-Segment Cutoff being below the Global Minimum Size Range lower boundary for the Standard Index, the security's free float-adjusted market capitalization must be at least 50% of the lower boundary of the Global Minimum Size Range for the Standard Index. Any company excluded from the Standard Index based on this rule is also excluded from the Investable Market Index.

For a security with a Foreign Inclusion Factor (FIF) lower than 0.15 to be included in the Standard Market Index, its free float-adjusted market capitalization must be at least 1.8 times the minimum free float-adjusted market capitalization required for the Standard Index. Please refer to the Sections 3.1.6.2 and 3.2.1.4 for details on assessing conformity with the Final Size-Segment Investability Requirements for existing constituents.

2.3.5.2 Minimum Liquidity Requirement for the Standard Indices

The liquidity of constituents is especially important for the Standard Indices, as these indices are widely used for performance benchmarking and as the basis for creating investment vehicles. Therefore, a Market-Relative 12 month ATVR screen is also applied for determining eligibility of securities for the Standard Indices. The 12-month ATVR levels for the Market-Relative Liquidity Requirement are updated at each SAIR and published in this methodology book. In the calculation of the 12-month ATVR used in the above screening, the trading volumes in depositary receipts associated with that security, such as ADRs or GDRs, are also considered.⁴

In addition, as described in Section 2.2.3, in order to be eligible for inclusion in the Market Investable Equity Universe of a Developed Market, among other criteria, a security must have a 3-month Frequency of Trading of at least 90% over the last four consecutive quarters. To be eligible for inclusion in the Market Investable Equity Universe of an Emerging Market, among other criteria, a security must have a 3-month Frequency of Trading of at least 80% over the last four consecutive quarters. However, as the liquidity requirements are more stringent for the Standard Indices, all securities from Developed and Emerging Markets with the 3-month Frequency of Trading of below 90% over the last four consecutive quarters are excluded from the Standard Indices.

Companies that do not meet this investability screen and are therefore not included in the Standard Indices are also not eligible for the Small Cap Index in that market as they exceed the full market capitalization size threshold for the Small Cap Index. As a result, these companies are not included in any of the indices within the MSCI Global Investable Market Index family.

Please see <u>Appendix IX: Minimum Market-Relative Liquidity Requirements for the Standard Index</u> for more details.

There are no additional size-segment investability requirements affecting securities in the Large Cap, Mid Cap, or the Small Cap Indices in addition to the Market-Relative Liquidity Requirement.

2.3.5.3 Minimum Foreign Room Requirement for the Standard Indices

For a security that is subject to a Foreign Ownership Limit (FOL) to be included in the Standard Index at its entire free float adjusted market capitalization, the proportion of shares still available to foreign investors relative to the maximum allowed (referred to as "foreign room") must be at least 25%. Any security excluded from the Standard Index based on this rule is also excluded from the Investable Market Index

⁴ In addition the trading volumes of Canadian securities on the TSE are aggregated with the trading volumes of such securities on the eligible U.S. exchanges.

2.4 Index Continuity Rules for the Standard Indices

Although index continuity rules described in this sub-section are primarily designed for maintaining the country Standard Indices, they are also applied at initial construction, and impact some markets, such as New Zealand.

Index continuity is a desirable feature of an index as it avoids the temporary inclusion or exclusion of market indices in composite indices at different times. In order to achieve index continuity, as well as provide some basic level of diversification within a market index, notwithstanding the effect of other index construction rules contained herein, a minimum number of five constituents will be maintained for a DM Standard Index and a minimum number of three constituents will be maintained for an EM Standard Index. The application of this requirement involves the following steps.

- If after the application of the index construction methodology, a Standard Index contains fewer than five securities in a Developed Market or three securities in an Emerging Market, then the largest securities by free float-adjusted market capitalization are added to the Standard Index in order to reach five constituents in that Developed Market or three in that Emerging Market.
- At subsequent Index Reviews, if the free float-adjusted market capitalization of a non-index constituent is at least 1.50 times the free float-adjusted market capitalization of the smallest existing constituent after rebalancing, the larger free float-adjusted market capitalization security replaces the smaller one.

When the Index Continuity Rule is in effect, the Market Size-Segment Cutoff is set at 0.5 times the Global Minimum Size Reference for the Standard Index rather than the full market capitalization of the smallest company in that market's Standard Index.

2.5 Creating Style Indices within Each Size-Segment

All securities in the investable equity universe are classified into Value or Growth segments using the MSCI Global Value and Growth methodology. This methodology is available at http://www.msci.com/methodology/meth-docs/MSCI-May07 GIMIVGMethod.pdf

- The MSCI Global Value and Growth methodology is applied to the Standard and Small Cap Indices on a market-by-market basis.
- IN DM Europe, the Value and Growth Indices will be created from the MSCI Europe Standard and Small Cap Indices, rather than the country indices. Value and Growth country indices will be derived from these constituents.
- The Large Cap and Mid Cap Value and Growth Indices are derived using the Value and Growth Inclusion Factors from the Standard Value and Growth Indices.
- The Investable Market Index Value and Growth Indices are created by aggregating the Value and Growth segments of the Standard and Small Cap Indices.
- The Standard Value and Growth Indices use the full set of variables as per the MSCI Global Value and Growth methodology.
- However, for Small Cap Indices, the Long Term Forward EPS Growth rate variable is not used as a variable to define the growth investment style characteristic, due to lack of consistent coverage by

street analysts.

2.6 Classifying Securities under the Global Industry Classification Standard

All securities in the Global Investable Equity Universe are assigned to the industry that best describes their business activities. To this end, MSCI has designed, in conjunction with Standard & Poor's, the Global Industry Classification Standard (GICS). The GICS currently consists of 10 sectors, 24 industry groups, 68 industries, and 154 sub-industries. Under the GICS, each company is assigned uniquely to one sub-industry according to its principal business activity. Therefore, a company can only belong to one industry grouping at each of the four levels of the GICS.

Classifying securities into their respective sub-industries can be complex, especially in an evolving and dynamic environment. The GICS guidelines used to determine the appropriate industry classification are as follows:

- A security is classified in a sub-industry according to the business activities that generate approximately 60% or more of the company's revenues.
- A company engaged in two or more substantially different business activities, none of which contributes 60% or more of revenues, is classified in the sub-industry that provides the majority of both the company's revenues and earnings.
- Where the above guidelines cannot be applied, or are considered inappropriate, further analysis is conducted, and other factors are analyzed to determine an appropriate classification.

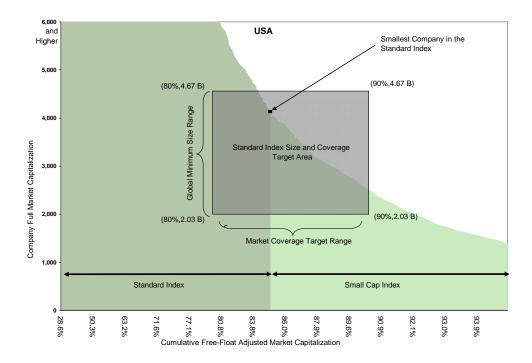
For further details on the GICS see Appendix V: Global Industry Classification Standard (GICS).

2.7 Creating Size-Segment Indices: Examples

2.7.1 Determining Market Size-Segment Cutoffs and Assigning Companies to the Size-Segments

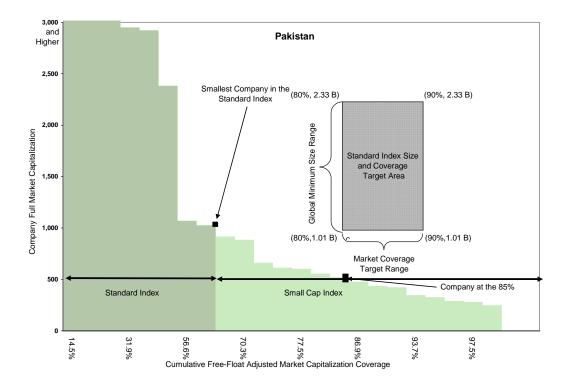
Example:

For the USA Standard segment, companies are counted in descending order of full market capitalization starting with the largest company. Companies continue to be counted until the cumulative free float-adjusted market capitalization of the companies reaches 85% of the free float-adjusted market capitalization of the US Market Investable Equity Universe. In this example, the full market capitalization of the last company counted is within the Global Minimum Size Range. The rank of this company in the US Market Investable Equity Universe (645) defines the Segment Number of Companies for the size-segment and its full market capitalization (USD 4.1 billion) defines the Market Size-Segment Cutoff between Standard and Small Cap segments in the US.



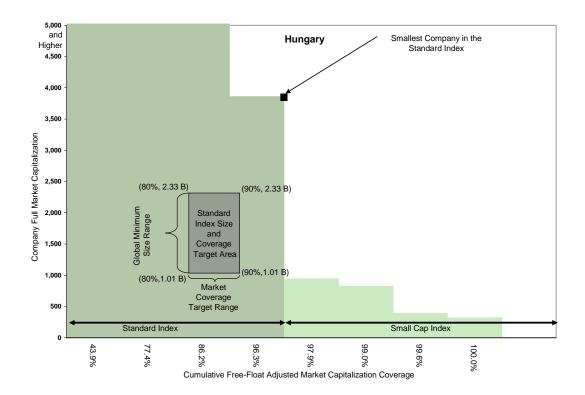
Example:

For the Pakistan Standard segment, companies are counted in descending order of full market capitalization starting with the largest company. Companies continue to be counted until the cumulative free float-adjusted market capitalization of the companies reaches 85% of the free floatadjusted market capitalization of the Pakistan Market Investable Equity Universe. In this example, the full market capitalization of the last company counted is below the lower bound of the Global Minimum Size Range. Therefore, companies are subtracted until the smallest company has a full market capitalization at or above the lower bound of the Global Minimum Size Range for the Standard segment. In this case, the cumulative free float-adjusted market capitalization coverage is below 80%, the lower bound of the Market Coverage Target Range. The rank of the smallest company defines the Segment Number of Companies (8) and its full market capitalization of USD 1.0 billion defines the Market Size-Segment Cutoff between the Standard and the Small Cap segment in Pakistan.



Example:

For the Hungary Standard segment, companies are counted in descending order of full market capitalization starting with the largest company. Companies continue to be counted until the cumulative free float-adjusted market capitalization of the companies reaches 85% of the free floatadjusted market capitalization of the Hungary Market Investable Equity Universe. In this example, the full market capitalization of the last company counted is significantly above the upper bound of the Global Minimum Size Range. All companies in Hungary, above the upper bound are added resulting in the cumulative free float-adjusted market capitalization coverage above 90%, the upper bound of the Market Coverage Target Range. The rank of the last company counted (4) defines the Segment Number of Companies and its full market capitalization (USD 3.8 billion) defines the Size-Segment Cutoff between the Hungary Standard and Small Cap Indices. The next largest company has a full market capitalization of USD 941 million, below the lower bound of the Global Minimum Size Range.



Section 3: Maintaining the MSCI Global Investable Market Indices

The MSCI Global Investable Market Indices are maintained with the objective of reflecting the evolution of the underlying equity markets and segments on a timely basis, while seeking to achieve:

- Index continuity,
- Continuous investability of constituents and replicability of the indices, and
- Index stability and low index turnover.

In particular, index maintenance involves:

- Semi-Annual Index Reviews (SAIRs) in May and November of the Size-Segment and Global Value and Growth Indices which include:
 - o Updating the indices on the basis of a fully refreshed Equity Universe.
 - O Taking buffer rules into consideration for migration of securities across size and style segments.
 - o Updating Foreign Inclusion Factors (FIFs) and Number of Shares (NOS).
- Quarterly Index Reviews (QIRs) in February and August of the Size-Segment Indices aimed at:
 - o Including significant new eligible securities (such as IPOs which were not eligible for earlier inclusion) in the index.
 - Allowing for significant moves of companies within the Size-Segment Indices, using wider buffers than in the SAIR.
 - o Reflecting the impact of significant market events on FIFs and updating NOS.
- Ongoing event-related changes. Changes of this type are generally implemented in the indices as they
 occur. Significantly large IPOs are included in the indices after the close of the company's tenth day of
 trading.

3.1 Semi-Annual Index Reviews in May and November

The objective of the SAIRs is to systematically reassess the various dimensions of the Equity Universe for all markets on a fixed semi-annual timetable. A SAIR involves a comprehensive review of the Size-Segment and Global Value and Growth Indices.

During each SAIR, the Equity Universe is updated and the Global Minimum Size Range is recalculated for each size-segment. Then, the following index maintenance activities are undertaken for each market:

- Updating the Market Investable Equity Universe.
- Recalculating the Global Minimum Size References and Global Minimum Size Ranges
- Reassessing the Segment Number of Companies and the Market Size-Segment Cutoffs.
- Assigning companies to the size-segments taking into account buffer zones.
- Assessing conformity with Final Size-Segment Investability Requirements.

3.1.1 Updating the Equity Universe

During each SAIR, the Equity Universe is updated by identifying new equity securities that were not part of the Equity Universe at the previous Quarterly Index Review and classifying them into countries.

Details on the determination of the Equity Universe are in <u>Sub-section 2.1:</u> <u>Defining the Equity Universe</u>.

3.1.2 Updating the Market Investable Equity Universes

During each SAIR, each new company/security in the updated Equity Universe is evaluated for investability using the same investability screens described in <u>Sub-section 2.2:.Determining the Market Investable Equity Universes</u>. Existing constituents, on the other hand, are evaluated using buffers around these investability requirements as explained below.

3.1.2.1 Updating the Equity Universe Minimum Size Requirement

The Equity Universe Minimum Size Requirement is updated at each SAIR in the following manner:

The cumulative free float-adjusted market capitalization coverage at the company rank that was used to define the Equity Universe Minimum Size Requirement at the previous rebalance is calculated.

If the coverage of the updated DM Equity Universe at that rank falls:

- between 99% and 99.25%, the Equity Universe Minimum Size Requirement is set to the current full market capitalization of the company at that rank.
- below 99%, the Equity Universe Minimum Size Requirement is reset to the full market capitalization of the company at 99% coverage and the rank of that company is noted for the next rebalance.
- above 99.25%, Equity Universe Minimum Size Requirement and rank are reset based on the full market capitalization of the company at 99.25% coverage.

The same Equity Universe Minimum Size Requirement is used for both Developed and Emerging Markets.

Example: Suppose that at the previous SAIR the Equity Universe Minimum Size Requirement was set at USD 145 million and reflected the full market capitalization of the company ranked as the 8008th largest company by full market capitalization in the DM Equity Universe. Say that in the current SAIR, the full market capitalization of the company at the 8008th rank is USD 151 million and the cumulative free float-adjusted market capitalization representation at that company's rank is 98.9%. In addition, suppose the top

8201 companies cover 99.0% of the free float-adjusted market capitalization and the full market capitalization of the company at the 8201st rank is USD 147 million. Then USD 147 million is set as the new Equity Universe Minimum Size Requirement. The full market capitalization of the company at the 8201st rank will be the initial reference for the next SAIR.

New companies are evaluated relative to this updated threshold, whereas all existing constituents remain in the Global Investable Equity Universe

3.1.2.2 Updating the Equity Universe Minimum Free Float-Adjusted Market Capitalization

The Equity Universe Minimum Free Float-Adjusted Market Capitalization Requirement is calculated as 50% of the updated Equity Universe Minimum Size Requirement.

New companies are evaluated relative to this updated threshold, whereas all existing constituents remain in the Global Investable Equity Universe.

3.1.2.3 Minimum Liquidity Requirement for Existing Constituents

An existing constituent of the Investable Market Indices may remain in a Market Investable Equity Universe if its 12-month ATVR falls below the Minimum Liquidity Requirement as long as it is above $2/3^{\rm rd}$ of the minimum level requirement of 20% for Developed Markets and 15% for Emerging Markets, i.e., 13.3% and 10%, respectively. In addition, in order to remain in the Investable Market Indices the existing constituent must have:

- The 3-month ATVR of at least 5%;
- The 3-month Frequency of Trading of at least 80% for Developed Markets and 70% for Emerging Markets.

If an existing constituent, represented by a local listing no longer meets the above requirements, liquid Depositary Receipts that do meet such requirements can be considered for inclusion. Depositary Receipts can only be considered if they are listed in the same geographical region as the local listing of the underlying security.

If an existing constituent in Emerging Markets fails to meet the liquidity requirements, but has a weight of more than 10% in the respective country index and its float adjusted market capitalization is above 0.5 times the Global Minimum Size Reference for Emerging Markets, then such constituent will remain in the index. However, MSCI would apply a Limited Investability Factor (LIF) of 0.5 to the weight of the security, and in the subsequent index review, MSCI:

- would delete the security from the index if the security does not meet all liquidity requirements for new constituents or
- Would maintain the security in the GIMI and remove the LIF if the security does

meet all the liquidity requirements for new constituents.

3.1.2.4 Global Minimum Foreign Inclusion Factor Requirement

New securities with a FIF lower than 0.15 are included in the Market Investable Equity Universe if their free float-adjusted market capitalization exceeds 1.8 times half of the Standard Index Interim Market Size-Segment Cutoff. Interim Market Size-Segment Cutoffs are calculated daily in order to determine eligibility for early inclusion of securities. They are based on the current Market Investable Equity Universe (please refer to section 3.3.1: Determining the Interim Market Size-Segment Cutoffs for Daily Maintenance for more details).

All existing constituents remain in the Global Investable Equity Universe.

3.1.3 Recalculating the Global Minimum Size References and Global Minimum Size Ranges

The Global Minimum Size References and corresponding ranges are reset at the SAIRs using a process similar to the one used to update the Equity Universe Minimum Size Requirement. More details may be found in <u>Appendix VIII: Updating the Global Minimum Size References and Ranges</u>.

3.1.4 Reassessing the Segment Number of Companies and the Market Size-Segment Cutoffs

The Segment Number of Companies and the corresponding Market Size-Segment Cutoffs are updated to account for changes in each Market Investable Equity Universe.

3.1.4.1 Determining Initial Segment Number of Companies

If the Interim Market Size-Segment Cutoff⁵ is equal or above the lower bound of the Global Minimum Size Range, then the Initial Segment Number of Companies is equal to the number of companies in the updated Investable Equity Universe with the full company market capitalization equal or above the Interim Market Size-Segment Cutoff. If the Interim Market Size-Segment Cutoff is below the lower bound of the Global Minimum Size Reference, then the Initial Segment Number of Companies is equal to the sum of:

 The number of companies in the updated Investable Equity Universe with the full company market capitalization equal or above the lower bound of the Global Minimum Size Range and;

⁵ The Interim Market Size-Segment Cutoff during SAIR is calculated the same way as the Interim Market Size-Segment Cutoffs, which are reported daily, however the Number of Shares and Foreign Inclusion factor post SAIR are used in the calculations and the value is not limited by the Global Minimum Size Range.

 The number of companies in the updated Equity Investable Universe that were also part of the Investable Market Indices prior to the SAIR with the full market capitalization below the Global Minimum Size Range, but above the Interim Market Size-Segment Cutoff.

This Initial Segment Number of Companies takes into account the newly eligible companies as well as deletions from the updated Equity Investable Universe.

3.1.4.2 Changes in the Segment Number of Companies

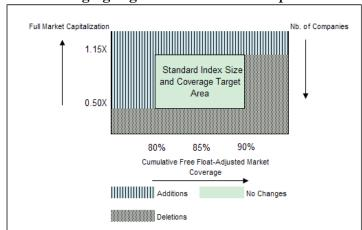
The full market capitalization of the company ranked in the updated Market Investable Equity Universe at the Initial Segment Number of Companies and the cumulative free float-adjusted market capitalization coverage at this company rank are used to verify that the Initial Segment Number of Companies falls within the Size and Coverage Target Area for the Size-Segment Index. If it does, the Segment Number of Companies post SAIR becomes equal to this Initial Segment Number of Companies, and the full market capitalization corresponding to the smallest company in the Segment Number of Companies becomes the Market Size-Segment Cutoff for that market and is used in this SAIR. The Segment Number of Companies is also equal to the Initial Segment Number of Companies in the cases when the full company market capitalization of the company corresponding to the Initial Segment Number of Companies is above the Global Minimum Size Range and there are no investable companies between this company and the upper boundary of the Global Minimum Size Range.

If the Initial Segment Number of Companies falls outside of the size and coverage target area, the Initial Segment Number of Companies is changed to bring it closer to the area. In making this change, consideration is given to index stability and index turnover, which may impact the ability of Market Size-Segment Cutoffs to fall within the Size and Coverage Target range.

Depending on the location of the Market Size-Segment Cutoff derived from the Initial Segment Number of Companies relative to the Size and Coverage Target Area, an increase in, or a reduction of, the Segment Number of Companies may be required.

- When the Market Size-Segment Cutoff is above the upper boundary of the Global Minimum Size Range and there are investable companies between the company corresponding to the Initial Segment Number of Companies and the upper boundary of the Global Minimum Size Range, or the Market Size-Segment is below the lower boundary of the Market Coverage Target Range, additions to the Size-Segment Index are needed.
- When the Market Size-Segment Cutoff is below the lower boundary of the Global Minimum Size Range, or above the Market Coverage Target Range, deletions from the Size-Segment Index are needed.





The process for adjusting the Segment Number of Companies is as follows:

- If additions to the Segment Number of Companies are required:
 - O The number of companies is increased to include all companies with a full market capitalization higher than the upper boundary of the Global Minimum Size Range.
 - o The number of companies is increased to include all companies with a full market capitalization higher than the lower boundary of the Global Minimum Size Range, if any, that are required to reach the lower boundary of the Market Coverage Target Range.
 - O The additions are made in descending order of full market capitalization. The full market capitalization of the last added company then becomes the Market Size-Segment Cutoff. If the full market capitalization of the last added company is above the upper boundary of the Global Minimum Size Range then the Market Size-Segment Cutoff is set at this upper boundary of the Global Minimum Size Range.
- If a reduction of the Segment Number of Companies is required to reach the Size and Coverage Target Area, limits are placed on the decrease in the number of companies, to further enhance index stability. These limits are implemented in the following steps:
 - o First, a reduction of no more than 5% of the Initial Segment Number of Companies is made to bring the Market Size-Segment Cutoff into compliance with the Size and Coverage Target Area.
 - O If this reduction brings the Market Size-Segment Cutoff into compliance with the Global Minimum Size Range, or removes at least half the free float-adjusted market capitalization that lies between the smallest company before the adjustment of the Initial Segment Number of Companies and the lower bound of the Global Minimum Size Range, no further adjustment is necessary.
 - o If not, then a reduction of not more than 20% of the Initial Segment Number of Companies is made to remove at most half the free float-adjusted market

MSCI Global Investable Market Indices Methodology

| February 2011

- capitalization that lies between the smallest company before adjusting the Initial Segment Number of Companies and the lower bound.
- O In market segments with a small number of companies, the deletion of the first two companies is not subject to the limits described above.
- O When a limit is placed on the decrease in the number of companies, as explained above, the full market capitalization of the smallest company in the index will remain below the lower boundary of the Global Minimum Size Range. In this case, the Market Size-Segment Cutoff is set at this lower bound of 0.5 times the Global Minimum Size Reference instead of the size of the smallest company.

3.1.5 Assigning Companies to Appropriate Size-Segments

During a SAIR, companies are assigned with the following priority to the Size-Segments until the Segment Number of Companies is achieved:

- Current constituents greater than the Market Size-Segment Cutoff.
- Newly eligible companies with a full market capitalization greater than the Market Size-Segment Cutoff.
- Companies in the lower Size-Segment Index that are above the upper buffer threshold of the lower size-segment. At the SAIR, this threshold is set at 50% above the Market Size-Segment Cutoff. (Buffer zones for size-segments are explained in more detail below).
- Companies in the lower buffer of the index in descending capitalization order, until the threshold of the buffer is reached. At the SAIR this threshold is set at 33% below the Market Size-Segment Cutoff.
- The largest companies from the upper buffer of the next lower size-segment.

Once companies have been assigned to the Standard, Large and Investable Market Segments, companies are then assigned to the Mid and Small Cap Segments. The Mid Cap Segment comprises the companies that are in the Standard Segment but not the Large Cap Segment. The Small Cap Segment comprises the companies that are in the Investable Market Segment but not in the Standard Segment.

3.1.5.1 Using Buffer Zones to Manage the Migration of Companies between Size-Segment Indices

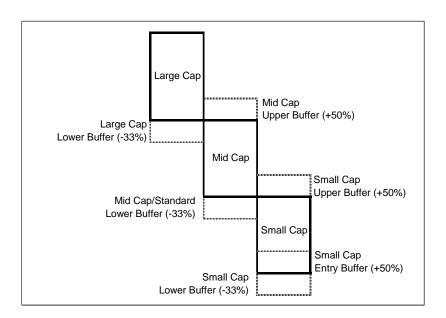
In order to better reflect the investment processes of size managers, allow for timely representation of market developments when securities move far away from size-segment thresholds, and help control index turnover, buffer zones are used to control the migration of companies between Size-Segment Indices.

An existing constituent is generally allowed to remain in its current size-segment even if its full market capitalization falls below (above) the Market Size-Segment Cutoff that defines the lower (upper) boundary of its segment, as long as its company full market capitalization falls within a buffer zone below (above) the Market Size-Segment Cutoff. The buffer zones at SAIRs are defined with boundaries at -33% and +50% of the Market

Size-Segment Cutoff between two size-segments. At Quarterly Index Reviews, the buffer zones are set at -50% and +80%.

In addition, a Small Cap Entry Buffer Zone is used for the entry in the Small Cap Indices of non current constituents. It is defined with a boundary at +50% the Market Size-Segment Cutoff for the Investable Market Index. The inclusion in the Small Cap Indices of all newly eligible companies above the Investable Market Size-Segment Cutoff could lead to a excessively large number of additions of small companies. Consequently, current constituents within the Small Cap Entry Buffer Zone which are assigned to the Small Cap Segment are included in the Small Cap Indices only to the extent that they replace current constituents which have fallen below the Small Cap Lower Buffer. The remaining companies are not included in the Investable Market Indices, but are still taken into account to determine the Segment Number of Companies.

SAIR Buffers



3.1.6 Assessing Conformity with Final Size-Segment Investability Requirements

3.1.6.1 For New Constituents

Once companies are assigned to each size-segment, the securities of companies in each segment are evaluated for conformity with the additional size-segment investability requirements for each size-segment. The securities of newly eligible companies and of companies migrating from the lower segment are required to meet the additional investability requirements as described in <u>Sub-section 2.3.5</u>: <u>Applying Final Size-Segment Investability Requirements and Index Continuity Rules</u> and <u>Appendix IX</u>: <u>Minimum</u>

Market-Relative Liquidity Requirements for the Standard Index.

In addition, IPOs eligible for early inclusion according to Sub-section 3.3.4.1, and for which the effective date of inclusion is either 5 days before the effective date of the SAIR or 3 days after, will be made effective to coincide with the SAIR. For example, when the effective date of inclusion of the IPO is November 28 (3 business days before December 1), while the effective date of the SAIR is December 1, the IPO will be added effective December 1.

3.1.6.2 For Existing Constituents

Existing constituents may remain in the size-segment indices if they would otherwise fail the additional investability requirements for Free Float Market Capitalization and 12-month ATVR described in Sections 2.3.5.1 and 2.3.5.2 but still meet 2/3rd of the threshold⁶. Existing constituents of the Standard Index with FIF of less than 0.15 must meet 2/3rd of the 1.8 times of the minimum free float-adjusted market capitalization required for the Standard Index. In addition, existing Standard Index constituents may remain in the size-segment if:

- The 3-month ATVR and Frequency of Trading are at least 10% and 80% respectively for Developed Markets
- The 3-month ATVR and Frequency of Trading are at least 7.5% and 80% respectively for Emerging Markets

If an existing Standard Index constituent, represented by a local listing no longer meets the above requirements, liquid eligible Depositary Receipts that do meet such requirements may be considered for inclusion. Depositary Receipts can only be considered if they are listed in the same geographical region as the local listing of the underlying security.

Existing Standard Index constituents in the lower buffer that fail the additional investability requirements of the Standard Index are moved to the Small Cap Index. Any other Standard Index constituent that fails these requirements is not included in any of the indices within the MSCI Global Investable Market Index family.

Current constituent securities for which there is less than 25% foreign room may remain in the Standard Index. Current constituent securities for which there is no foreign room left may remain in the Standard Index, but their weight may be reduced by the application of a Limited Investability Factor (LIF).

⁶ For potential deletions of existing constituents of the MSCI Global Standard Indices other significant liquid listings will be taken into account in the calculation of the 12-month ATVR if insufficient liquidity is the only reason for deletion.

3.1.7 Semi-Annual Index Review of Changes in Foreign Inclusion Factors (FIFs)

During a SAIR, changes in FIFs can result from:

- The implementation of the Annual Full Country Float Review. Once a year a detailed review
 of the shareholder information used to estimate free float for constituent and non-constituent
 securities is carried out for each country. The review is comprehensive, covering all aspects of
 shareholder information. This annual review is then implemented at one of the SAIRs,
 according to a published schedule.
- Changes in FIFs that result from events that occurred in the course of the past quarter. These are identical to those typically implemented during Quarterly Index Reviews, as outlined in Sub-section: 3.2.3. Quarterly Index Review Changes in FIFs.

3.1.8 Semi-Annual Index Review of Changes in Number of Shares (NOS)

During a SAIR, changes in NOS may result from events that occurred or were not captured in the course of the previous quarter. These are identical to those typically implemented during Quarterly Index Reviews (QIRs), as outlined in <u>Sub-section 3.2.4</u>: <u>Quarterly Index Review of Changes in Number of Shares</u>.

3.1.9 Date of Data Used for Semi-Annual Index Review

In general, the standard data cut off dates for the May and November SAIRs are as follows:

- (i) for data used for updating the Equity Universe (incorporating all FIF and NOS changes), the end of February for the May SAIR and the end of August for the November SAIR; and
- (ii) for the prices used for calculating market capitalization generally any one of the last 10 business days of April for the May SAIR and of October for the November SAIR, respectively.

A business day is defined as a day from Monday to Friday where markets cumulatively constituting more than 80% of the MSCI All Countries World Index market capitalization are expected to be open.

In some cases, the FIF and the NOS of a security may be monitored and updated right up to the cutoff date for the prices (described in Section 3.1.9(ii) above). Such cases typically include block sales/buys that occur after the cutoff dates described in Section 3.1.9(i) above, additions to the Standard/Small Cap Index, as well as deletions from the Standard Index as part of the Index Review.

Please refer to <u>Appendix VII: Policy Regarding Market Closures During Index Reviews</u> for details on MSCI's policy regarding market closures during index reviews.

3.2 Quarterly Index Reviews in February and August

QIRs are designed to ensure that the indices continue to be an accurate reflection of the evolving equity marketplace. This is achieved by a timely reflection of significant market driven changes that were not captured in the index at the time of their actual occurrence but are significant enough to be reflected before the next SAIR. QIRs may result in additions or deletions due to migration to another Size-Segment Index, and changes in FIFs and in NOS. Only additions of significant new investable companies are considered, and only for the Standard Index. The buffer zones used to manage the migration of companies from one segment to another are wider than those used in the SAIR. The style classification is reviewed only for companies that are reassigned to a different size-segment.

3.2.1 Quarterly Index Review of Size-Segment Migrations

During each Quarterly Index Review, the following index maintenance activities are performed to identify migrations from one Size-Segment to another:

- Updating the Global Minimum Size References and Global Minimum Size Ranges.
- Reassessing the Market Size-Segment Cutoffs.
- Assigning companies to the Size-Segment Indices.
- Assessing conformity with Final Size-Segment Investability Requirements.

3.2.1.1 Updating the Global Minimum Size References and Global Minimum Size Ranges

The Global Minimum Size Range is reset at the QIR by recalculating the Global Minimum Size Reference based on the existing DM Investable Equity Universe, excluding any newly eligible companies, as described in <u>Appendix VIII: Updating the Global Minimum Size References and Ranges</u>.

3.2.1.2 Reassessing the Market Size-Segment Cutoffs

The Market Size-Segment Cutoff is determined as the full market capitalization of the company ranked in the Market Investable Equity Universe, excluding any newly eligible companies, at the Segment Number of Companies for the relevant segment.

The buffer ranges at the QIR are set up to +80% above and down to -50% below the Market Size-Segment Cutoff between two size-segments.

3.2.1.3 Assigning Companies to the Size-Segment Indices

During a QIR, companies in the Market Investable Equity Universe are preliminarily assigned to the Size-Segment Indices until the Segment Number of Companies is achieved

with the following priority:

- Companies with the full company market capitalization greater than the Market Size-Segment Cutoff which are not constituents of the lower size-segment (this includes companies that failed Final Size-Segment Investability Requirements at the previous SAIR).
- Companies in the lower Size-Segment Index that are above the upper buffer threshold of the lower size-segment.
- Companies in the lower buffer of the index in descending full market capitalization order, until the threshold of this buffer is reached.
- The largest companies from the upper buffer of the lower size-segment.

However, companies that would migrate from the lower Size-Segment Index but are below the lower bound of the Global Minimum Size Range, as well as companies that would migrate from upper Size-Segment but are above the upper bound of the Global Minimum Size Range, are retained in their current Size-Segment. The Segment Number of Companies is increased or decreased accordingly.

Once companies have been assigned to the Standard, Large and Investable Market Indices, companies are then assigned to the Mid and Small Cap Indices. The Mid Cap Index comprises the companies that are in the Standard Index but not the Large Cap Index. The Small Cap Index comprises the companies that are in the Investable Market Index but not in the Standard Index.

3.2.1.4 Assessing Conformity with Final Size-Segment Investability Requirements

Once the securities are assigned to the appropriate Size-Segment Indices, the securities that migrate from the Small Cap Indices to the Standard Indices are evaluated for compliance with the additional investability requirements for the Standard Index. Please refer to Subsection 2.3.5: Applying Final Size-Segment Investability Requirements and Index Continuity Rules.

In addition, an existing constituent of the Standard Index can remain in the Size-Segment only if:

- The 3-month ATVR and Frequency of Trading are at least 10% and 80% respectively for Developed Markets
- The 3-month ATVR and Frequency of Trading are at least 7.5% and 80% respectively for Emerging Markets

An existing constituent of the Small Cap Index, not migrating to the Standard Segment can remain in the Size-Segment only if:

- The 3-month ATVR and Frequency of Trading are at least 5% and 80% respectively for Developed Markets
- The 3-month ATVR and Frequency of Trading are at least 5% and 70% respectively for Emerging Markets

If an existing constituent, represented by a local listing no longer meets the above liquidity requirements, liquid Depositary Receipts that do meet such requirements can be considered for inclusion. Depositary Receipts can only be considered if they are listed in the same geographical region as the local listing of the underlying security.

If an existing constituent in Emerging Markets fails to meet the liquidity requirements, but has a weight of more than 10% in the respective country index and its float adjusted market capitalization is above 0.5 times the Global Minimum Size Reference for Emerging Markets, then such constituent will remain in the index. However, MSCI would apply a Limited Investability Factor (LIF) of 0.5 to the weight of the security, and in the subsequent index review, MSCI:

- would delete the security from the index if the security does not meet all liquidity requirements for new constituents or
- would maintain the security in the GIMI and remove the LIF if the security does meet all the liquidity requirements for new constituents.

Securities that are part of the Market Investable Equity Universe, but did not meet additional investability requirements at the previous SAIR are not added to the Investable Market Indices as part of the QIR, unless they meet the criteria outlined in section 3.2.2.

3.2.2 Quarterly Index Review of Addition of Companies Currently not Constituents of the Investable Market Indices

Securities that are currently not constituents of the Investable Market Indices and that meet the investability screens described in Sub-section 2.2, including large IPOs that were not added earlier, and in addition meet the requirements listed below, are added to the Standard Index.

- A full market capitalization that exceeds 1.8 times both the Interim Market Size-Segment Cutoff and the lower bound of the Global Minimum Size Range
- A free float-adjusted market capitalization that exceeds 1.8 times both one-half the Interim Market Size-Segment Cutoff and one-half the lower bound of the Global Minimum Size Range
- A 12-month ATVR that exceeds the Minimum Market-Relative Liquidity Requirement for the Standard Index

These companies are assigned to the Large Cap Index if their full market capitalization exceeds the Large Cap Cutoff; they are assigned to the Mid Cap Index otherwise.

In addition, IPOs eligible for early inclusion according to Sub-section 3.3.4.1, and for which the effective date of inclusion is either 5 days before the effective date of the QIR or 3 days after, will be made effective to coincide with the QIR. For example, when the effective date of inclusion of the IPO is August 29 (3 business days before September 1), while the effective date of the QIR is September 1, the IPO will be added effective September 1.

3.2.3 Quarterly Index Review of Changes in FIFs

Significant changes in free float estimates and corresponding FIFs are reflected in the indices at the QIRs. These changes may result from the following:

- Large market transactions involving changes in strategic ownership, which are publicly announced (for example transactions made by way of immediate book-building and other processes such as block sales or block buys)⁷.
- Secondary offerings that were not reflected immediately in the indices given the lack of sufficient notice or small size (less than 5% of the security's number of shares).
- Increases in Foreign Ownership Limits (FOLs).
- Decreases in FOLs which did not require foreign investors to immediately sell shares in the market.
- Re-estimations of free float figures resulting from the reclassification of shareholders from strategic to non-strategic (and vice versa) and/or updates to number of shares outstanding.
- Public disclosure of the new shareholder structure for companies involved in mergers, acquisitions or spin-offs, where different from the pro forma free float estimate at the time of the event.
- Large conversions of exchangeable bonds and other similar securities into already existing shares.
- End of lock-up periods or expiration of loyalty incentives for otherwise non-strategic shareholders, which determine the reclassification of these shareholdings and result in an increase in free float.
- Other events of similar nature. However, FIF changes resulting from updates in Non-Voting Depositary Receipts (NVDRs) in Thailand are applied in the indices only on a semi-annual basis at SAIRs and not quarterly.

FIF changes resulting from a change in free float of less than 1% will not be implemented, except in cases of corrections.

3.2.4 Quarterly Index Review of Changes in Number of Shares (NOS)

Small changes in NOS, typically less than 5% of the shares outstanding, are generally updated at the QIR rather than at the time of the change, to minimize index turnover provided the absolute NOS change is greater than 1,000 shares and percentage NOS change is greater than 0.02%. Changes may occur due to:

⁷ These changes will be implemented during a QIR provided they satisfy one of the following conditions:

[•] The absolute size of the FIF change is 0.15 or more, or

[•] The change in free float-adjusted market capitalization resulting from the FIF change represents at least:

USD 1billion for securities classified in the US.

⁻ USD 500 million for securities classified in Developed Markets other than the US.

⁻ USD 200 million for securities classified in the Emerging Markets.

- Exercise of options or warrants and employee stock option plans.
- Conversion of convertible bonds or other instruments, including periodic conversion of preferred stocks, and small debt-to-equity swaps.
- Periodic share buybacks and cancellation of treasury shares.
- Increases in a security's number of shares resulting from acquisition of non-listed companies and conversion of unlisted shares.
- Small equity offerings.
- Other events that could not be implemented on or near the effective dates, and where no Price Adjustment Factor (PAF) is necessary.
- Share cancellations.

Updates in number of shares implemented as part of the QIR could also trigger a review of the free float of the security. Any resultant change in FIF would be implemented simultaneously.

3.2.5 Date of Data Used for Quarterly Index Review:

In general, the standard data cut off dates for the February and August QIRs are as follows:

- (i) for data used for incorporating all FIF and NOS changes to the existing Equity Universe, the end of November for the February QIR and the end of May for the August QIR; and
- (ii) for the prices used for calculating market capitalization generally any one of the last 10 business days of January for the February QIR and of July for the August QIR, respectively.

A business day is defined as a day from Monday to Friday where markets cumulatively constituting more than 80% of the MSCI All Countries World Index market capitalization are expected to be open.

In some cases, the FIF and the NOS of a security may be monitored and updated right up to the cutoff date for the prices (described in Section 3.2.5(ii) above). Such cases typically include block sales/buys that occur after the cutoff dates described in Section 3.2.5(i) above, additions to the Standard/Small Cap Index, as well as deletions from the Standard Index as part of the Index Review.

Please refer to Appendix VII: Policy Regarding Market Closures During Index Reviews for details on MSCI's policy regarding market closures during index reviews.

3.3 Ongoing Event-Related Changes

Ongoing event-related changes to the indices are the result of mergers, acquisitions, spin-offs, bankruptcies, reorganizations and other similar corporate events. They can also result from capital reorganizations in the form of rights issues, bonus issues, public placements and other similar corporate actions that take place on a continuing basis. These changes generally are reflected in the indices at the

time of the event.

These events can affect many aspects of an index and its constituents, including inclusion or deletion of companies outside of the Index Reviews, weight changes due to changes in FOLs, FIFs, NOS, etc., and changes in size, style and/or industry classification.

To evaluate the impact of changes resulting from events on the assignment of companies into size-segments, it is necessary to maintain the Market Size-Segment Cutoffs and Segment Number of Companies on a daily basis as described below.

The handling of ongoing event-related changes can be classified in two broad categories:

- Corporate events affecting existing index constituents, described in Sub-section 3.3.3 below.
- Corporate events affecting non-index constituents, described in Sub-section 3.3.4 below.

The technical details relating to the handling of specific corporate event types can be found in the MSCI Corporate Events Methodology book available at:

http://www.msci.com/methodology/meth_docs/MSCI_Sep10_CorporateEventsMethodology.pdf

3.3.1 Determining the Interim Market Size-Segment Cutoffs for Daily Maintenance

For the purpose of determining eligibility for early inclusion of securities, such as significant IPOs, and/or assigning a company and its securities post a corporate event, e.g., mergers and spin-offs, to the appropriate Size-Segment Index an Interim Size-Segment Cutoff is used. To derive this number the following steps are followed:

- The Global Minimum Size References and Global Minimum Size Ranges of the Large Cap, the Standard, and the Investable Market Indices are updated daily as described in <u>Appendix VIII</u>: Update of Global Minimum Size References and Ranges.
- On a daily basis, each Market Size-Segment Cutoff is set to be the full market capitalization of the company of the rank equal to the Segment Number of Companies for that Size-Segment in the Market Investable Equity Universe.
- The Interim Market Size-Segment Cutoff is set to:
 - o The lower bound of the Global Minimum Size Range, if the Market Size-Segment Cutoff is below the lower bound.
 - O The upper bound of the Global Minimum Size Range, if the Market Size-Segment Cutoff is above the upper bound.
 - o The Market Size-Segment Cutoff, if it is within the Global Minimum Size Range.

The daily values for the Market Size-Segment Cutoffs, the Segment Number of Companies and the Global Minimum Size Range are based on data from the previous trading day.

3.3.2 Updating the Segment Number of Companies

If a company is added or deleted from a size-segment as a result of a corporate event, the Segment

Number of Companies is correspondingly increased or decreased.

3.3.3 Corporate Events Affecting Existing Index Constituents

Corporate events can affect existing index constituents in various ways:

- Changes in Foreign Inclusion Factor (FIF), number of shares or industry classification for existing constituents.
- Changes in size or style segment classification as a result of a large corporate event.
- Early inclusions of non-index constituents.
- Early deletions of existing index constituents.

3.3.3.1 Changes in FIF, Number of Shares or Industry Classification for Existing Constituents

In order to ensure that the index accurately reflects the investability of the underlying securities, it is a general policy to coordinate changes in number of shares with changes in FIF.

When two companies merge, or a company acquires or spins-off another company, the free float of the resulting entity is estimated on a pro forma basis, using the pro forma number of shares if applicable, and the corresponding FIF is applied simultaneously with the event. When there is a subsequent public disclosure regarding the new shareholder structure, which results in a different free float estimation than that made at the time of the event, the FIF will be updated at the next Index Review. Other corporate events, which result in a change in shareholder structure or FOLs and FIFs, will typically be reflected in the indices simultaneously with the implementation of the event in the index. Any other pending shareholder information updates or reclassifications will generally also be reflected in the pro forma free float estimation related to the event.

Decreases in FOLs in which foreign investors are obliged to immediately sell shares in the market will be reflected in the indices as soon as possible.

Changes in NOS and FIF resulting from primary equity offerings representing more than 5% of the security's number of shares are generally implemented as of the close of the first trading day of the new shares, if all necessary information is available at that time. Otherwise, the event is implemented as soon as practicable after the relevant information is made available. A primary equity offering involves the issuance of new shares by a company.

Changes in NOS and FIF resulting from primary equity offerings representing less than 5% of the security's number of shares are deferred to the next regularly scheduled Index Review following the completion of the event.

MSCI Global Investable Market Indices Methodology | February 2011

For public secondary offerings of existing constituents representing more than 5% of the security's number of shares, where possible, MSCI will announce these changes and reflect them shortly after the results of the subscription are known. Secondary public offerings that, given lack of sufficient notice, were not reflected immediately will be reflected at the next Index Review. Secondary offerings involve the distribution of existing shares of current shareholders' in a listed company and are usually pre-announced by a company or by a company's shareholders and open for public subscription during a pre-determined period.

For US securities, increases in NOS and changes in FIF resulting from primary equity offerings and from secondary offerings representing at least 5% of the security's number of shares will be implemented as soon as practicable after the offering is priced. Generally, implementation takes place as of the close of the same day that the pricing of the shares is made public. If this is not possible, the implementation will take place as of the close of the following trading day.

Changes in industry classification resulting from a corporate event are generally implemented simultaneously with the event. Other changes in industry classifications are implemented at the end of the month.

3.3.3.2 Changes in Size or Style Segment Classification as a Result of a Large Corporate Event

In order to reflect significant changes in the market capitalization of existing constituents in the Global Investable Market Indices and in the World All Cap Indices in a timely fashion while minimizing index turnover, the Size-Segment classification of a security is reviewed simultaneously with the event, if the market capitalization change implied by the event, including potential update in the number of shares for the security, is deemed significant.

A significant market capitalization change is defined as an increase of 50% or greater, or a decrease of 33% or more, relative to the company's full market capitalization before the event.

The company's post-event full market capitalization is then compared to the Interim Size-Segment Cutoffs in order to determine the classification of that security in the appropriate size-segment.

In addition, the securities must pass the investability screens described in <u>Sub-section 2.2</u>. In particular, the free float-adjusted market capitalization of securities added to the Standard Index must be at least 50% of the Standard Index Interim Size-Segment Cutoff. Moreover, the securities added to the Standard Index must meet the size-segment investability requirements for the Standard Index described in Sub-sections <u>2.3.5.2</u> and <u>2.3.5.3</u>.

For a security to be added to the Small Cap Index, the free float-adjusted market capitalization must be at least 50% of the Small Cap Interim Size-Segment Cutoff.

MSCI Global Investable Market Indices Methodology

However, a World Micro Cap Index constituent will not be considered for a size-segment migration to the Small Cap Index or Standard Index due to a significant market capitalization increase at time of the event but at Index Reviews, unless there is a merger or acquisition of a Small Cap Index constituent or a Standard Index constituent with or by a World Micro Cap Index constituent.

If the company is added to, or removed from a size-segment, then it results in an increase or a decrease in the Segment Number of Companies for the size-segment.

For these significant events, if the post-event entity moves from being a non-constituent to a constituent of the Global Investable Market Indices, the style characteristics of the affected securities are reviewed. The same applies for the post-event entity that migrates from the World Micro Cap Index or the Small Cap Index to an upper Size-Segment Index. If the post-event entity moves from the Standard Index to the Small Cap Index or remains in the same Size-Segment Index (with the Large and Mid Cap Indices being considered as one size index), the style characteristics of the affected securities are not reviewed. If the post-event entity moves from the Standard Index or Small Cap Index to the World Micro Cap Index, the style characteristics of the affected securities are removed as there are no style characteristics for the World Micro Cap constituents.

The guidelines regarding significant market capitalization changes described above apply in most corporate events cases. For certain corporate events where the outcome is uncertain such as acquisitions for shares or non-renounceable rights issues, or combinations of different types of corporate events, or other exceptional cases, MSCI will determine the most appropriate implementation method and announce it prior to the changes becoming effective in the indices.

3.3.3.3 Early Inclusions of Non-Index Constituents

When there is a corporate event affecting index constituents, non-index constituents that are involved in the event are generally considered for immediate inclusion in the MSCI Global Investable Market Indices, as long as they meet all the index constituent eligibility rules and guidelines described in Sub-sections 2.2 and 2.4.

For example, if a non-constituent company acquires a constituent company, the constituent company's securities may be replaced by the securities of the acquiring company. Similarly, if a constituent company merges with a non-constituent company, the merged company may replace the constituent company. In addition, securities spun-off from existing constituents will be considered for early inclusion at the time of the event.

Such non-index constituents are generally included in the same size-segment and Value and Growth Indices as the affected index constituents, since they are considered to be a continuation of the index constituents. However, if the difference between the post-event market capitalization of the non-index constituents and the respective index constituents is deemed significant, as discussed in Sub-section: 3.3.3.2, a size-segment review is conducted for the non-index constituents. A style review is conducted if the non-index constituents

MSCI Global Investable Market Indices Methodology

| February 2011

are included to different Size-Segment Indices from the affected index constituents. Thereafter, the non-index constituents are included in the appropriate Size-Segment Indices by comparing the company's post-event full market capitalization with the Interim Market Size-Segment Cutoff, and in the appropriate style indices based on their style attribution within the relevant Size-Segment Indices.

Securities spun-off from existing constituents are also considered for inclusion at the time of the event. A systematic size-segment classification review is conducted for all spun-off securities from existing Global Investable Market Index constituents provided that they pass all the investability screens described in Sub-section 2.2 with the exception of the length of trading and liquidity screens. In addition, the free float-adjusted market capitalization of securities added to the Standard Index must be at least 50% of the Standard Index Interim Size-Segment Cutoff. For a security to be added to the Small Cap Index, the free float-adjusted market capitalization must be at least 50% of the Small Cap Interim Size-Segment Cutoff. Securities spun-off from the World Micro Cap Index are also considered for inclusion at time of the event, but only for the World Micro Cap Index sizesegment. For a security to be added to the World Micro Cap Index, the free float-adjusted market capitalization must be at least 50% of the Micro Cap Minimum Size Requirement for Existing Constituents as described in Sub-section 4.1.2 A style review is performed for spun-off securities if they are included in different Size-Segment Indices from the spinning-off securities and/or the spinning-off securities move to other Size-Segment Indices at the time of the event. No style reviews are performed for spun-off securities that are considered to be included in the World Micro Cap Index, as there are no style characteristics for the World Micro Cap constituents. Thereafter, the spun-off securities are included in the appropriate Size-Segment Indices by comparing the company's postevent full market capitalization with the Interim Market Size-Segment Cutoff, and in the appropriate style indices based on their style attribution within the relevant Size-Segment Indices.

3.3.3.4 Early Deletions of Existing Constituents

Securities of companies that file for bankruptcy, companies that file for protection from their creditors and/or are suspended and for which a return to normal business activity and trading is unlikely in the near future will be removed from the MSCI Global Investable Market Indices as soon as practicable. When the primary exchange price is not available, the securities will be deleted at an over-the-counter or equivalent market price when such a price is available and deemed relevant. If no over-the-counter or equivalent price is available, the company will be deleted at the smallest price (unit or fraction of the currency) at which a security can trade on a given exchange.

Securities may also be considered for early deletion in other significant cases, such as decreases in free float and FOLs, or when a constituent company acquires or merges with a non-constituent company or spins-off another company.

In practice, when a constituent company is involved in a corporate event which decreases



MSCI Global Investable Market Indices Methodology | February 2011

by more than 33% the company's full market capitalization, the securities of the constituent company are considered for early deletion from the indices simultaneously with the event. Securities are also considered for early deletion in cases of corporate events where the Foreign Inclusion Factor (FIF) of the security decreases or is expected to decrease below 0.15.

Moreover, existing constituents of the Standard Index with a FIF already lower than 0.15 may be considered for early deletion simultaneously with an event if the FIF further decreases due to the event.

In cases of securities that are considered for early deletion, asecurity is removed from the indices if due to the event the security falls under one of the following scenarios:

- The security no longer passes the investability screens described in Sub-sections 2.2 and 4.1 (the security will be allocated to the World Micro Cap Index if it no longer passes the screens described in Sub-section 2.2 but still passes the screens described in Sub-section 4.1).
- The security is a constituent of the Standard Index and would be maintained in the Standard Index based on its company's full market capitalization after the event, however its float-adjusted market capitalization does not meet 2/3rd of one half of the Standard Index Interim Size-Segment Cutoff⁸.
- The security is a constituent of the Standard Index and would be migrated to the Small Cap Index based on its company's full market capitalization after the event, however its float-adjusted market capitalization does not meet one half of the Small Cap Index Interim Size-Segment Cutoff.
- The security is a constituent of the Small Cap Index and its float-adjusted market capitalization does not meet 2/3rd of one half of the Small Cap Index Interim Size-Segment Cutoff following the event.

Conversions of a constituent's share class into another share class may also result in the deletion of one or more share classes from the indices.

For securities that are suspended, the market price immediately prior to the suspension will be carried forward during the suspension period.

3.3.4 **Corporate Events Affecting Non-Index Constituents**

3.3.4.1 IPOs and Other Early Inclusions

In general, newly listed equity securities available to foreign investors are considered for inclusion in the MSCI Global Investable Market Indices, according to MSCI's Global

⁸ If the Standard Index constituent has a FIF lower than 0.15 after the event, the minimum float-adjusted market capitalization requirement is 2/3rd of the 1.8 times one half of the Standard Index Interim Size-Segment Cutoff



MSCI Global Investable Market Indices Methodology | February 2011

Investable Market Indices methodology rules and guidelines, at the time of the Index Reviews. However, for IPOs, which are significant in size and meet all the MSCI inclusion criteria, an early inclusion, outside of the Index Reviews, may be considered for inclusion in the Standard Index. If the decision is made to include an IPO early, the inclusion will generally become effective after the close of the security's tenth day of trading. However, in certain cases, another date may be chosen for the inclusion to reduce turnover, for example, where the normal inclusion date is close to the effective date of the next Index Review, as described in Sub-sections 3.1.6.1 (for the Semi-Annual Index Reviews) and 3.2.2 (for the Quarterly Index Reviews).

In order for an IPO and other newly eligible securities to qualify for an early inclusion to the Standard Index, a security must meet the index constituent eligibility rules and guidelines described in Sub-section 2.2 and size-segment investability requirements described in Sub-section 2.3.5.1 and have a company full market capitalization of at least 1.8 times the Interim Market Size-Segment Cutoff and free float-adjusted market capitalization of at least 1.8 times one-half of the Interim Market Size-Segment Cutoff as of the close of its first trading day.⁹

Securities may also be considered for early inclusion in other significant cases, including but not limited to those resulting from removal or relaxation of FOLs, consolidation, restructuring in the industry giving rise to a large new company or a large additional public offering of an already listed security if the size of the offering exceeds the IPO threshold of 1.8 times one-half of the Interim Market Size-Segment Cutoff. Such cases will be treated in the same way as IPOs of significant size.

3.4 Announcement Policy

3.4.1 Semi-Annual Index Review

The results of the SAIRs are announced at least two weeks in advance of their effective implementation dates as of the close of the last business day of May and November.

3.4.2 Quarterly Index Review

The results of the QIRs are announced at least two weeks in advance of their effective implementation dates as of the close of the last business day of February and August.

3.4.3 Ongoing Event-Related Changes

3.4.3.1 Client Announcements

⁹ IPOs with a FIF of less than 0.15 would have to meet the same criteria for early inclusion as IPOs with a FIF of 0.15 or higher.

MSCI Global Investable Market Indices Methodology | February 2011

All changes resulting from corporate events are announced to clients prior to their implementation in the MSCI Global Investable Market Indices.

The changes are typically announced at least ten business days prior to these changes becoming effective in the indices as "expected" announcements, or as "undetermined" announcements, when the effective dates are not known yet or when aspects of the event are uncertain. MSCI sends "confirmed" announcements at least two business days prior to events becoming effective in the indices provided that all necessary public information concerning the event is available. In case a "confirmed" announcement needs to be amended, MSCI sends a "correction" announcement with a descriptive text announcement to provide details about the changes made.

For certain events, MSCI only sends "confirmed" announcements, especially due to insufficient or lack of publicly available information or late company disclosure. For the MSCI World Micro Cap Index and the MSCI Frontier Markets Small Cap Index, MSCI will generally only send "confirmed" announcements at least two business days prior to events becoming effective in the index, provided that all necessary public information concerning the event is available.

The full list of all new and pending changes is delivered to clients on a daily basis, between 5:30 PM and 6:00 PM US Eastern Time (EST) through the Advance Corporate Events (ACE) File.

In exceptional cases, events are announced during market hours for same or next day implementation. Announcements made by MSCI during market hours are usually linked to late company disclosure of corporate events or unexpected changes to previously announced corporate events. A descriptive text announcement is sent for all corporate events effective on the same day or on the next day.

In general, MSCI also sends text announcement for corporate events effective within the next 48 hours, except for US Equities' equity offerings and market neutral events such as split, reverse split or stock dividend.

In the case of secondary offerings representing at least 5% of a security's number of shares for existing constituents, these changes will be announced prior to the end of the subscription period when possible and a subsequent announcement confirming the details of the event (including the date of implementation) will be made as soon as the results are available.

Both primary equity offerings and secondary offerings for US securities, representing at least 5% of the security's number of shares, will be confirmed through an announcement during market hours for next day or shortly after implementation, as the completion of the events cannot be confirmed prior to the notification of the pricing.

Early deletions of constituents due to bankruptcy or other significant cases are announced as soon as practicable prior to their implementation in the MSCI indices.

For MSCI Global Standard Index constituents, a more descriptive text announcement is sent to clients for significant events that meet any of the following criteria:

- Additions and deletions of constituents.
- Changes in free float-adjusted market capitalization equal to or larger than USD 5 billion, or with an impact of at least 1% of the constituent's underlying country index.

In general, no descriptive text announcement will be sent for the MSCI World Micro Cap Index constituents and Frontier Markets Small Cap Index constituents.

However, if warranted, MSCI may make descriptive text announcements for events that are complex in nature and for which additional clarification could be beneficial for any Standard, Small Cap and Micro Cap Indices.

3.4.3.2 Public Announcements

All additions and deletions of constituents of the MSCI Global Investable Market Indices resulting from corporate events are publicly announced prior to their implementation.

In general, other changes resulting from corporate events that affect constituents of the MSCI Global Investable Market Indices, such as changes in the Foreign Inclusion Factor (FIF) and/or in the number of shares of a constituent, are not publicly announced but are announced only to clients.

If warranted, MSCI reserves the right to make public announcements related to corporate events for special cases, such as the ineligibility of a security in the MSCI Global Investable Market Indices.

The changes are typically announced at least two business days prior to events becoming effective in the indices. Public announcements are a summary of the "confirmed" announcements that are made to clients. Public announcements are typically made shortly before a "confirmed" client announcement is made.

MSCI posts the announcements on its web site, www.msci.com, and on Bloomberg page MSCN. In addition, announcements are posted on Reuters public pages MSCIA for MSCI Global Standard Index constituents and MSCI Domestic Standard Index constituents.

3.4.4 IPOs and Other Early Inclusions

Early inclusions of large IPOs in the MSCI Standard Index Series are announced no earlier than the first day of trading and no later than before the opening of the third day of trading in the market where the company has its primary listing.

Early inclusions of already listed securities following large secondary offerings of new and/or

existing shares are announced no earlier than shortly after the end of the offer period.

It is MSCI policy not to comment on the potential inclusion of equity securities to be listed in the future, including their industry classification under the Global Industry Classification Standard (GICS), their country classification and their potential inclusion in an MSCI index. The same applies to non-index constituents that are already listed which have pending large events.

3.4.5 Global Industry Classification Standard (GICS)

Non-event related changes in industry classification at the sub-industry level are announced at least two weeks prior to their implementation as of the close of the last US business day of each month. MSCI announces GICS changes twice a month, the first announcement being made on the first US business day of the month and the second one being made at least ten US business days prior to the last US business day of the month. All GICS changes announced in a given month will be implemented as of the close of the last US business day of the month.

Section 4: MSCI All Cap Indices

This section should be read in conjunction with the earlier Section 2 'Constructing the MSCI Global Investable Market Indices' and Section 3 'Maintaining the MSCI Global Investable Market Indices'.

The calculation of the MSCI All Cap Indices is currently limited to Developed Markets.

4.1 Constructing the MSCI All Cap Indices

The MSCI All Cap Indices encompass all constituents of the MSCI Global Investable Market Indices as well as securities allocated to the MSCI Micro Cap Indices. The construction of the MSCI Global Investable Market Indices is described in detail in previous sections.

Constructing the MSCI All Cap Indices involves the following steps:

- Constructing Global Investable Market Indices as described in earlier sections.
- Constructing a Micro Cap Index for each market as described below.
- Aggregating the Global Investable Market Indices with the Micro Cap Indices.

The Micro Cap Size-Segment is constructed by including all securities which are not part of the Global Investable Market Indices and meet the following requirements:

- Micro Cap Maximum Size Requirement.
- Micro Cap Minimum Size Requirement.
- Micro Cap Minimum Liquidity Requirement.
- Global Minimum Foreign Inclusion Factor Requirement.
- Minimum Length of Trading Requirement.

Each of these screens is described in detail below.

4.1.1 Micro Cap Maximum Size Requirement

This screen is applied at the company level.

A company with a full company market capitalization exceeding the Small Cap Entry Buffer (as defined in Sub-section 3.1.5.1) may not be allocated to the Micro Cap Size-Segment.

4.1.2 Micro Cap Minimum Size Requirement

This screen is applied at the company level.

In order to be allocated to the Micro Cap Size-Segment, a company must have the required minimum full market capitalization and full security market capitalization. This minimum full market capitalization is referred to as the Micro Cap Minimum Size Requirement and is applied to both full company market capitalization (issuer level) and full security market capitalization. This requirement applies to companies in all Developed Markets.

The Micro Cap Minimum Size Requirement is derived using the same process as described in the Sub-section 2.2.1 targeting cumulative free float-adjusted market capitalization coverage of 99.8% of the Developed Markets Equity Universe (as defined in Sub-section 2.1).

4.1.3 Micro Cap Minimum Liquidity Requirement

In order to be eligible for inclusion in the Micro Cap Size-Segment a security must have a 12-month ATVR of at least 5% and a 12-month frequency of trading of at least 50%.

4.1.4 Global Minimum Foreign Inclusion Factor Requirement

This screen is applied at the individual security level.

A security must have Foreign Inclusion Factors (FIFs) equal to or larger than 0.15 to be eligible for inclusion in the Micro Cap Size-Segment.

Securities with a FIF equal to 0.15 or above will also be excluded if their free float-adjusted market capitalization is less than Micro Cap Minimum Size Requirement for Existing Constituents threshold defined in the sub-section 4.2.1.2

4.1.5 Minimum Length of Trading Requirement

This screen is applied at the individual security level.

For an IPO to be eligible for inclusion in the Micro Cap Size-Segment, the new issue must have started trading at least three months before the implementation date of a Semi-Annual Index Review.

4.2 Maintaining the MSCI All Cap Indices

Similarly to the Large, Mid and Small Cap Size-Segments, Micro Cap Size-Segment index maintenance involves:

- Semi-Annual Index Reviews (SAIRs) in May and November which include:
 - O Updating the indices on the basis of a fully refreshed Equity Universe.
 - o Taking buffer rules (as defined in Sub-section 3.1.5.1) into consideration for migration of securities across size segments.
 - o Updating (FIFs) and Number of Shares (NOS).
- Quarterly Index Reviews (QIRs) in February and August are aimed at:

- o Reflecting the impact of significant market events on FIFs and updating NOS.
- Ongoing event-related changes. Changes of this type are generally implemented in the indices as they
 occur. More information on the event-related changes can be found in the Corporate Events
 Methodology book

4.2.1 Semi-Annual Index Reviews in May and November

As described in Section 3, during each SAIR the Equity Universe is updated and all size-segments of the Global Investable Market Indices are reviewed. The following index maintenance activities are undertaken as part of the SAIR for the Micro Cap Size-Segment:

- Updating the Micro Cap Minimum Size Requirement.
- Assigning companies to the Micro Cap Size-Segment taking into account size and liquidity buffer zones.

4.2.1.1 Updating the Micro Cap Minimum Size Requirement

The Micro Cap Minimum Size Requirement is updated at each SAIR in the following manner:

The cumulative free float-adjusted market capitalization coverage at the rank of the company that was used to define the Micro Cap Minimum Size Requirement at the previous rebalance is calculated.

If the coverage of the updated Developed Market Equity Universe at that rank falls:

- between 99.7% and 99.8%, the Micro Cap Minimum Size Requirement is set to the current full market capitalization of the company at that rank.
- below 99.7%, the Micro Cap Minimum Size Requirement is reset to the full market capitalization of the company at 99.7% coverage and the rank of that company is noted for the next rebalance.
- above 99.8%, the Micro Cap Minimum Size Requirement and rank are reset based on the full market capitalization of the company at 99.8% coverage and the rank of that company is noted for the next rebalance.

4.2.1.2 Assigning Companies to the Micro Cap Size-Segment

All companies meeting the requirements outlined in Sub-sections 4.1.1 through 4.1.5 which are not part of the Investable Market Size-Segments are assigned to the Micro Cap Size-Segment.

Existing constituents of the Micro Cap Size-Segment may remain in the segment under the



MSCI Global Investable Market Indices Methodology

| February 2011

following conditions:

- company full market capitalization is not above the Small Cap Entry Buffer.
- company full market capitalization and security full market capitalization are greater than or equal to the lower of USD 10 million or the full market capitalization of the company at 99.95% coverage (Micro Cap Minimum Size Requirement for Existing Constituents).

•

- FIF remains above or equal to 0.15.
- 12-month frequency of trading is above or equal 10%.

4.2.2 Quarterly Index Reviews of February and August

QIRs are only aimed at reflecting the impact of significant market events on FIFs and updating NOS. Typically no change in the constituents of the Micro Cap Size-Segment may take place at the time of QIRs. At the time of QIRs a company may enter the Micro Cap Size-Segment only if it is deleted from the Small Cap Size-Segment due to a low liquidity and it satisfies the conditions specified in Sub-section 4.2.1.2.

4.2.3 Ongoing Event-Related Changes

Ongoing event-related changes to the indices are the result of mergers, acquisitions, spin-offs, bankruptcies, reorganizations and other similar corporate events. They can also result from capital reorganizations in the form of rights issues, bonus issues, public placements and other similar corporate actions that take place on a continuing basis. These changes generally are reflected in the indices at the time of the event.

The ongoing maintenance of the Micro Cap Size-Segment generally follows the process outlined in Sub-section 3.3.

Section 5: MSCI Frontier Markets Indices

5.1 Frontier Markets Definition

MSCI starts by considering all equity markets not included in the MSCI Emerging Markets Index, that

- demonstrate a relative openness to and accessibility for foreign investors
- are generally not considered as part of the developed markets universe¹⁰
- do not belong to countries undergoing a period of extreme economic (e.g., hyperinflation) or political instability (e.g., civil war)

MSCI then applies the following materiality requirement:

• A minimum of two companies with securities eligible for the Standard Index.

5.1.1 Updating MSCI Frontier Markets Index Coverage

MSCI will on a regular basis monitor potential new markets that may qualify or current markets that may not qualify anymore for the MSCI Frontier Markets Index. Potential additions and deletions will be considered semi-annually during the May and November Semi-Annual Index Reviews.

Please refer to Appendix II for more information on the Market Classification Framework.

5.2 Methodology used to construct and maintain the MSCI Frontier Markets Indices

This appendix should be read in conjunction with the earlier Section 2 'Constructing the MSCI Global Investable Market Indices' and Section 3 'Maintaining the MSCI Global Investable Market Indices'.

The methodology used to construct the MSCI Frontier Markets Indices is similar, but not identical, to the construction of the indices for Developed and Emerging Markets. One of the prime differences is that the Frontier Markets are divided into Larger Frontier Markets and Smaller Frontier Markets with different minimum size requirements. Larger Frontier Markets are defined as markets for which the application of the Emerging Markets Global Minimum Size reference results in adequate Standard Size-Segment coverage. Smaller Frontier Markets require the use of a relaxed Global Minimum Size Reference (0.5 times Global Minimum Size Reference for Larger Frontier Markets) to reach sufficient Standard Size-Segment coverage. Further, there are three levels of minimum liquidity requirements – very low, low, and average – to accommodate the divergent liquidity levels in Frontier Markets. See Appendix X for the countries that fall under each classification.

In addition, to account for generally lower investability characteristics of Frontier Markets, no additional investability requirements are applied for securities to be included in the Standard Size-Segment.

¹⁰ E.g. Luxembourg, Iceland or Cyprus. These countries are part of the developed markets universe. Given their modest size these markets are not included in the MSCI World Index.

Another particularity of Frontier Markets is that companies tend to reach their Foreign Room, (i.e. proportion of shares still available for foreign investors relative to the maximum allowed) more frequently in comparison to Developed and Emerging Markets. Consequently, the foreign room requirements for Frontier Markets are more granular than those for Developed and Emerging markets described in Subsection 2.3.5.3.

More specifically, the methodological differences between the index construction for Frontier Markets countries and for countries constituting the MSCI ACWI Index are found in the following:

- Full and free float-adjusted market capitalization requirements resulting from categorization of Frontier Markets into Larger and Smaller Markets
- Liquidity requirements resulting from categorization of Frontier Markets into very low, low or average liquidity markets
- Final Size-Segment Investability Requirements
- Treatment of securities with low Foreign Room
- Index Continuity Rules
- Implementation of Corporate Events
- IPOs and other early inclusions

In addition, the size segmentation into Large Cap and Mid Cap of the Standard Index is not offered for Frontier Markets with the exception of the MSCI Gulf Cooperation Council (GCC) Countries Indices.

More details on the methodological differences are described below.

5.2.1 Categorization of Frontier Markets into Larger and Smaller Markets

As mentioned above, in order to account for differences in market size and structure across Frontier Markets, each Frontier Market is categorized as a Larger or Smaller market. The categorization is reviewed semi-annually during the May and November Semi-Annual Index Reviews.

Each country is analyzed independently to determine the most suitable size categorization. MSCI considers several factors for the minimum size categorization of each Frontier Market:

- The number of Standard Index constituents subject to categorization.
- The differences in the Standard Index free float-adjusted market capitalization coverage when applying different Global Minimum Size References.
- Recent development of the stock market structure i.e., full market capitalization and size distribution of companies. Expected evolution of the stock market structure (e.g., future IPOs).

The categorization between the Larger and Smaller Frontier Markets results in two different sets of Equity Universe Minimum Float-Adjusted Market Capitalization Requirements as well as Global

Minimum Size References.

5.2.1.1 Equity Universe Minimum Float-Adjusted Market Capitalization Requirement

To be eligible for inclusion in a Market Investable Equity Universe, a security must have a free float-adjusted market capitalization equal to or higher than

- Larger Frontier Markets: 50% of the Equity Universe Minimum Size Requirement
- Smaller Frontier Markets: 25% of the Equity Universe Minimum Size Requirement

Example:

If, using the definition in section 2.2.1, the Equity Universe Minimum Size Requirement is set at USD 172 million, then a security in a larger market must have a free float-adjusted market capitalization equal to or higher than USD 86 million to be eligible for inclusion in a Market Investable Equity Universe, and USD 43 million in a smaller market.

5.2.1.2 Global Minimum Foreign Inclusion Factor Requirement

Similarly to Developed and Emerging Markets, securities with a FIF of less than 0.15 are generally not eligible for inclusion in the MSCI Frontier Markets Indices unless these securities are sufficiently large. In Frontier Markets, securities are considered as large if their full company market capitalization is above 1.8 times of the Interim Size-Segment Cutoff for the relevant Standard Country Index and their free float-adjusted market capitalization is at least 1.8 times of the relevant free float-adjusted market capitalization thresholds defined above.

Existing constituents with a FIF of less than 0.15 may remain in the index if the companies meet the full company market capitalization and liquidity criteria applied for the securities with FIF of 0.15 or higher and their free float-adjusted market is not below 2/3 of the 1.8 times of the relevant Equity Universe Minimum Size Requirement mentioned earlier.

Securities with a FIF below 0.15 may not be added to the Small Cap Size-Segment.

5.2.1.3 Global Minimum Size Reference

The Global Minimum Size References for the Standard and Investable Market Size-Segments of the MSCI Frontier Markets Indices are linked to the corresponding Global Minimum Size References of the Emerging Markets under the MSCI Global Investable Market Indices Methodology.

The Global Minimum Size References for Larger Frontier Markets are set equal to the corresponding Emerging Markets Global Minimum Size References (refer to Sub-section 2.3.2.1), while the Global Minimum Size References for Smaller Frontier Markets are set at 0.5 times the corresponding Emerging Markets Global Minimum Size References.

5.2.2 Categorization of Frontier Markets into very low, low or average liquidity markets

In order to account for the differences in liquidity patterns across Frontier Markets, each Frontier Market is categorized as a very low, low or average liquidity market. The corresponding minimum liquidity requirement levels are set at 2.5%, 5% or 15% Annualized Traded Value Ratio (ATVR). This rule is referred to as the Frontier Markets Liquidity Requirement.

The categorization is reviewed semi-annually during the May and November Semi-Annual Index Reviews.

Each country is analyzed independently to determine the most suitable liquidity categorization. MSCI considers several variables for the liquidity categorization of each Frontier Market:

- The free float-adjusted market capitalization coverage of the Investable Equity Universe by the Standard Index resulting from the application of the three minimum liquidity requirements
- The differences in the Standard Index free float-adjusted market capitalization coverage when applying different liquidity requirement levels.
- Recent economic and stock market development.
- Future economic and stock market development expectations.

If an existing constituent in Frontier Markets fails to meet the liquidity requirements, but has a weight of more than 10% in the country Standard index and a float adjusted market capitalization above 0.5 times the Global Minimum Size Reference for Emerging Markets, the constituent will remain in the index. However, MSCI would apply a Limited Investability Factor (LIF) of 0.5 to the weight of the security, and at the subsequent semi-annual index review, MSCI:

- Would delete the security from the index if the security does not meet at least 1/3rd of the liquidity requirements
- Would maintain the security in the index if the security does meet at least 1/3 of the liquidity requirements. MSCI would remove the LIF if the security remains in the index and meets all liquidity requirements for new constituents for two consecutive semi-annual index reviews.

5.2.3 Final Size-Segment Investability Requirements

The MSCI Frontier Markets Indices Methodology does not apply Final Size-Segment Investability Requirements for float-adjusted market capitalization and liquidity described in Sub-sections 2.3.5.1, 2.3.5.2, 3.1.6. and 3.2.1.4

5.2.4 Treatment of Securities with Low Foreign Room

For a security assigned to the Standard Size-Segment and subject to a FOL to be included at its entire free float adjusted market capitalization, the proportion of shares still available to foreign investors relative to the maximum allowed (referred to as "foreign room") must be at least 25%. In the case that a security's "foreign room" is less than 25%, MSCI will use an "adjustment factor" reflecting the actual level of "foreign room" to adjust the securities final FIF.

The "adjustment factor" for new Standard index constituents is determined as follows:

- If the "foreign room" is equal or higher than 25% the "adjustment factor" equals 1.
- If the "foreign room" is less than 25% and equal or higher than 18.75% the "adjustment factor" equals 0.75.
- If the "foreign room" is less than 18.75% and equal or higher than 12.5% the "adjustment factor" equals 0.5.
- If the "foreign room" is less than 12.5% and equal or higher than 6.25% the "adjustment factor" equals 0.25.
- If the "foreign room" is less than 6.25% the "adjustment factor" equals 0.

"Adjustment factors" are reviewed on a quarterly basis at every Index Review. "Foreign room" decreases resulting in difficulties to trade a stock may result in reassessment of the "adjustment factor" between the Index Reviews. Decreases in "foreign room" are reflected as follows:

- If the "foreign room" remains above 18.75% the "adjustment factor" remains unchanged.
- If the "foreign room" decreases below 18.75% and remains equal or higher than 12.5% the "adjustment factor" equals 0.75.
- If the "foreign room" decreases below 12.5% and remains equal or higher than 6.25% the "adjustment factor" equals 0.5.
- If the "foreign room decreases below 6.25% and remains higher to 0% the "adjustment factor" equals 0.25.
- If the "foreign room" equals 0% the "adjustment factor" equals 0.

The "adjustment factor" will be applied to the security's FOL and the resulting adjusted FOL will be compared to the actual foreign free float. If the adjusted FOL is smaller than the actual foreign free float, the final FIF will be based on the adjusted FOL. Otherwise, the final FIF will be based on the actual foreign free float.

Example 1:

- FOL: 49%
- Adjustment Factor: 0.75
- Foreign Float: 44%

FOL * Adjustment Factor = 49% * 0.75 = 36.75%

As the FOL * Adjustment Factor is less than the Foreign Float, the FIF will be reduced from 0.45 (=Foreign Float rounded up to nearest 5%) to 0.37 (=FOL * Adjustment Factor rounded to the nearest 1%).

Example 2:

- FOL: 49%
- Adjustment Factor: 0.75
- Foreign Float: 23%

FOL * Adjustment Factor = 49% * 0.75 = 36.75%

As the FOL * Adjustment Factor is greater than the Foreign Float, the FIF will be maintained at 0.25 (=Foreign Float rounded up to nearest 5%).

5.2.5 Index Continuity Rules

If after the application of the index construction methodology, a Standard Index contains fewer than two securities, then the largest securities by free float-adjusted market capitalization are added to the Standard Index in order to reach two constituents.

At subsequent Index Reviews, if the free float-adjusted market capitalization of a non-index constituent is at least 1.5 times the free float-adjusted market capitalization of the smallest existing constituent after rebalancing, the larger free float-adjusted market capitalization security replaces the smaller one.

5.2.6 Implementation of Corporate Events

Generally, the ongoing maintenance of the Frontier Markets Indices follows the same process as Developed and Emerging Markets, outlined in Sub-section 3.3.

As a general policy, changes resulting from corporate events are implemented in the MSCI Equity Indices as they occur simultaneously with the event, provided that all necessary public information concerning the event is available. However, changes resulting from corporate events in the Frontiers Market countries that could not be implemented on or near the effective dates – especially due to insufficient or lack of publicly available information – and where no price adjustment factor (PAF) is necessary, are implemented at the following regularly scheduled Index Reviews. Examples of such corporate events may include amongst others share placements and offerings.

5.2.7 IPOs and Other Early Inclusions

Similarly to Developed and Emerging Markets, IPOs which are significant in size and meet all the MSCI inclusion criteria may be considered for inclusion in the Standard Index outside Index Reviews. In order for an IPO and other newly eligible securities to qualify for early inclusion to the Standard Index, the security has to meet the same requirements as outlined in Sub-section 3.3.4.1 with the exception of the free float-adjusted market capitalization requirement. Early inclusion to the MSCI Frontier Markets Indices would have to have a free float-adjusted market capitalization of at least 1.8 times the Equity Universe Minimum Float-Adjusted Market Capitalization Requirement described in Sub-section 5.2.1.1 as of the close of its first trading day.

Appendices

Appendix I: Equity Markets and Universe

The tables below provide a list of Stock Exchanges, Market Segments and Eligible Security Classes that MSCI uses as the basis of the construction of the MSCI Global Investable Market Indices and MSCI Frontier Markets Indices.

Eligible Markets (Developed Markets)

Country Name	Stock Exchange	Market Segment
AUSTRALIA	Australian Securities Exchange	
AUSTRIA	Vienna Stock Exchange	Prime Market
	•	Standard Market
BELGIUM	Euronext	Eurolist
CANADA	Toronto Stock Exchange	
DENMARK	Copenhagen Stock Exchange	
FINLAND	Helsinki Stock Exchange	Main List
	~	l List
		NM List
FRANCE	Euronext	Eurolist
		Alternext
GERMANY	Deutsche Börse	Official Market
		Regulated Market
GREECE	Athens Exchange	Big Capitalization
	-	Medium and Small Capitalization
HONG KONG	Stock Exchange of Hong Kong	Main Board
		Growth Enterprise Market
IRELAND	Irish Stock Exchange	Official Market
	•	Irish Enterprise Exchange (IEX)
ISRAEL	Tel Aviv Stock Exchange	
ITALY	Borsa Italiana	Blue Chip
		STAR
		Standard
		Mercato Expandi
JAPAN	Tokyo Stock Exchange	First Section
	,	Second Section
		Mothers
	Osaka Stock Exchange	First Section
	•	Second Section
		Hercules
	JASDAQ	
	Nagoya Stock Exchange	First Section
	131,11111111111111111111111111111111111	Second Section
		Centrex
NETHERLANDS	Euronext	Eurolist
NEW ZEALAND	New Zealand Stock Exchange	
	New Zealand Alternative Exchange	
NORWAY	Oslo Stock Exchange	Main List
	Colo Clock Exchange	SMB List
		Primary Capital Certificates List
PORTUGAL	Euronext	Eurolist
SINGAPORE	Singapore Exchange	Main Board
007.11 01.12	emgapere Exeriange	SESDAQ
SPAIN	Madrid Stock Exchange	Primer Mercado
SWEDEN	Stockholm Stock Exchange	A-list
01122211	Ctockinomi Ctock Exchange	O-list
	Nordic Growth Market	O libt
	Nya Marknaden	
	AktieTorget	
SWITZERLAND	SIX Swiss Exchange	VIRT-X
OTT II ZEINEAIND	OIA OWISS Exchange	SWX
		SWX Local Caps
UNITED KINGDOM	London Stock Exchange	Main Market
OINTED KINGDOM	LUNGUI STOCK EXCHANGE	Main Market AIM
USA	New York Stock Exchange	Allyl
UUA	NASDAQ	
	American Stock Exchange	
	ATTIETICALI STOCK EXCHANGE	

Eligible Markets (Emerging Markets)

Country Name	Stock Exchange	Market Segment
BRAZIL	Bolsa de Valores de Sao Paulo	Traditional
		Level 1
		Level 2
		Novo Mercado
CHILE	Santiago Stock Exchange	
CHINA (1)	Shenzen Stock Exchange	
	Shanghai Stock Exchange	
	Stock Exchange of Hong Kong	Main Board
		Growth Enterprise Market
COLOMBIA	Colombian Stock Exchange	
CZECH REPUBLIC	Prague Stock Exchange	Main Market
		Secondary Market
		Free Market
EGYPT	Cairo & Alexandria Stock Exchanges	
HUNGARY	Budapest Stock Exchange	Equities Category A
		Equities Category B
INDIA	National Stock Exchange	
	Mumbai Stock Exchange	
INDONESIA	Jakarta Stock Exchange	Main Board
		Development Board
KOREA	Korea Exchange	KSE
		KOSDAQ
MALAYSIA	Malaysia Stock Exchange	Main Board
		Second Board
		MESDAQ
MEXICO	Mexican Stock Exchange	
MOROCCO	Casablanca Stock Exchange	
PERU	Lima Stock Exchange	
PHILIPPINES	Philippine Stock Exchange	Main Board
POLAND	Warsaw Stock Exchange	Main Market
		Parallel Market
RUSSIA (1)	MICEX Stock Exchange	
SOUTH AFRICA	Johannesburg Stock Exchange	Main Board
		AltX
TAIWAN	Taiwan Stock Exchange	
	GreTai Securities Market	
THAILAND	Stock Exchange of Thailand	
	Market for Alternative Investment	
TURKEY	Istanbul Stock Exchange	National Market
	ŭ	Second National Market
		New Economy Market

⁽¹⁾ For a more detailed description of the MSCI universe, please refer to Appendix II

Eligible Markets (Frontier Markets)

Country Name	Stock Exchange	Market Segment
ARGENTINA	Buenos Aires Stock Exchange	
BAHRAIN	Bahrain Stock Exchange	
BANGLADESH	Dhaka Stock Exchange	
BOSNIA HERZEGOVINA (1)	Bania Luka Stock Exchange	
	Sarajevo Stock Exchange	
BOTSWANA (2)	Botswana Stock Exchange	BSE Domestic Equity Market Venture Capital Market
BULGARIA	Bulgarian Stock Exchange	Official Market
CROATIA	Varazdin Stock Exchange	First Quotation
	· ·	Second Quotation
		JDD Quotation
	Zagreb Stock Echange	Official Market
	3	Regular Market
		Public Companies Market
ESTONIA	Tallinn Stock Exchange	Main List
	·	Secondary List
GHANA (2)	Ghana Stock Exchange	First Offical List
S. 11 11 1 (2)	Chana Clock Exchange	Second Offical List
		Third Offical List
JAMAICA (2)	Jamaica Stock Exchange	Third Official Elect
JORDAN	Amman Stock Exchange	
KAZAKHSTAN	Kazakhstan Stock Exchange	
KENYA	Nairobi Stock Exchange	MIMS
KENTA	Nailobi Stock Exchange	AIMS
KUWAIT	Kuwait Stock Exchange	Alivio
LEBANON	Beirut Stock Exchange	Official Market
LITHUANIA	Vilnius Stock Exchange	Main List
LITTOANIA	VIIIIIds Stock Exchange	Secondary List
MAURITIUS	Stock Exchange of Mauritius	Official Market
NIGERIA	Nigeria Stock Exchange	Official Market
OMAN	Muscat Securities Market	
PAKISTAN	Karachi Stock Exchange	
QATAR	Doha Securities Market	
ROMANIA	Bucharest Stock Exchange	Tier 1
ROMANIA	Bucharest Stock Exchange	Tier 2
SERBIA	Belgrade Stock Exchange	Tier 3 Listing A
JENDIA	Delgrade Stock Exchange	Listing A Listing B
		9
SLOVENIA	Liubliana Stock Evahanga	Unregulated Market Official Market
SRI LANKA	Ljubljana Stock Exchange Colombo Stock Exchange	Main Board
ONI LAINNA	Colombo Stock Exchange	Second Board
TRINIDAD AND TOBAGO	Trinidad and Tohaga Stack Eyeksses	First Tier
I MINIDAD AND TODAGO	Trinidad and Tobago Stock Exchange	
TUNICIA	Pouroe de Tunio	Second Tier Primary Market
TUNISIA UKRAINE	Bourse de Tunis	riiiiaiy Warket
UNITED ARAB EMIRATES	PFTS Stock Exchange	
ONLIED AKAR EMIKATES	Abu Dhabi Securities Exchange	
	Dubai Financial Market	
\ /IETNIAAA	NASDAQ Dubai	
VIETNAM	Hanoi Stock Exchange	
	Ho Chi Minh Stock Exchange	
Zimbabwe (3)	Zimbabwe Stock Exchange (Harare)	

⁽¹⁾ Added as stand-alone country at the May 2010 Semi-Annual Index Review

⁽²⁾ Added as stand-alone countries at the November 2008 Semi-Annual Index Review

⁽³⁾ Added as stand-alone countries at the November 2010 Semi-Annual Index Review

Eligible Classes of Securities (Developed Markets)

Country Name	Classes of Securities*
AUSTRALIA	Ordinary shares
7.00110.1217	Preferred shares (1)
	Stapled securities
AUSTRIA	Ordinary shares
	Preferred shares (1)
	Participation certificates
BELGIUM	Ordinary shares
222.5	Preferred shares (1)
CANADA	Ordinary shares
	Units of Income Trusts
	Stapled securities
DENMARK	"A" shares
22	"B" shares
FINLAND	"A" shares
	"B" shares
	"K" shares
FRANCE	Ordinary shares
	Preferred shares (1)
	Certificats d'Investissement
	Certificats Coopératif d'Investissement
GERMANY	Ordinary shares
GERMAN	Preferred shares (1)
GREECE	Ordinary shares
GREECE	Preferred shares (1)
HONG KONG	"A" shares
HONG KONG	"B" shares
IRELAND	
IRELAND	Ordinary shares Units
ISRAEL	Common shares
ISRAEL	Preferred shares (1)
ITALY	()
IIALI	Ordinary shares Preferred shares (1)
	Savings shares
JAPAN	Ordinary shares
NETHERLANDS	•
NETHERLANDS	Ordinary shares Preferred shares (1)
	Certificates
NEW ZEALAND	Ordinary shares
NEW ZEALAND	•
NORWAY	Preferred shares (1) "A" shares
NORWAT	"B" shares
	Primary Capital Certificates
PORTUGAL	Ordinary shares
SINGAPORE	Ordinary shares
SPAIN	Ordinary shares Ordinary shares
SPAIN	•
SWEDEN	Preferred shares (1) "A" shares
SWEDEN	
	"B" shares
	"C" shares
SWITZERI AND	Swedish Depositary Receipts
SWITZERLAND	Registered shares
	Bearer shares
	Participation certificates
LINITED KINODOM	Dividend-right certificates
UNITED KINGDOM	Ordinary shares
1104	Units
USA	Common shares
	Tracking Stock

⁽¹⁾ Preferred shares that exhibit characteristics of equity securities are generally eligible

^{*} GDRs can also be considered in case of low liquidity of the local listing

Eligible Classes of Securities (Emerging Markets)

Country Name	Classes of Securities	
BRAZIL	Ordinary shares	
	Preferred shares (2)	
	Units	
CHILE	Common shares	
	Preferred shares (2)	
CHINA (1)	"B" shares	
	"H" shares	
COLOMBIA	Ordinary shares	
	Preferred shares (2)	
CZECH REPUBLIC	Common shares	
EGYPT	Ordinary shares	
HUNGARY	Common shares	
INDIA	Ordinary shares	
INDONESIA	Ordinary shares	
KOREA	Common shares	
	Preferred shares (2)	
MALAYSIA	Common shares	
MEXICO	Ordinary shares	
	Certificates of Participation	
	Units	
MOROCCO	Ordinary shares	
PERU	Common shares	
	Preferred shares (2)	
	Investment shares	
PHILIPPINES	Common shares	
	Philippine Depositary Receipts	
POLAND	Common shares	
RUSSIA (1)	Common shares	
,	Preferred shares (2)	
	ADRs (3)	
SOUTH AFRICA	Common shares	
	Preferred shares (2)	
	Units	
TAIWAN	Ordinary shares	
	Preferred shares (2)	
THAILAND	Common shares	
	Preferred shares (2)	
TURKEY	Common shares	
1011121	Common ondioo	

⁽¹⁾ For a more detailed description of the MSCI universe, please refer to Appendix II

⁽²⁾ Preferred shares that exhibit characteristics of equity securities are generally eligible

⁽³⁾ Depository Receipts trading in the same time-zone can be eligible in all markets in case of low liquidity of a respective local listing. Exceptionally U.S. listings are eligible for Russia despite being in a different time-zone.

Eligible Classes of Securities (Frontier Markets)

Country Name	Classes of Securities
ARGENTINA	ADRs
BAHRAIN	Ordinary shares
BANGLADESH	Ordinary shares
BOSNIA-HERZEGOVINA (1)	
BOTSWANA (2)	Common shares
BULGARIA	Common shares
	ADRs
	GDRs
CROATIA	Common shares
	Preferred shares (3)
	ADRs
	GDRs
ESTONIA	Common shares
	ADRs
CLIANIA (2)	GDRs
GHANA (2)	Common shares
JAMAICA (2)	Preferred shares (3) Common shares
JAWAICA (2)	Preferred shares (3)
JORDAN	Common shares
KAZAKHSTAN	ADRs
	GDRs
KENYA	Common shares
	Preferred shares (3)
	ADRs
	GDRs
KUWAIT	Ordinary shares
LEBANON	Common shares
	Preferred shares (3)
	ADRs
	GDRs
LITHUANIA	Common shares
	ADRs
	GDRs
MAURITIUS	Common shares
	Preferred shares (3)
	ADRs GDRs
NIGERIA	Common shares
THOLINIT	ADRs
	GDRs
OMAN	Ordinary shares
PAKISTAN	Ordinary shares
QATAR	Ordinary shares
ROMANIA	Common shares
	ADRs
	GDRs
SERBIA	Common shares
	ADRs
OLOVENIA	GDRs
SLOVENIA	Common shares
	Preferred shares (3)
	ADRs GDRs
SRI LANKA	Ordinary shares
OIT LANG	ADRs
	GDRs
TUNISIA	Common shares
	ADRs
	GDRs
TRINIDAD AND TOBAGO	Common shares
UKRAINE	Common shares
	Preferred shares (3)
	ADRs
	GDRs
UNITED ARAB EMIRATES	Ordinary shares
VIETNAM	Common shares
	ADRs CDRs
ZIMBABWE (4)	GDRs Common shares
CIIVIDADVVE (4)	Common shares

⁽¹⁾ Added as stand-alone country at the May 2010 Semi-Annual Index Review

⁽²⁾ Added as stand-alone countries at the November 2008 Semi-Annual Index Review
(3) Preferred shares that exhibit characteristics of equity securities are generally eligible
(4) Added as stand-alone countries at the November 2010 Semi-Annual Index Review

REITs

Companies that have adopted the following REITs or REIT equivalent structures in the countries mentioned below will qualify to be classified in the GICS Industry - Real Estate Investment Trusts (REITs):

- Australia: LPT (Australian Listed Property Trust), A-REIT
- Belgium: SICAFI (Société d'Investissement à Capital Fixe Immobilière)
- Bulgaria, Canada, Germany, Hong Kong, Korea, Taiwan, the UK and the U.S.: REIT (Real Estate Investment Trust)
- France: SIIC (Sociétés d'Investissements Immobiliers Cotées)
- Greece: REIC (Real Estate Investment Company)
- Italy: SIIQ (Societa di investimento immobiliare quotata)
- Japan: J-REIT (Japanese Real Estate Investment Trust)
- Malaysia, Thailand: REIT (Real Estate Investment Trust/Property Trust Funds)
- Netherlands: FBI (Fiscal investment institution/Fiscale Beleggingsinstelling)
- New Zealand: Property Trusts
- Singapore: S-REIT (Singapore Real Estate Investment Trust)
- South Africa: Property Trusts
- Turkey: Gayrimenkul Yatirim Ortakligi

MSCI closely monitors the potential emergence of REIT equivalent structures in other countries and announces when appropriate their consideration as REITs in the Global Industry Classification Standard (GICS).

Canadian Income Trusts

Income trusts in Canada formed under the laws of provinces which have passed limited liability legislation and are not designed to invest in a diversified portfolio of income trusts, securities, and/or funds, will be included in the MSCI Canada Equity Universe and will be subject to the same index eligibility rules applicable to other equity (and equity-like) securities.

Appendix II: Market Classification Framework

The classification of markets is a key input in the process of index construction as it drives the composition of the investment opportunity sets to be represented. The approach used by MSCI aims to reflect the views and practices of the international investment community by striking a balance between a country's economic development and the accessibility of its market while preserving index stability.

The MSCI Market Classification Framework consists of following three criteria: economic development, size and liquidity as well as market accessibility.

In order to be classified in a given investment universe, a country must meet the requirements of all three criteria as described in the table below.

Criteria	Frontier	Emerging	Developed
A Economic Development A.1 Sustainability of economic development	No requirement	No requirement	Country GNI per capita 25% above the World Bank high income threshold* for 3 consecutive years
B Size and Liquidity Requirements B.1 Number of companies meeting the following Standard Index criteria Company size (full market cap) ** Security size (float market cap) ** Security liquidity	2	3	5
	USD 438 mm	USD 876 mm	USD 1752 mm
	USD 28 mm	USD 438 mm	USD 876 mm
	2.5% ATVR	15% ATVR	20% ATVR
C Market Accessibility Criteria C.1 Openness to foreign ownership C.2 Ease of capital inflows / outflows C.3 Efficiency of the operational framework C.4 Stability of the institutional framework	At least some	Significant	Very high
	At least partial	Significant	Very high
	Modest	Good and tested	Very high
	Modest	Modest	Very high

^{*} High income threshold for 2008: GNI per capita of USD 11,906 (World Bank, Atlas method)

The economic development criterion is only used in determining the classification of Developed Markets while that distinction is not relevant between Emerging and Frontier Markets given the very wide variety of development levels within each of these two universes.

The size and liquidity requirements are based on the minimum investability requirements for the MSCI Global Standard Indices. Emerging Markets country indices with fewer than three companies meeting the Emerging Markets size and liquidity requirements for four consecutive Semi-Annual Index Reviews will be reclassified as Frontier Markets.

Market accessibility aims to reflect international investors' experience in investing in a given market and as a result, this criterion includes several sub-criteria. These criteria are generally based on qualitative measures that are reviewed for all markets at least once a year during the MSCI Global Market Accessibility Review.

MSCI regularly reviews the market classification of all countries included in the MSCI Indices to ensure that they remain reflective of the evolution of the different markets. In particular, changes in the

^{**} Minimum in use for the May 2010 Semi-Annual Index Reviews, updated on a semi-annual basis

assessments under the classification framework serve as the basis for determining the markets that will be reviewed for potential market reclassification as part of the Annual Market Classification Review. Every June, MSCI will communicate its conclusions from the discussions with the investment community on the list of countries under review and announce the new list of countries, if any, under review for potential market reclassification in the upcoming cycle.

MSCI Global Investable Market Indices Methodology

| February 2011

Openness to foreign ownership

Investor qualification requirement

Existence of qualifying conditions for international investors. Existence of a level playing field for all international investors.

Foreign ownership limit (FOL) level

Proportion of the market being accessible to non-domestic investors. Foreign room level Proportion of shares still available for non-domestic investors. Existence of a foreign board where non-domestic investors could trade

Equal rights to foreign investors Equal economic and voting rights as well as availability of information in English. Equal rights for minority shareholders.

Ease of capital inflows / outflows

Capital flow restriction level Existence of restriction on inflows and outflows of foreign capital to/from the local stock market (excluding foreign currency exchange

restrictions)

Foreign exchange market liberalization level Existence of a developed onshore and offshore foreign exchange market.

Efficiency of the operational framework

Market entry

Investor registration & account set up Existence/level of complexity of registration requirements for international investors such as Tax IDs as well as ease/complexity for

setting up local accounts (e.g., documents to be provided, approvals required). The time to complete the process includes the

preparation of the documents.

Market organization

Market regulations

Level of advancement of the legal and regulatory framework governing the financial market, the stock exchange and the various other

entities involved in the financial markets, an important weight is assigned to: ease of access (including in English), lack of ambiguity and

prompt enforcement of laws and regulations, as well as consistency over time.

Competitive landscape Existence of anti-competitive clauses restricting investors' access to derived stock exchange information, data and investment products,

including, for example the provision of independently calculated indices or the creation of baskets of securities used in the creation of

Timely disclosure of complete stock market information items (e.g., stock exchange alerts, corporate news, float information, dividend Information flow

information) in English and under reasonable commercial terms.

Market infrastructure

Custody

Clearing and Settlement

Well functioning clearing and settlement system based on international standards including delivery versus payment (DVP), the

absence of pre-funding requirements/practices and the possibility to use overdrafts. Availability of real omnibus structures.

Level of competition amongst local custodian banks as well as the presence of global custodian banks. Existence of a clear and formal

separation between the broker trading account and the investor's custody account,

Registry / Depository Well functioning central registry and central depository.

Trading Level of competition amongst brokers ensuring high quality services (e.g., cost efficient trading, ability to execute grouped trades at the

same price for the various accounts of a fund manager).

Transferability Possibility of off-exchange transactions and "in-kind" transfers.

Existence of a regulatory framework as well as an efficient mechanism allowing extensive use of stock lending. Stock lending

Short selling Existence of a regulatory and practical framework allowing short selling.

Stability of institutional framework Basic institutional principles such as the rule of law and its enforcement as well as the stability of the "free-market" economic system.

Track record of government intervention with regards to foreign investors.

Appendix III: Country Classification of Securities

This appendix outlines the guidelines MSCI uses to determine the country classification of equity securities.

General framework

Each of the securities followed in the MSCI index universe is classified in one and only one country.

The country classification of a security is generally determined by the country of incorporation of the issuing company and the primary listing of the security. This approach determines the country classification of the vast majority of securities.

In the few cases where a company is incorporated in one country while its securities have a primary listing in a different country, additional factors need to be considered to determine the country classification.

Companies may choose to incorporate in a different country than the country of primary listing to benefit from tax, legal, and/or regulatory advantages. These companies often incorporate in countries with limited, if any, public domestic equity markets, such as the Bahamas, Bermuda, British Virgin Islands, Cayman Islands, Channel Islands, Luxembourg, Marshall Islands, Netherlands Antilles, and Panama. In some other cases, companies may seek to benefit from tax, legal and/or regulatory advantages by incorporating in a different country than their country of primary listing where such country of incorporation is one of the countries in the MSCI All Country World Index (ACWI). In both of these cases of special benefit incorporations, MSCI will generally classify the company in the country of the primary listing of its securities.

Companies incorporated outside of the US which have their securities' primary listing in the US may be included in the USA index universe, provided that they file a Form 10-K/10-Q.

Companies incorporated in a European DM country (including Luxembourg) which have their securities' primary listing in a different European DM country are generally classified in the country of primary listing.

Other cases

In the few remaining cases where the general framework proves to be insufficient, an additional analysis may be performed to determine the company's country classification. In such circumstances, MSCI uses a set of rules, the most important of which are:

- The company's primary listing, secondary listings, if any, and the geographic distribution of its shareholder base;
- The geographic distribution of its operations (in terms of assets and production);
- The location of its headquarters; and
- The country in which investors consider the company to be most appropriately classified.

The outcome of that analysis may lead to some companies not being eligible for any MSCI country index if the country of classification resulting from the analysis remains different from the country of listing. This may happen in particular, but not exclusively, for companies incorporated in an EM country and having their only listing in a DM country.

Country specific cases

China, Russia, and Israel have a number of large companies incorporated within them but with securities listed only outside of them. MSCI considers such companies for inclusion in the index universe of the country of incorporation subject to the following:

Israel: The MSCI Israel universe includes companies incorporated in Israel with a listing on either the Tel-Aviv Stock Exchange or a US stock exchange. Please note that this rule was discontinued following the May 2010 Semi-Annual Index Review.

Russia: The MSCI Russia universe includes companies incorporated in Russia with a listing in either Russia, London or New York. Companies with incorporation in a special benefit country, as described above, may also be included in the Russia universe if they have a listing in Russia.

China¹: The MSCI China universe includes companies incorporated in the People's Republic of China (PRC) and listed in the form of B shares on the Shanghai Stock Exchange (in US\$) or Shenzhen Stock Exchange (in HK\$), or H shares on the Hong Kong Stock Exchange (in HK\$).

In addition, the MSCI China universe also includes companies not incorporated in the PRC but listed on the Hong Kong Stock Exchange provided that they meet the following definitions

Red-Chip: the company is (directly or indirectly) controlled by organizations or enterprises that are owned by the state, provinces, or municipalities of the PRC.

P-Chip: the company satisfies the majority of the following conditions:

- The company is controlled by PRC individuals
- The company derives more than 80% of its revenue from PRC China
- The company allocates more than 60% of its assets in PRC China

The MSCI China universe excludes companies which satisfy the above conditions but derive more than 80% of their revenues and profits from the Hong Kong Special Administrative Region. Those companies will be included in the MSCI Hong Kong universe.

Frontier Markets: The MSCI Frontier Markets ex GCC universe includes companies incorporated in a Frontier Market with a listing in either the local market, London or New York. Companies with incorporation in a special benefit country, as described above, may also be included in the Frontier

On an ongoing basis, country classification reviews for securities in Hong Kong and China are conducted annually and changes, if any, are implemented at November SAIRs.

¹The amended guidelines for the classification of securities in the MSCI China universe will be effective as follows:

⁻ for existing constituents, as of the close of May 30, 2008 to coincide with the May 2008 Semi-Annual Index Review.

⁻ for potential index additions following a corporate event, with immediate effect.

Markets ex GCC universe if they have a listing in a Frontier Market.

Change of Incorporation

In the event that a company that is already classified in one of the countries in the MSCI All Country World Index (ACWI) changes its incorporation to another country, it generally will remain in the initial country of classification. However, it may be re-classified if the company's geographical profile fundamentally differs following the reincorporation.

A change in the country classification of a company generally is implemented at a SAIR, except if the change is the result of a corporate event. In that case the company may be reclassified simultaneously with the change in country of incorporation or at a QIR following the corporate event.

If a decision is made to re-classify the company after the change in country of classification an announcement will be sent out as per the MSCI announcement policy. No announcement will be sent if the company will not be re-classified.

When MSCI changes a company's country classification, the company's equity securities are not automatically included in the index of the new country-classification even if the company was a constituent of its original country's index. The company and it securities would have to be eligible in all respects in the index of the new country.

Review and Maintenance

MSCI periodically reviews the country classification of companies not classified into their country of incorporation.

Country of Coverage of Companies not Eligible for Inclusion in the MSCI Global Investable Market Indices

MSCI defines the country of coverage of companies not eligible for the MSCI Global Investable Market Indices (GIMI), as per the general framework of the country classification of securities (Appendix III of the GIMI Methodology book), by applying four rules:

- Rule 1: Country of incorporation is driven by tax, legal and/or regulatory advantages; The company has strong linkage to its country of primary listing.
 - Country of coverage = Country of primary listing
- Rule 2: Country of incorporation is driven by tax, legal and/or regulatory advantages; The company has no strong linkage to its country of primary listing; The company's history, operations and investor perception lead to a country covered by MSCI.
 - Country of coverage = Country covered by MSCI
- Rule 3: Country of incorporation is a country not covered by MSCI and is not driven by tax, legal and/or regulatory advantages.
 - Country of coverage = Country of primary listing
- Rule 4: Country of incorporation is a country covered by MSCI; The company has no strong linkage to its country of primary listing.
 - Country of coverage = Country covered by MSCI

The following table provides the list of the securities not eligible for the MSCI GIMI with their respective country of coverage.

MSCI GIMI Ineligible Securities

				Country of Primary	MSCI Country of	
No	Security Name	Bloomberg Ticker	Sedol	Listing	Coverage	Rule
1	OIL SEARCH	OSH AU Equity	6657604	AU	Australia	3
2	CHINA YUCHAI INT'L N(USD	CYD UN Equity	2186191	US	China	4
3	SEASPAN CORP N	SSW UN Equity	B0GNP30	US	China	4
4	TOTAL GABON	EC FP Equity	4309781	FR	France	3
5	L'OCCITANE INTERNATIONAL	973 HK Equity	B3PG229	НК	France	2
6	DAIRY FARM INT'L (USD)	DFI SP Equity	6180274	SG	Hong Kong	2
7	HONGKONG LAND (USD)	HKL SP Equity	6434915	SG	Hong Kong	2
8	JARDINE MATHESON (USD)	JM SP Equity	6472119	SG	Hong Kong	2
9	JARDINE STRATEGIC (USD)	JS SP Equity	6472960	SG	Hong Kong	2
10	MANDARIN ORIENTAL (USD)	MAND SP Equity	6560713	SG	Hong Kong	2
11	CHECK POINT SOFTWARE	CHKP UW Equity	2181334	US	Israel	4
12	NATUZZI ADR	NTZ UN Equity	2459075	US	Italy	4
13	EFES BREWERIES INTL GDR	EBID LI Equity	B02ZC39	GB	Russia	2
14	EURASIA DRILLING	EDCL LI Equity	B289L09	GB	Russia	2
15	EVRAZ GROUP GDR	EVR LI Equity	B08V9B8	GB	Russia	2
16	MAIL.RU GDR	MAIL LI Equity	B53NQB3	GB	Russia	2
17	UNITED COMPANY RUSAL	486 HK Equity	B5BCW81	нк	Russia	2
18	VIMPELCOM ADR	VIP US Equity	B62HR76	US	Russia	2
19	X5 RETAIL GROUP GDR(USD)	FIVE LI Equity	В07Т3Т9	GB	Russia	2
20	ALCON	ACL UN Equity	2852395	US	United States	1
21	AMDOCS	DOX UN Equity	2256908	US	United States	3
22	GLOBAL SOURCES	GSOL UW Equity	2576521	US	United States	1
23	VELCRO INDUSTRIES	VELC UR Equity	2413446	US	United States	1

Data as of November 2010

Appendix IV: Free Float Definition and Estimation Guidelines

MSCI calculates the free float-adjusted market capitalization of each security in the equity index universe. The process of free float-adjusting market capitalization involves:

- Defining and estimating the free float available to foreign investors for each security, using MSCI's
 definition of free float.
- Assigning a free float-adjustment factor to each security (Foreign Inclusion Factor or FIF).
- Calculating the free float-adjusted market capitalization of each security.

The free float-adjusted market capitalization is used to calculate the weights of the securities in the indices.

Defining and Estimating Free Float

MSCI's estimation of free float is based solely on publicly available shareholder information. For each security, all available shareholdings are considered where public data is available, regardless of the size of the shareholding. MSCI may consult with analysts, other industry experts and official company contacts, particularly where disclosure standards or data quality make the estimation of free float difficult.

MSCI defines the free float of a security as the proportion of shares outstanding that is deemed to be available for purchase in the public equity markets by international investors. In practice, limitations on the investment opportunities available to international institutional investors include:

- Strategic and other non-free float shareholdings: Stakes held by private or public shareholders
 whose investment objectives or other characteristics suggest that those holdings are not likely to be
 available in the market. In practice, disclosure requirements generally do not permit a clear
 determination of these investment objectives. Therefore, MSCI primarily classifies shareholdings
 as free float or non-free float based on a categorization of investor types into non-strategic and
 strategic respectively.
- Limits on share ownership for foreign investors: Limits on the proportion of a security's share capital that is authorized for purchase by non-domestic investors. Where they exist, these foreign share-ownership limits are set by law, government regulations, company by-laws and other authoritative statements.
- Other foreign investment restrictions: Investment restrictions, other than those described above, which materially limit the ability of international investors to freely invest in a particular equity market, sector or security. There is typically no simple way to account for these limitations in a benchmark, as these restrictions tend to be more subtle and complex, and may affect different market participants in different ways.

Classification of Shareholder Types

STRATEGIC SHAREHO	OLDER TYPES (NON-FREE FLOAT)		
Governments	Shareholdings owned by governments and affiliated entities are generally classified as non-free float.		
Companies	Shares owned by companies. This includes treasury shares owned by the company itself. ¹		
Banks	Shareholdings by banks are considered as strategic, excluding shareholdings held in trust on behalf of third parties that are deemed to be non-strategic. (Shareholding by trust banks in Japan are considered non-strategic).		
Principal officers and board members	Shares owned by the company's principal officers or members of the company's board of directors, including shares owned by individuals or families that are related to or closely affiliated with the company's principal officers, members of the company's board of directors, or founding members deemed to be insiders.		
STRATEGIC SHAREHO	OLDER TYPES (NON-FREE FLOAT)		
Employees	Shares of the employing companies, held by both officers and non-officers, which are held in a variety of ways including plans sponsored by the employer for the purpose of retirement and savings plans, incentive compensation programs and other deferred and employee pension funds.		

¹ For most countries, treasury shares are included in the determination of the total shares outstanding which is used in the calculation of the indices, and therefore MSCI takes them into account in its calculation of free float. In other countries where treasury shares are excluded from the determination of the total shares outstanding, they are accordingly not taken into consideration for the free float calculation.

NON-STRATEGIC SHA	REHOLDER TYPES (FREE FLOAT)
Individuals	Shares owned by individuals, excluding shares owned by individuals or families that are related to or closely affiliated with the company's principal officers or members of the company's board of directors or founding members deemed to be insiders, and, also excluding those shareholdings held by individuals, the significant size of which suggests that they are strategic in nature.
Investment funds, mutual funds and unit trusts	Shares owned in investment funds, mutual funds and unit trusts, including shares owned in passively-managed funds.
Security brokers	Non-strategic interests held by broker-dealers (e.g., trades in the process of settlement, holdings in the process of being transferred, as part of underwriting activity, etc.), unless held within the same group or the nature of holding is deemed strategic.
Pension funds	Shares owned in employee pension funds, excluding shares of the employing company, its subsidiaries or affiliates.
Insurance companies	In principle, all stakes held by insurance companies are part of free float. For exceptions to this general principle, please refer to the additional discussion on insurance companies presented below.
Social security funds	Shares owned in social security funds, unless the fund's management is deemed to exert influence over the management of the company.

In the event that the above categories do not appropriately capture the nature of a specific shareholding, its classification as free float or non-free float will be determined based on a more extensive analysis.

Special Cases

The following guidelines will be applied in analyzing the special cases set forth below:

- Nominees or trustees: Shareholdings registered in the name of a nominee or trustee are classified
 as strategic or non-strategic based on an analysis of who the ultimate beneficial owner of the
 shares is, according to the shareholder types described above.
- Government agencies and government-related investment funds: Shareholdings of government agencies and government-related investment funds are classified based on an analysis of the objective of the investment and the extent of government involvement in managing the companies.
- Insurance companies: Shareholdings by insurance companies are considered as non-free float,

when analysis shows that these holdings are unlikely to be made available as free float in the market. This analysis typically looks at the nature of the insurance business in each country, a company's business practices with its group-related or other companies, and the regulatory environment in the country, including fiscal incentives. These factors, individually or combined, could restrict the insurance company's shareholdings from being made freely available in the stock market. Therefore, the treatment of stakes held by insurance companies may differ from country to country. Because of the structure of equity ownership and the importance of financial alliances for the control of companies in some countries, insurance companies' stakes in other companies may be treated as strategic. This is the case in France, Germany, Italy and Japan, where stakes above 2% (France, Germany, and Italy) and above 5% (Japan) are treated as strategic.

- Depositary Receipts: Shares that are deposited to back the issuance of Depositary receipts such
 as ADRs and GDRs are classified as non-strategic, unless it is established that a specific stake held
 in Depositary receipts is strategic in nature.
- Shares with "loyalty" incentives: In a public offering, special incentives are sometimes provided to retail investors and are subject to a minimum holding period. These shares will not be considered as part of the free float during the minimum holding period if the incentives are deemed to be material. In general, a conditional share bonus in a ratio of 1 to 5 (or an equivalent price discount of 1/6th), or more, will be considered as material.
- Lock-up periods: Any shares that are subject to lock-up periods will be considered as non-free float during the lock-up period. At the end of the lock-up period, these shares will be classified as strategic or non-strategic based on the nature of the shareholder.

Foreign Ownership Limits (FOLs)

For the determination of the FOLs, the following guidelines are used:

- For companies that impose ownership restrictions for non-European Union investors, such restrictions are fully taken into account in the calculation of the FOL.
- Regulatory requirements governing the ownership of shares by foreign investors in the country where the security is included.
- In countries where companies are allowed to issue depositary receipts such as ADRs or GDRs as
 an exception to the outstanding foreign ownership restrictions, the FOL calculation includes the
 percentage represented by the depositary receipts.
- Similarly, if a company exceptionally permits certain foreign shareholders to own shares in excess
 of the maximum stated in the company's by-laws and the exception is publicly disclosed, this is
 taken into account in the calculation of the FOL.
- When a company's foreign ownership restriction is defined as a proportion of the company's total share capital and the company has multiple-listed share classes with no specific limit set for any one class, MSCI applies the company's FOL equally to each of the company's listed share classes.
- When a company's foreign ownership restriction is defined as a proportion of the company's total share capital and the company has multiple share classes but only one is listed, MSCI calculates the

FOL by applying the total shares available to foreign investors (after taking into consideration foreign non-free float shareholdings of non-listed shares, if any) on the listed shares only.

Example:					
Calculating Foreign Ownership Limit (FOLs)					
	<u>Listed</u>	Non-Listed	<u>Total</u>		
Number of shares outstanding Foreign non-free float shareholdings	500	500 100	1,000 100		
Foreign ownership limit applied to the company	= 40%				
Foreign Ownership Limit (FOL) applied to listed shares = $((0.40*1,000) - 100)/500$					
	= 0.60				

Calculation of Free Float

Securities Not Subject to Foreign Ownership Limits (FOLs)

For securities not subject to FOLs, the free float of a security is estimated as its total number of shares outstanding less shareholdings classified as non-free float.

Non-Free Float Shareholdin	ngs (%) =	Number of Shares Classified as Non-Free Float divided by the Total Number of Shares
Free Float (%)	=	100% minus Non-Free Float Shareholdings (%)

Securities Subject to FOLs

For securities subject to FOLs, the estimated free float available to foreign investors is equal to the lesser of:

- Estimate of free float, as defined above.
- FOL adjusted for non-free float stakes held by foreign investors.

Free Float for Foreign Investors (%) = Lower of:

- 100% minus Non-Free Float Shareholdings, including Domestic and Foreign Shareholdings
- FOL minus Foreign Non-Free Float Shareholdings

Assigning a Free Float-Adjustment Factor

MSCI free float-adjusts the market capitalization of each security using an adjustment factor referred to as the Foreign Inclusion Factor (FIF).

Securities with Free Float Greater Than 15% and Not Subject to FOLs

For securities with free float greater than 15%, the FIF is equal to the estimated free float, rounded up to the closest 5%.

Securities with Free Float Less than 15% and Not Subject to FOLs

For securities with free float less than 15%, the FIF is equal to the estimated free float, rounded to the closest 1%.

Securities Subject to FOLs

For securities subject to FOLs, the FIF is equal to the lesser of:

- Estimated free float available to foreign investors,
 - Rounded up to the closest 5%, if the free float is greater than 15%.
 - Rounded to the closest 1%, if the free float is less than 15%.
- FOL rounded to the closest 1%.

Securities Affected by Other Foreign Investment Restrictions

In the case where other foreign investment restrictions exist, which materially limit the ability of international investors to freely invest in a particular equity market, sector or security, a Limited Investability Factor (LIF) may be applied to insure that the investability objectives of the MSCI Indices can be achieved.

There is typically no simple way to account for these types of investability limitations in a benchmark, as they tend to be subtle and complex, and may affect different market participants in different ways.

For example, such restrictions may involve a complex process of investor validation and qualification, restrictions on funds transfer, individual investment quota limits and various complex administrative requirements. While instituted at a country level these restrictions may have different consequences depending on the characteristics of the investor, including legal status, size of assets under management or date of application.

In the case of individual companies with Foreign Ownership Limits, it may happen that the maximum ownership by non-national investors is reached while depositary receipts may continue to be available to foreign investors. In such cases, the depositary receipts typically trade at a persistent premium relative to the domestic shares, highlighting the difficulties for international investors to replicate the security's weight in the index.

Therefore, where deemed necessary, a LIF will be determined and applied based on an extensive, case-by-case analysis. The application of this LIF permits a more accurate comparison of constituent markets and securities that have more complex and subtle restrictions on the investment process to markets and securities where investment limitations can be appropriately reflected in their standard FIFs.

In cases where MSCI applies a LIF, the free float adjusted for limited investability is defined as the product of the available free float for foreign investors and the LIF.

Free Float-Adjusted for Limited Investability = Free Float for Foreign Investors times the LIF

Therefore, for securities subject to other foreign investment restrictions, the Foreign Inclusion Factor is equal to the lesser of:

- Estimated free float-adjusted for limited investability,
 - Rounded up to the closest 5%, if the free float-adjusted for limited investability is greater than 15%.
 - Rounded to the closest 1%, if the free float-adjusted for limited investability is less than 15%.
- FOL rounded to the closest 1%.

Foreign Room

For a security that is subject to a Foreign Ownership Limit (FOL), in determining eligibility for index inclusion and in determining an affected constituent's weight in an index, MSCI will additionally take into consideration the proportion of shares still available to foreign investors relative to the maximum allowed (referred to as "foreign room"). Securities with less than 25% foreign room are typically not eligible for index inclusion. However, current constituent securities for which there is less than 25% foreign room may remain in the index. Current constituent securities for which there is no foreign room left may remain in the index, but their weight may be reduced by the application of a Limited Investability Factor (LIF).

Calculating the Free Float-Adjusted Market Capitalization

The free float-adjusted market capitalization of a security is calculated as the product of the FIF and the security's full market capitalization.

Free Float-Adjusted Market Capitalization = FIF times the Security's Full Market Capitalization

The following examples illustrate the calculation of the free float-adjusted market capitalization of securities with and without FOLs.

Example: <u>Calculating Free Float-Adjusted Market Capitalization:</u> <u>Securities Not Subject to FOLs</u>				
	Company A	Company B		
Total number of shares outstanding	10,000,000	10,000,000		
Number of shares classified as non-free float	4,300,000	8,760,000		
Non-free float shareholding (%)	43.0%	87.6%		
Free float (%)	57.0%	12.4%		
Foreign Inclusion Factor (FIF)	0.60	0.12		
Market price (\$)	500	500		
Full market capitalization (\$ mm)	5,000	5,000		
Free float-adjusted market capitalization (\$ mm)	3,000	600		
, ,	•			
· - · · · ·				

Example:						
Calculating Free Float-Adjusted Market Capitalization:						
Securities Subject to FOLs	· · · · · · · · · · · · · · · · · · ·					
·						
	Company C	Company D	Company E			
Total number of shares outstanding	10,000,000	10,000,000	10,000,000			
All shares classified as non-free float	8,760,000	4,000,000	4,000,000			
- those held by foreign investors as strategic	1,000,000	1,000,000	-			
Total non-free float shareholdings (%)	87.6	40.0	40.0			
Free float (%)	12.4	60.0	60.0			
Foreign ownership limit (%)	33.3	33.3	33.3			
Foreign strategic shareholding (%)	10.0	10.0	0.0			
Foreign ownership limit less the foreign						
strategic shareholding (%)	23.3	23.3	33.3			
Foreign Inclusion Factor (FIF)	0.12	0.25	0.33			
Market price (\$)	500	500	500			
Full market capitalization (\$ mm)	5,000	5,000	5,000			
Free float-adjusted market capitalization (\$ mm)	600	1,250	1,650			

Treatment of Non-Voting Depositary Receipts in Thailand

As part of the Capital Market Development Plan, the Securities and Exchange Commission of Thailand set up Non-Voting Depositary Receipts (NVDRs) to improve the investability of the Thai capital market. NVDRs are depositary receipts issued by the Thai NVDR Company Limited, a subsidiary of the Stock

Exchange of Thailand (SET) and backed by shares listed on the SET. NVDRs entitle their holders to all financial benefits of the underlying shares, except voting rights.

Foreign ownership limits that apply to common shares do not apply to NVDRs, and therefore the NVDR scheme may allow foreign investors to own a greater percentage of shares than the foreign ownership limit of certain companies. NVDRs are traded as local shares and as such, investors can buy and sell them through the local price counter.

MSCI will consider increasing the weight of companies that are existing constituents of the MSCI Thailand Index, that also have sizeable NVDRs. Sizeable NVDRs are defined as those representing at least 5 per cent of the existing constituent's total outstanding company number of shares and must represent at least the minimum size for addition in Thailand as defined in <u>Appendix IX: Minimum Market-Relative Liquidity Requirements for the Standard Index</u>.

MSCI will recognize NVDRs as securities based on the local price. The calculation of Foreign Ownership Limit (FOL) and Foreign Inclusion Factor (FIF) will differ in the following scenarios:

Existing Constituent Included with the Local Price

When an existing constituent of the MSCI Standard Thailand Index is included with the local price, MSCI includes the portion of NVDRs issued at the time of the review in the calculation of the Foreign Ownership Limit (FOL), for the existing constituents.

The Foreign Inclusion Factor (FIF) is equal to the lesser of:

- Estimated free float available to foreign investors, where the FOL used in the calculation follows the same definition described above:
 - Rounded up to the closest 5%, if the free float is greater than 15%,
 - Rounded to the closest 1%, if the free float is less than 15%.
- FOL rounded to the closest 1%, where the FOL is calculated as the sum of the foreign
 ownership limits as defined in the company's bylaws or regulations rounded to the closest 1%
 and NVDRs in issue as a proportion of total outstanding company number of shares rounded
 to the closest 1%.

Existing Constituent Included with the Foreign Price

When an existing constituent of the MSCI Standard Thailand Index is included with the foreign price, MSCI will account for the NVDRs in the Index separately as securities based on the local price while maintaining the existing constituent with the foreign price. The Foreign Inclusion Factor (FIF) of the local price security is equal to the portion of NVDRs issued at the time of the review rounded to the closest 1%:

As FIF changes related to NVDR reviews are applied in the indices on a semi-annual basis, the review of inclusions or removals of NVDRs occurs on a semi-annual basis to coincide with the May and November SAIRs.

Example:			
Calculating Foreign Inclusion Factor (FIF) and	Foreign Ownership	Limit (FOL)	for an Existing
Constituent included with the Local Price in the MSC		, ,	- C
	Company A	Сотрапу В	Company C
Total number of shares outstanding	10,000,000	10,000,000	10,000,000
All shares classified as non-free float	4,000,000	4,000,000	4,000,000
- those held by foreign investors as strategic	1,000,000	-	100,000
Total non-free float shareholdings (%)	40.0	40.0	40.0
Free float (%)	60.0	60.0	60.0
Foreign ownership limit as defined by the company (%)	33.3	33.3	33.3
Percentage of NVDRs issued	20.0	20.0	20.0
Foreign Ownership Limit (%)	53.3	53.3	53.3
Foreign strategic shareholding (%)	10.0	_	1.0
Foreign Ownership Limit less the foreign			
strategic shareholding (%)	43.3	53.3	52.3
Foreign Inclusion Factor (FIF)	0.45	0.53	0.52
Market price (\$)	500	500	500
Full market capitalization (\$mm)	5,000	5,000	5,000
Free-float adjusted market capitalization (\$mm)	2,250	2,650	2,650

Appendix V: Global Industry Classification Standard (GICS)

Introduction

The Global Industry Classification Standard (GICS) was developed by MSCI in collaboration with Standard & Poor's (S&P) to provide an efficient, detailed and flexible tool for use in the investment process. It is designed to respond to the global financial community's need for a global, accurate, complete and widely accepted approach to defining industries and classifying securities by industry. Its universal approach to industry classification aims to improve transparency and efficiency in the investment process.


Key Features of the GICS

The key features of the GICS are that it is:

- Universal: the classification applies to companies globally.
- Accurate: the structure precisely reflects the state of industries in the equity investment universe.
- Flexible: the classification consists of four levels of analysis, ranging from the most general to the most specialized sub-industry.
- Evolutionary: annual reviews are conducted to ensure that the classification remains fully representative of the universe.

To provide the level of precision critical in the investment process, the GICS is designed with four levels of classifications:

The Global Industry Classification Standard (GICS)



The GICS has 10 sector classifications:

- Energy
- Materials
- Industrials
- Consumer Discretionary
- Consumer Staples
- Health Care
- Financials

- Information Technology
- Telecommunication Services
- Utilities.

Philosophy and Objectives of the GICS

The way in which securities are classified into asset classes forms the basis of many important investment decisions. The relative merits of each security are judged primarily within these asset classes, and investment decisions are taken within this framework.

Approaches to Industry Classification Schemes

While grouping securities by country and regions is relatively straightforward, classifications by industries are more difficult. There are many approaches to developing industry classification schemes, some of which are discussed below.

At one extreme is the purely statistical approach, which is solely financial market-based and backward looking, using past returns. Aggregations are formed around correlation, often yielding non-intuitive groupings that are dissimilar across countries and regions. Another approach attempts to define a priori financial market-oriented groups or themes, such as cyclical, interest rate sensitive, etc. The difficulty, however, lies in finding widely accepted and relatively stable definitions for these themes.

Two other approaches begin with an economic perspective on companies. The first focuses on a production orientation while the other adopts a market or demand orientation in company analysis. The production-oriented approach was effective in the past in its analysis of the microstructure of industries from the producers' standpoint. For instance, it segregated goods and services on the premise that it was a different set of companies that provided each to consumers. As the structure of the global economy evolved, limitations of this approach became increasingly obvious. The ever-increasing share of discretionary income brought about by economic development, emergence of the service era, and the availability and accessibility of information with the advent of new communication technology has moved the emphasis from producers to consumers.

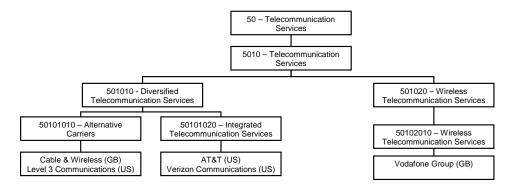
The GICS: Market Demand-Oriented

The Global Industry Classification Standard is designed to be market demand-oriented in its analysis and classification of companies. For example, drawing the line between goods and services is becoming increasingly arbitrary as they are now commonly sold together. This distinction between goods and services is replaced by adopting the more market-oriented sectors of "Consumer Discretionary" and "Consumer Staples", which group goods and services sub-industries. In addition, the creation of large stand-alone sectors such as Health Care, Information Technology and Telecommunication Services accurately represents industries that provide significant value to the consumer in today's global and integrated economy. This further contributes to a more uniform distribution of weights among the 10 sectors.

GICS Company Classification

The GICS is used to assign each company to a sub-industry according to its principal business activity. Since the GICS is strictly hierarchical, a company can only belong to one grouping at each of the four levels.

An Illustration of the GICS - Telecommunication Services Sector:



Classification by Revenue

In order to provide an accurate, complete and long-term view of the global investment universe, a company's revenues often provide a more stable and precise reflection of its activities than earnings. Furthermore, industrial and geographical breakdowns of revenues are more commonly available than earnings broken down the same way for most companies. Nevertheless, company valuations are more closely related to earnings than revenues. Therefore, earnings remain an important secondary consideration in a company's industry classification.

General Guidelines for Classification

The primary source of information used to classify securities is a company's annual reports and accounts. Other sources include brokers' reports and other published research literature. As a general rule, a company is classified in the sub-industry whose definition most closely describes the business activities that generate at least 60% of the company's revenues.

Example: Nokia (FI)

2006 Results	Mobile Phones	Multimedia	Enterprise Solutions	Networks
Revenues	60%	19%	3%	18%
Earnings	75%	24%	0%	15%

Classified as:

GICS Level	GICS Code	Code Description
Sector	45	Information Technology
Industry Group	4520	Technology Hardware & Equipment
Industry	452010	Communications Equipment
Sub-Industry	45201020	Communications Equipment

However, a company engaged in two or more substantially different business activities, none of which contribute 60% or more of revenues, is classified in the sub-industry that provides the majority of both the company's revenues and earnings. When no sub-industry provides the majority of both the company's revenues and earnings, the classification will be determined based on further research and analysis. In addition, a company significantly diversified across three or more sectors, none of which contributes the majority of revenues or earnings, is classified either in the Industrial Conglomerates sub-industry (Industrial Sector) or in the Multi-Sector Holdings sub-industry (Financials Sector).

Example: General Electric (US)

2006 Results	Infrastructure	Industrial	Healthcare	NBC Universal	Commercial Finance	Consumer Finance
Revenues	30%	21%	10%	10%	15%	14%
Earnings	34%	10%	12%	11%	19%	13%

Classified as:

GICS Level	GICS Code	Code Description
Sector	20	Industrials
Industry Group	2010	Capital Goods
Industry	201050	Industrial Conglomerates
Sub-Industry	20105010	Industrial Conglomerates

In the case of a new issue, the classification will be determined based primarily on the description of the company's activities and pro forma results as given in the prospectus.

Review of Sub-Industry Classification

A company's sub-industry classification will be reviewed either when a significant corporate restructuring occurs or when a new annual report is available. In order to provide a stable sub-industry classification, when reviewing a company's classification, changes will be minimized in the sub-industry classification to the extent possible by disregarding temporary fluctuations in the results of a company's different activities. In the event that the above guidelines should not appropriately capture a particular company's business activity, its classification will be determined based on more extensive analysis.

MSCI Global Investable Market Indices Methodology

| February 2011

GICS (Global Industry Classification Standard) Effective after close of business (US, EST) Friday August 29, 2008

Sector	Ind us	try G roup	In dustry		Sub-Ind us	
10 Energy	1010	Energy	101010	Energy Equipment & Services	10101010	Oil & Gas Drilling
					10101020	Oil & Gas Equipment & Services
			101020	Oil, Gas & Consumable Fuels	10102010	Integrated Oil & Gas
					10102020	Oil & Gas Exploration & Production
					10102030	Oil & Gas Refining & Marketing
					10102040	Oil & Gas Storage & Transportation
					10102050	Coal & Consumable Fuels
15 Materials	1510	Materials	151010	Chemicals	15101010	Commodity Chemicals
					15101020	Di versified Chemicals
					15101030	Fertil izers & Agricultural Chemicals
					15101040	Industrial Gases
					15101050	Specialty Chemicals
				Construction Materials	15102010	Construction Materials
			151030	Containers & Packaging	15103010	Metal & Glass Containers
					15103020	Paper Packaging
			151040	Metals & Mining	15104010	Al uminum
					15104020	Diversified Metals & Mining
					15104030	Gold
					15104040	Precious Metals & Minerals
					15104050	Steel
			151050	Paper & Forest Products	15105010	Forest Products
					15105020	Paper Products
20 Industrials	2010	Capital Goods	201010	Aerospace & Defense	20101010	Aerospace & Defense
			201020	Building Products	20102010	Building Products
			201030	Construction & Engineering	20103010	Construction & Engineering
			201040	El ectrical E quipment	20104010	Electrical Components & Equipment
					20104020	Heavy Electrical Equipment
			201050	Industrial Conglomerates	20105010	Industrial Conglomerates
			201060	Machinery	20106010	Construction & Farm Machinery & Heavy Trucks
			201070	Trading Companies & Distable	20106020 20107010	Industrial Machinery
	2020	Commercial & Professional Services		Trading Companies & Distributors	2010/010	Trading Companies & Distributors Commercial Printing
	2020	Commercia & Professional Services	202010	Commercial Services & Supplies	20201010	Commercial Printing
					20201050	Environmental & Facilities Services
					20201050	Office Services &Supplies
					20201070	Diversified Support Services
					20201080	Security & Alarm Services
			202020	Profession al Services	20202010	Human Resource & Employment Services
					20202020	Research & Consulting Services
	2030	Transportation	203010	Air Freight & Logistics	20301010	Air Freight & Logistics
		•	203020	Airlines	20302010	Airlines
			203030	Marine	20303010	Marine
			203040	Road & Rail	20304010	Railroads
					20304020	Trucking
			203050	Transportation Infrastructure	20305010	Airport Services
					20305020	Highways & Railtracks
					20305030	Marine Ports & Services
25 Consumer Discretionary	2510	Automobiles & Components	251010	Auto Components	25101010	Auto Parts & Equipment
					25101020	Tires & Rubber
			251020	Automobiles	25102010	Automobile Manufacturers
					25102020	Motorcyd e Manufacturers
	2520	Consumer Durables & Apparel	252010	Household Durables	25201010	Consumer Electronics
					25201020	Home Furnishings
					25201030	Hom ebui Iding
					25201040	Household Appliances
					25201050	Housewares & Specialties
			252020	Leisure Equipment & Products	25202010	Leisure Products
					25202020	Photographic Products
			252030	Textiles, Apparel & Luxury Goods	25203010	Apparel, Accessories & LuxuryGoods
					25203020	Footwear
					25203030	Textiles
	2530	Consumer Services	253010	Hotels, Restaurants & Leisure	25301010	Casinos & Gaming
					25301020	Hotels, Resorts & Cruise Lines
					25301030	Lei sure Facilities
				Diversified Consumer Services	25301040	Restaurants
			052000	Diversined Consumer Services	25302010	Education Services
			253020			Specialized Consumer Sources
	25.5	Madia			25302020	Specialized Consumer Services
	2540	Media	253020 254010	Media	25401010	Advertising
	2540	Media			25401010 25401020	Advertising Broadcasting
	2540	Media			25401010 25401020 25401025	Advertising Broadcasting Cable & Satellite
	2540	Media			25401010 25401020 25401025 25401030	Advetising Broadcasting Cable & Satellite Movies & Entertainment
			254010	Media	25401010 25401020 25401025 25401030 25401040	Advetising Proadcasting Cable & Szellite Movies & Entertainment Publi shing
		Media Retailing	254010 255010	Media Distributors	25401 010 25401 020 25401 025 25401 030 25401 040 25501 010	Advetising Broadcasting Cable & Satellite Movies & Entertainment Publishing Distributors
			254010	Media	25401010 25401020 25401025 25401030 25401040 25501010 25502010	Advetising Broadcasting Cable & Satellite Movies & Entertainment Publi shing Distributors Catalog Retail
			254010 255010 255020	Media Distributors Internet & Catalog Retail	25401010 25401020 25401025 25401030 25401040 25501010 25502010 25502020	Advetising Broadcasting Cable & Satellite Movies & Entertainment Publi shing Distributors Catalog Retail Internet Retail
			254010 255010	Media Distributors	25401010 25401020 25401025 25401030 25401040 25501010 25502010 25502020 25503010	Advetising Broadcasting Cable & Satellite Movies & Entertainment Publi shing Distributors Catalog Retail Internet Retail
			254010 255010 255020 255030	Media Distri butors Internet & Catalog Retail Mulf line Retail	25401010 25401020 25401025 25401030 25401040 25501010 25502010 25502020 25503010 25503020	Advetising Broadcasting Cable & Satellite Movies & Entertainment Publi shing Di stributors Catalog Retail Internet Retail Department Stores General Merchandise Stores
			254010 255010 255020 255030	Media Distributors Internet & Catalog Retail	25401010 25401020 25401025 25401030 25401040 25501010 25502010 25502020 25503010 25503020 25504010	Advetising Broadcasting Cable & Satellite Movies & Entertainment Publishing Distributors Catalog Retail Internet Retail Department Stores Apparel Retail
			254010 255010 255020 255030	Media Distri butors Internet & Catalog Retail Mulf line Retail	25401010 25401020 25401025 25401040 25501010 25502010 25502020 25503010 25503010 25503020 25504010 25504020	Advetising Proadcasting Cable & Saellite Movies & Entertainment Publi shing Di stributors Catalog Retail Internet Retail Department Stores General Merchandise Stores Apparel Retail Computer & Electronics Retail
			254010 255010 255020 255030	Media Distri butors Internet & Catalog Retail Mulf line Retail	25401010 25401020 25401025 25401030 25401040 25502010 25502010 25502020 25502020 25504010 25504010 25504020 25504020	Advetising Broadcasting Cable & Satellite Movies & Entertainment Publi shing Distributors Catalog Retail Internet Retail Department Stores General Merchandise Stores Apparel Retail Computer & Electronics Retail Home Improvement Retail
			254010 255010 255020 255030	Media Distri butors Internet & Catalog Retail Mulf line Retail	25401 010 25401 020 25401 025 25401 025 25401 030 25501 010 25502010 25502010 25503020 25504010 25504020 25504030 25504040	Advetising Broadcasting Cable & Satellite Movies & Entertainment Publishing Distributors Catalog Retail Internet Retail Department Stores General Morchandise Stores Apparel Retail Computer & Electronics Retail Home Improvement Retail Specially Stores
			254010 255010 255020 255030	Media Distri butors Internet & Catalog Retail Mulf line Retail	25401010 25401020 25401025 25401030 25401040 25502010 25502010 25502020 25502020 25504010 25504010 25504020 25504020	Advetising Broadcasting Cable & Satellite Movies & Entertainment Publi shing Distributors Catalog Retail Internet Retail Department Stores General Merchandise Stores Apparel Retail Computer & Electronics Retail Home Improvement Retail

MSCI Global Investable Market Indices Methodology | February 2011

O Consumer Staples	3010	Food & Staples Retailing	301010	Food & Staples Retailing	30101010	Drug Retail
					30101020	Food Distributors
					30101030	Food Retail
					30101040	Hypermarkets & Super Centers
	3020	Food, Beverage & Tobacco	302010	Beverages	30201010	Brewers
					30201020 30201030	Distillers & Vintners Soft Drinks
			200000	Food Brodune		
			302020	Food Products	30202010 30202030	Agricul tural Products Packaged Foods & Meats
			302030	Tobacco	30203010	Tobacco
	3030	Household & Personal Products		Household Products	30301010	Household Products
	0000	Todomona a Faconari Todado		Personal Products	30302010	Personal Products
35 Health Care	3510	Health Care Equipment & Services	351010	Health Care Equipment & Supplies	35101010	Health Care Equipment
55 Health Care	3510	nearth Care Equipment & Services	331010	Health Care Equipment & Supplies	35101010	Health Care Supplies
			351020	Health Care Providers & Services	35102010	Health Care Distributors
			331020	Treating are Froviders at Serwices	35102015	Health Care Services
					35102020	Health Care Facilities
					35102030	Managed Health Care
			351030	Health Care Technology	35103010	Health Care Technology
	3520	Pharmaœuticals, Biotechnology & Lif		Biotechnol ogy	35201010	Biotechnology
		Sciences				
			352020	Pharmaceuticals	35202010	Pharmaœuticals
			352030	Life Sciences Tools & Services	35203010	Life Sciences Tools & Services
0 Financials	4010	Banks	401010	Commercial Banks	40101010	Di versified Banks
					40101015	Regional Banks
				Thrifts & Mortgage Finance	40102010	Thrifts & Mortgage Finance
	4020	Di versified Financials	402010	Diversified Financial Services	40201020	Other Diversified Financial Services
					40201030	Multi-Sector Holdings
			400000	Consumer Finance	40201040 40202010	Specialized Finance Consumer Finance
				Consumer Finance Capital Markets	40202010	Consumer Finance Asset Management & Custody Banks
			402030	Capital Markets	40203010	Asset Management & Custody Banks Investment Banking & Brokerage
					40203030	Diversified Capital Markets
	4030	Insurance	403010	Insurance	40301010	Insurance Brokers
	4030	mouraice	40010	and and	40301010	Life & Health Insurance
					40301030	Multi-li ne Insurance
					40301040	Property & Casualty Insurance
					40301050	Reinsurance
	4040	RealEstate	404020	Real Estate Investment Trusts (REITs)	40402010	Di versified R EIT's
					40402020	Industrial REIT's
					40402030	Mortgage REIT's
					40402040	Office R EIT's
					40402050	Residential R EIT's
					40402060	Retail R EIT's
					40402070	Specialized REIT's
			404030	Real Estate Management & Development	40403010	Diversified Real Estate Activities
				Development	40403020	Real Estate Operating Companies
					40403030	Real Estate Development
					40403040	Real Estate Services
15 Information Technology	4510	Software & Services	451010	Internet Software & Services	45101010	Internet Software & Services
				IT Services	45102010	IT Consulting & Other Services
					45102020	Data Processing & Outsourced Services
				Software		Annalisation Officers
			451030		45103010	Application Software
			451030		45103020	Systems Software
					45103020 45103030	Systems Software Home Entertainment Software
	4520	TechnologyHardware & Equipment	452010	Communi cations Equipment	45103020 45103030 45201020	Systems Software Home Entertainment Software Communications Equipment
	4520	TechnologyHardware & Equipment	452010		45103020 45103030 45201020 45202010	Systems Software Home Entertainment Software Communications Equi pment Computer Hardware
	4520	TechnologyHardware & Equipment	452010 452020	Communications Equipment Computers & Peripherals	45103020 45103030 45201020 45202010 45202020	Sjøtems Software Hom e Entertainment Software Communicas ons Equi pment Com puter Hardware Computer Storage & Peripherals
	4520	TechnologyHardware & Equipment	452010	Communications Equipment Computers & Peripherals Electronic Equipment, Instruments &	45103020 45103030 45201020 45202010	Systems Software Home Entertainment Software Communications Equi pment Computer Hardware
	4520	TechnologyHardware & Equipment	452010 452020	Communications Equipment Computers & Peripherals	45103020 45103030 45201020 45202010 45202020 45203010	Sjøtems Software Home Entertainment Software Communications Equipment Computer Hadware Computer Stardware Computer Storage & Peripherals Electronic Equipment & Instruments
	4520	TechnologyHardware & Equipment	452010 452020	Communications Equipment Computers & Peripherals Electronic Equipment, Instruments &	45103020 45103030 45201020 45202010 45202020 45203010 45203015	Sjetems Software Home Entertainment Software Communications Equipment Computer Hardware Computer Sorage & Peripherals Electronic Equipment & Instruments
	4520	TechnologyHardware & Equipment	452010 452020	Communications Equipment Computers & Peripherals Electronic Equipment, Instruments &	45103020 45103030 45201020 45202010 45202020 45203010 45203015 45203020	Systems Software Home Entertainment Software Communications Equipment Computer Hardware Computer Storage & Peripherals Electronic Equipment & Instruments Electronic Components Electronic Manufacturing Services
	4520	TechnologyHardware & Equipment	452010 452020 452030	Communications Equipment Computers & Peripherals Electronic Equipment, Instruments &	45103020 45103030 45201020 45202010 45202020 45203010 45203015	Sjetems Software Home Entertainment Software Communications Equipment Computer Hardware Computer Sorage & Peripherals Electronic Equipment & Instruments
			452010 452020 452030 452040	Communications Equipment Computers & Peripherals Electronic Equipment, Instruments & Components Office Electronics	4510020 4510030 45201020 45202010 45202020 45203010 45203015 45203020 45203030 45204010	Systems Software Home Entertainment Software Communications Equipment Computer Hardware Computer Storage & Peripherals Electronic Equipment & Instruments Electronic Components Electronic Manufacturing Services Technology Distributors Office Electronics
		TechnologyHardware & Equipment Semiconductors & Semiconductor Equipment	452010 452020 452030	Communications E quipment Computers & Peripherals Electronic E quipment, Instruments & Components	45103020 45103030 45201020 45202010 45202020 45203010 45203015 45203020 45203030	Sjetems Software Home Entertainment Software Communications Equipment Computer Hardware Computer Storage & Peripherals Electronic Equipment & Instruments Electronic Components Electronic Manufacturing Services Technology Distributors
		Semiconductors & Semiconductor	452010 452020 452030 452040	Communications Equipment Computers & Peripherals Electronic Equipment, Instruments & Components Office Electronics Semi-conductors & Semi-conductor	45103020 45103030 45201020 45202010 45202020 45203010 45203015 45203030 45204010 45301010	Sjetems Software Home Entertainment Software Communications Equipment Computer Hardware Computer Storage & Peripheral's Electronic Equipment & Instruments Electronic Components Electronic Manufacturing Services Technology Distributors Office Electronics Semiconductor Equipment
O Toboomiss as la	4530	Semiconductors & Semiconductor Equipment	452010 452020 452030 452040 452040 453010	Communications E quipment Computers & Peri pherals Electronic E quipment, Instruments & Components Office Electronics Semi-conductors & Semi-conductor Equi pment	45103020 4510303 45201020 45202010 45202020 45203010 45203030 45203030 45204010 45301010	Sjetems Software Home Entertainment Software Communications Equipment Computer Storage & Peripherals Electronic Equipment & Instruments Electronic Components Electronic Manufacturing Services Technology Distributors Office Electronics Semiconductor Equipment Semiconductors
	4530	Semiconductors & Semiconductor	452010 452020 452030 452040 452040 453010	Communications E quipment Computers & Peripherals Electronic E quipment, Instruments & Components Office Electronics Semi-conductors & Semi-conductor Equipment Diversified Telecommunication	45103020 45103030 45201020 45202010 45202020 45203010 45203015 45203030 45204010 45301010	Sjetems Software Home Entertainment Software Communications Equipment Computer Hardware Computer Storage & Peripheral's Electronic Equipment & Instruments Electronic Components Electronic Manufacturing Services Technology Distributors Office Electronics Semiconductor Equipment
50 Telecommunication Services	4530	Semiconductors & Semiconductor Equipment	452010 452020 452030 452040 452040 453010	Communications E quipment Computers & Peri pherals Electronic E quipment, Instruments & Components Office Electronics Semi-conductors & Semi-conductor Equi pment	45103020 45103030 45201020 45202010 45202010 45203010 45203015 45203020 45203030 45204010 45301010	Sjetems Software Home Entertainment Software Communications Equipment Computer Hardware Computer Storage & Peripherals Electronic Equipment & Instruments Electronic Components Electronic Manufacturing Services Technology Distributors Office Electronics Semiconductor Equipment Semiconductors Alternative Cartiers
	4530	Semiconductors & Semiconductor Equipment	452010 452020 452030 452040 453010	Communications Equipment Computers & Peripherals Electronic Equipment, Instruments & Components Office Electronics Semiconductors & Semiconductor Equipment Diversified Telecommunication Services	45103020 45103030 4520020 45202010 45202020 45203010 45203015 45203030 45204010 45301010 45301020 50101010	Systems Software Home Entertrainment Software Communications Equipment Computer Hardware Computer Sorage & Peripherals Electronic Equipment & Instruments Electronic Equipment & Instruments Electronic Manufacturing Services Technol ogy Distributors Office Electronics Semiconductor Equipment Semiconductors Alternative Carties Integrated Telecommunication Services
	4530	Semiconductors & Semiconductor Equipment	452010 452020 452030 452040 453010	Communications E quipment Computers & Peripherals Electronic E quipment, Instruments & Components Office Electronics Semi-conductors & Semi-conductor Equipment Diversified Telecommunication	45103020 45103030 4520020 45202010 45202020 45203010 45203015 45203030 45204010 45301010 45301020 50101010	Sjetems Software Home Entertainment Software Communications Equipment Computer Hardware Computer Storage & Peripherals Electronic Equipment & Instruments Electronic Components Electronic Manufacturing Services Technology Distributors Office Electronics Semiconductor Equipment Semiconductors Alternative Cartiers
Services	4530	Semiconductors & Semiconductor Equipment Telecommunication Services	452010 452020 452030 452040 453010 501010	Communications Equipment Computers & Peripherals Electronic Equipment, Instruments & Components Office Electronics Semi-conductors & Semi-conductor Equipment Diversified Telecommunication Services Wireless Telecommunication Services	4510020 4510030 4520020 4520010 4520020 4520010 45200010 45200010 45200010 4520030 4520030 4520030 4520010 45301010 50101020 50101020 50100010	Systems Software Home Entertainment Software Communications Equipment Computer Hardware Computer Storage & Peripheral's Electronic Equipment & Instruments Electronic Components Electronic Manufacturing Services Technology Distributors Office Electronics Semiconductor Equipment Semiconductors Alternative Carriers Integrated Telecommunication Services Wirdless Telecommunication Services Wirdless Telecommunication Services
Services	4530	Semiconductors & Semiconductor Equipment	452010 452020 452030 452040 453010 501010 501020	Communications Equipment Computers & Peripherals Electronic Equipment, Instruments & Components Office Electronics Semiconductors & Semiconductor Equipment Diversified Telecommunication Services Wireless Telecommunication Services Electric Utilies	4510020 4510030 4520020 45202010 45202020 4520010 45200010 45200010 45200010 45200010 45300100 453001010 50101010 50101020 501001010	Systems Software Home Entertainment Software Communications Equipment Computer Hardware Computer Hardware Computer Sorage & Peripherals Electronic Equipment & Instruments Electronic Equipment & Instruments Electronic Manufacturing Services Technol ogy Distributors Office Electronics Semiconductor Equipment Semiconductors Alternative Cardies Integrated Telecommunication Services Wirdless Telecommunication Services Electric Utilities
Services	4530	Semiconductors & Semiconductor Equipment Telecommunication Services	452010 452020 452030 452040 453010 501010 501020	Communications Equipment Computers & Peripherals Electronic Equipment, Instruments & Components Office Electronics Semi-conductors & Semi-conductor Equipment Diversified Telecommunication Services Wireless Telecommunication Services Electric Utilities Electric Utilities	4510020 4510030 4520020 4520010 4520020 4520010 4520020 4520010 4520030 4520030 4520030 4520010 45301010 55101010 551001010 551001010 551001010 551001010	Systems Software Home Entertainment Software Communications Equipment Computer Hardware Computer Hardware Computer Storage & Peripheral's Electronic Equipment & Instruments Electronic Components Electronic Components Electronic Manufacturing Services Technology Distributors Office Electronics Semiconductor Equipment Semiconductors Alternative Caraless Integrated Telecommunication Services Wirdless Telecommunication Services Wirdless Telecommunication Services Electric Utilities Gas Utilities Gas Utilities
Services	4530	Semiconductors & Semiconductor Equipment Telecommunication Services	452010 452020 452030 452040 453010 501010 501020 551030 551030	Communications Equipment Computers & Peripherals Electronic Equipment, Instruments & Components Office Electronics Semiconductors & Semiconductor Equipment Diversified Telecommunication Services Wireless Telecommunication Services Electric Utilities Gas Utilities Multi-Utilities	4510020 4510030 45201020 4520010 4520020 4520010 4520020 45200010 4520020 4520020 4520030 4520010 45301010 45301020 50101010 50101010 5510010 5510010	Systems Software Home Entertainment Software Communications Equipment Computer Hardware Computer Hardware Computer Sorage & Peripherals Electronic Equipment & Instruments Electronic Components Electronic Manufacturing Services Technology Distributors Office Electronics Semiconductor Equipment Semiconductors Alternative Carriers Integrated Telecommunication Services Wirdless Telecommunication Services Electric Utilities Cas Utilities Cas Utilities Cas Utilities
50 Telecommunication Services 55 Utilities	4530	Semiconductors & Semiconductor Equipment Telecommunication Services	452010 452020 452030 452040 453010 501010 501020 551030 551030	Communications Equipment Computers & Peripherals Electronic Equipment, Instruments & Components Office Electronics Semi-conductors & Semi-conductor Equipment Diversified Telecommunication Services Wireless Telecommunication Services Electric Utilities Electric Utilities	4510020 4510030 4520020 4520010 4520020 4520010 4520020 4520010 4520030 4520030 4520030 4520010 45301010 55101010 551001010 551001010 551001010 551001010	Systems Software Home Entertainment Software Communications Equipment Computer Hardware Computer Hardware Computer Storage & Peripheral's Electronic Equipment & Instruments Electronic Components Electronic Components Electronic Manufacturing Services Technology Distributors Office Electronics Semiconductor Equipment Semiconductors Alternative Carriers Integrated Telecommunication Services Wirdless Telecommunication Services Wirdless Telecommunication Services Electric Utilities Gas Utilities Gas Utilities

GICS Structure Review Frequency

MSCI and Standard & Poor's are committed to ensuring that the GICS structure remains relevant and up-to-date. This is accomplished through an annual review of the structure. This review includes a detailed internal analysis to develop a proposal for potential structural changes and public request for comments and in-depth client consultations with various market participants as a means of obtaining feedback on proposed structural changes.

Appendix VI: Price Source for Securities

For a full updated list of prices used in MSCI's end of day index calculations by country, please refer to the MSCI Index Calculation Methodology that can be found at www.mscibarra.com/products/indices/stdindex/methodology.html.

In certain countries significant foreign ownership limits exist for certain companies and/or industries. When the FOL is reached in these countries, foreign investors may trade with each other in an organized local market, frequently at a price higher than that available to domestic investors. As a result, there may be separate domestic and foreign board quotations.

MSCI regularly monitors the relative liquidity and foreign ownership availability of constituents with separate domestic and foreign board quotations to determine whether prices for these constituents should reflect the domestic or foreign board quotations. This review occurs on a quarterly basis to coincide with the Quarterly Index Review.

Israel and Russia

Similarly to other markets, in order to determine the most appropriate price source for the MSCI Russia index constituents the frequency of trading, 12 month and 3 month ATVRs are considered as described in Sections 2.2.3 and 3.1.2.3. However, the eligible universes for Russia include alternative listings, trading in the US despite being in the different time-zone. For more details on the country classification of securities please refer to Appendix III.

Markets open on Saturday and/or Sunday

In the event that a security is not traded on a Monday but was traded on the previous Saturday and/or Sunday, the security will have the latter price carried forward to the Monday.

Appendix VII: Policy Regarding Trading Suspensions During Index Reviews

Policy Regarding Trading Suspensions for Individual Securities During Index Reviews

MSCI will postpone the implementation of index review changes for the Standard Index constituents when the affected securities are suspended on the day prior to the effective implementation date of the Index Review. The postponed index review changes will be implemented two days after the securities resume trading.

Policy Regarding Market Closures During Index Reviews

For both Quarterly Index Reviews and SAIRs, the following principles apply in case of market closures on the day of implementation. As a reminder, the effective implementation date for QIR is as of the close of the last business day of February and August. The effective implementation date for the SAIR is as of the close of the last business day of May and November.

Market Closures Due to Scheduled Stock Market Holidays

When a given stock market is closed on the scheduled implementation date due to stock market holiday, the change will be effective on the next business day, using the price of the previous business day's close.

Unexpected Full Trading Day Market Closures

In the event that the primary stock market in a country fails to open for trading and remains closed for the entire trading day on the implementation date of the review due to an unexpected market closure, MSCI will postpone the implementation of the additions to and deletions from the MSCI All Countries World Index (ACWI), as well as the changes in FIF and NOS with a combined impact on the country index of at least 50bp, resulting from the Semi-Annual or Quarterly Index Review of the MSCI Global Investable Market Indices for that specific country index. MSCI will implement the above changes as a result of the Semi-Annual or Quarterly Index Review for that country as of the close of the first business day (Monday to Friday) that the specific market reopens for trading and closing prices are available. In the event of unexpected closures of stock markets in more than one country, MSCI will evaluate the situation and may apply a different policy.

For smaller countries, however, in the event of unexpected market closures, MSCI reserves the right to implement the Semi-Annual or Quarterly Index Review using the closing price of the last day the market was open.

Unexpected Market Closures of Less Than Full Trading Day

The trading suspensions of less than one full trading day will not trigger any postponement of the implementation of the Semi-Annual or Quarterly Index Review of the MSCI Global Investable Market Indices.

Market Outage during the Trading Day

In the event that a market is affected by an outage during the trading day on the effective implementation date, MSCI will determine its pricing policy for the relevant country on a case-by-case basis. In making its decision, MSCI will take into consideration a number of factors, including the time and duration of the outage, information on the outage provided by the specific stock exchange, and other relevant market information.

MSCI will communicate all decisions taken with respect to market outages during the day through the regular client communication channels as well as via Reuters (Pages MSCIA and following) and Bloomberg (MSCN).

MSCI will change the implementation date for Index Reviews if markets cumulatively constituting more than 20% of the MSCI All Country World Index market capitalization are expected to be either closed or experience low liquidity on that day.

Appendix VIII: Updating the Global Minimum Size References and Ranges

As markets evolve due to events and price performance, the Global Minimum Size Reference and ranges are calculated on a daily basis using the following general principles.

General Principles for Updating the Global Minimum Size References and Ranges

- The Investable Market Index Global Minimum Size Reference for Developed Markets is the full company market capitalization of the company at the same rank that determined the Investable Market Index Global Minimum Size Reference at the previous SAIR as long as the cumulative free float-adjusted market capitalization coverage of the existing DM Investable Equity Universe at that rank is between 99% and 99.25%. If the coverage at that rank is not between 99% and 99.25%, the rank is reset to the first company that reaches a cumulative free float-adjusted representation of not less than 99% (if below) or not more than 99.25% (if above) and the Global Minimum Size Reference is recalculated.
- The Standard Index Global Minimum Size Reference for Developed Markets is the full company market capitalization of the company ranked at the same rank that determined the Standard Index Global Minimum Size Reference at the previous SAIR as long as the cumulative free float-adjusted market capitalization coverage of the existing DM Investable Equity Universe at that rank is between 85 and 87%. If the coverage at that rank is not between 85% and 87%, the rank is reset to that company that reaches a cumulative free float-adjusted representation of not less than 85% (if below) or not more than 87% (if above) and the Global Minimum Size Reference is calculated.
- The Large Cap Index Global Minimum Size Reference for Developed Markets is the full company market cap of the company ranked at the same rank that determined the Large Cap Index Global Minimum Size Reference at the previous SAIR as long as the cumulative free float-adjusted market capitalization coverage of the existing DM Investable Equity Universe at that rank is between 70 and 72%. If the coverage at that rank is not between 70% and 72%, the rank is reset to that company that reaches a cumulative free float-adjusted representation of not less than 70% (if below) or not more than 72% (if above) and the Global Minimum Size Reference is recalculated.
- For **Emerging Markets** the Global Minimum Size Reference for each size-segment is set at half of the USD Global Minimum Size Reference for Developed Markets.

Using the rank of the company that determined the Global Minimum Size Reference at the previous SAIR - within acceptable representation ranges - is aimed at providing more stable Global Minimum Size References, compared to an approach that focuses on a targeted percentile coverage.

The existing DM Equity Investable Universe is used to keep the Global Minimum Size Reference up to date on a daily basis and at Quarterly Index Reviews. For SAIRs, the fully updated DM Equity Investable Universe is used.

Example: At the previous SAIR of the Standard Indices, the Global Minimum Size Reference was determined to be USD 3.95 billion and reflected the market capitalization of the 1700th company in the DM Equity Investable Universe with a cumulative free float-adjusted market coverage of 85% at that rank. In the current SAIR, the market capitalization of the 1700th company is chosen as the pro forma Global Minimum Size Reference. If the



MSCI Global Investable Market Indices Methodology | February 2011

cumulative free float-adjusted market capitalization coverage of the 1700 companies is between 85 – 87% of the DM Equity Investable Universe, the full market capitalization of the 1700th company will be used as the new Global Minimum Size Reference. If, however, the cumulative free float-adjusted market capitalization of the DM Equity Investable Universe is 88%, then the rank of the company determining the Global Minimum Size Reference is reset. In this case, suppose the top 1600 companies cumulatively cover 87% of the free float-adjusted market capitalization, then the market capitalization of the 1600th company is the new Global Minimum Size Reference for the DM Standard Indices. At the next SAIR, the full market capitalization of the 1600th company will be the pro forma Global Minimum Size Reference.

Appendix IX: Minimum Market-Relative Liquidity Requirements for the Standard Index

The Market-Relative Liquidity Requirement for inclusion in the Standard Index is derived as follows:

- Companies are first sorted in descending order by full market capitalization and the cumulative free float-adjusted market capitalization coverage is calculated.
- The universe of large and mid cap companies is defined when 85% of the free float-adjusted market capitalization coverage of the Market Investable Equity Universe is achieved.
- The securities within this universe are then sorted by descending order of 12-month ATVR.
- The 12-month ATVR at the 98th percentile of this sorted universe is noted.
- The Market-Relative Liquidity Requirement is then defined as 90% of that 12-month ATVR level, subject to:
 - o A minimum of 20% 12-month ATVR in Developed Markets and 15% 12-month ATVR in Emerging Markets
 - o A maximum of 50% 12-month ATVR in both Developed and Emerging Markets

This Market-Relative Liquidity Requirement is periodically updated and published at the time of the SAIR.

The 12-month ATVR thresholds for the November 2010 Semi-Annual Index Review are shown below.¹

Minimum Market-Relative Liquidity Requirements for the Standard Index

Developed Markets

Country	Minimum ATVR
AUSTRALIA	50.00%
CANADA	31.87%
EUROPE	29.25%
HONG KONG	24.85%
ISRAEL	50.00%
JAPAN	42.22%
NEW ZEALAND	20.00%
SINGAPORE	38.92%
USA	26.78%

Stand-Alone Markets

	Minimum
Country	ATVR
China A	50.00%

Emerging Markets

	Minimum
Country	ATVR
BRAZIL	50.00%
CHILE	15.92%
CHINA	50.00%
COLOMBIA	15.77%
CZECH REPUBLIC	50.00%
EGYPT	21.28%
HUNGARY	50.00%
INDIA	45.52%
INDONESIA	16.92%
KOREA	27.43%
MALAYSIA	15.00%
MEXICO	29.38%
MOROCCO	15.00%
PERU	50.00%
PHILIPPINES	15.00%
POLAND	24.95%
RUSSIA	45.24%
SOUTH AFRICA	42.35%
TAIWAN	41.26%
THAILAND	50.00%
TURKEY	36.61%

¹ The ATVR values used in the regular Index Reviews are not rounded.

Appendix X: MSCI Frontier Markets Indices Country Classification

The table below provides the country classification in terms of minimum size and liquidity that MSCI uses as basis for the construction and maintenance of the MSCI Frontier Markets Indices.

•	ATVR 2	.5%	ATVR 5%	ATVR 15%
				Kuwait
Lauran Carretniaa			Nigeria	
Larger Countries				Qatar
				United Arab Emirates
	Bahrain	Ukraine	Bulgaria	Argentina
	Bosnia-Herzegovina	Zimbabwe	Estonia	Bangladesh
	Botswana		Kazakhstan	Oman
	Ghana		Kenya	Pakistan
	Jamaica		Slovenia	Romania
Smaller Countries	Lebanon		Croatia	Vietnam
	Serbia		Mauritius	
	Sri Lanka		Lithuania	
	Trinidad & Tobago		Tunisia	
	_		Jordan	

The categorization is reviewed semi-annually during the May and November Semi-Annual Index Reviews. Bosnia Herzegovina has been added as a stand-alone country index at the May 2010 Semi-Annual Index Review. Simultaneously, Bangladesh has moved from the 2.5% ATVR bracket to the 15% ATVR category.

Appendix XI: Transition

MSCI transitioned the current Standard Index, the Small Cap Index and all indices derived from the Standard Index to the Global Investable Market Indices methodology described in this book at the end of May 2008.

All indices that are constructed with the Standard Indices as their basis, such as the GDP-weighted indices, 10/40 Indices and other custom indices, High Dividend Yield Indices, the MSCI Global Value and Growth Indices, etc., continued to be derived from the Standard Indices throughout the transition.

The transition of the MSCI Standard and the MSCI Small Cap Indices to the MSCI Global Investable Market Indices methodology occurred in two phases. The first phase occurred as of the close of November 30, 2007 and the second phase occurred as of the close of May 30, 2008.

All indices derived from the MSCI Standard Indices followed the two phase transition except the MSCI Euro and Pan Euro Indices which were transitioned in one phase in November 2007.

The transition was synchronized for all markets and composites.



During the transition period, MSCI was producing the MSCI Provisional Standard and Provisional Small Cap Indices to assist investors in understanding the changes that would have occurred if the Global Investable Market Indices methodology had been immediately implemented in the current MSCI Standard and Small Cap Indices. The Provisional Indices also provided increased flexibility to current investors who wished to transition to the Global Investable Market Indices methodology on their own schedule.

The Provisional Standard and Provisional Small Cap Indices and the new Size-Segment and Style Indices that were created based on this methodology were official MSCI indices and, as such, could be used for a variety of purposes, including as the basis for new investment mandates and for investment vehicles such as passive mutual funds, exchange traded funds and listed and over-the-counter derivative contracts.

Provisional Indices

Provisional Indices, together with the constituents, could be used by clients who wished to measure their performance against such indices, ahead of MSCI's official implementation schedule. The Provisional Indices and the new Size-Segment and Style Indices were maintained according to the index maintenance principles of the Global Investable Market Indices methodology.

Deriving the Size-Segment Indices at Initial Construction of the Provisional Indices

In the initial construction of the Provisional Size-Segment Indices, the Segment Number of Companies in each size-segment and the Market Size-Segment Cutoffs was determined as described in section 2 of this methodology book. However, with a view to reducing transition turnover and ongoing turnover, the following additional rules were used at initial construction:

- The Standard Indices targeted market coverage and size integrity as described in <u>Sub-section 2.3.3</u>: <u>Determining the Market Size-Segment Cutoffs and Associated Segment Number of Companies</u> using the 85% ± 5% Market Segment Coverage Range, and specifically aiming at reaching 85%, when possible. However, a Global Minimum Size Range of 0.5 times to 1.05 times the Global Minimum Size Reference, rather than 0.5 times to 1.15, was used for initial construction to limit turnover during the transition, as long as market coverage did not exceed 90%.
- The buffer zones used in maintaining the MSCI Global Investable Market Indices at Semi-Annual Index Reviews were fully populated at initial construction with companies from the current Standard and Small Cap Indices, in order to minimize turnover during the transition. If a company was represented in both the Standard and the Small Cap Index, it was evaluated using the eligibility requirements of the Standard Index only. For details on the application of buffer zones in the assignment of companies to size-segments, please see Sub-section 3.1.5.1: Using Buffer Zones to Manage the Migration of Companies between Size-Segment Indices.
- At initial construction the Market Size-Segment Cutoffs and associated Segment Number of Companies of the Investable Market Segment were derived by including all companies equal to or larger than the Global Minimum Size Reference for this segment.

Publication of Provisional Indices

In preparation for the transition, as of the close of May 3, 2007, the list of pro forma index constituents under the Global Investable Market Indices methodology for the Provisional MSCI Standard and Small Cap Indices in each market and for all Provisional Indices derived from the Standard indices were made available to clients. The Provisional Indices started with a base level of 1000 as of the close of May 31, 2007. All Global Investable Market Indices, including the Provisional Standard and Provisional Small Cap Indices, were calculated as of June 1, 2007 and published daily as of the close of June 5, 2007.

After the May 2008 SAIR, the Provisional Standard and Provisional Small Cap Indices were discontinued.

Reflecting Constituent Changes in the Standard Indices at the Transition Points

In the first phase of the transition in November 2007:

- After the Provisional Standard Indices were rebalanced as per the SAIR, they were compared to the relevant Standard Indices.
- All companies that were in the Provisional Standard Index but not in the corresponding Standard
 Index were added to the Standard Index at half of their free float-adjusted market capitalization, and
 all companies that were not in the Provisional Standard Index but in the corresponding Standard
 Index were retained in the Standard Index but at only half of their free float-adjusted market
 capitalization.

In the second and final phase in May 2008:

- The Provisional Standard Indices were rebalanced.
- Any and all differences between the rebalanced Provisional Standard Index and the Standard Index were fully implemented in the Standard Indices.

The transition of the Small Cap Indices were synchronized with the transition of the Standard Indices, following the same timeline and approach.

MSCI Global Investable Market Indices Methodology | February 2011

Index Inclusion Factors were used to manage the indices throughout the transition.

The table below provides some examples of Index Inclusion Factors for companies through the phases of the transition. The index market capitalization of securities was determined as Index Inclusion Factor*FIF*Security Full Market Capitalization.

		Pha	ise I	Pha	se II
	Current Index Inclusion Flag	Provisional Proforma Index Inclusion Flag (November 30, 2007)	Standard Proforma Inclusion Factor (November 30, 2007)	Provisiona Proforma Index Inclusion Flag (May 30, 2008)	
Existing Constituents					
Company A	1	1	1	1	1
Company B	1	0	0.5	0	0
Company C	1	0	0.5	1	1
Company D	1	1	1	0	0
New Constituents					
Company E	0	1	0.5	1	1
Company F	0	1	0.5	0	0
Company G	0	0	0	1	1

For example, say companies A, B, C and D were current constituents of the Standard Index. Company A continued as a constituent of the Standard Index under the Global Investable Market Indices methodology. It had an Index Inclusion Factor of 1 throughout the transition. Company B was not eligible for inclusion in the Standard Index under the Global Investable Market Indices methodology. So, in the first phase, it was marked for removal from the Standard Index and an Index Inclusion Factor of 0.5 was applied to it. In the second phase the Index Inclusion Factor went to 0 indicating removal of the company from the Standard Index. Company C was also identified for removal from the Standard Index and had an Index Inclusion factor of 0.5 in the first phase. But when evaluated at phase 2, it became eligible for inclusion and the Index Inclusion Factor was changed to 1 for the second phase. Company D was retained in the Standard Index when evaluated in the first phase and carried an Index Inclusion Factor of 1 for that phase. But in phase 2, it was no longer eligible for inclusion in the Standard Index and, hence its Index Inclusion Factor was changed to 0.0.

Companies E, F, and G were new constituents that were eligible for inclusion under the Global Investable Market Indices methodology. Company E remained eligible for inclusion to the Standard Index throughout the transition and had an Index Inclusion Factor of 0.5 in the first phase and 1 in the second phase. Company F, was identified as an addition in the first phase, but at the second phase it was no longer eligible for inclusion. Its Index Inclusion Factor of 0.5 in the first phase was therefore changed to 0 in the second phase. Company G was not eligible for inclusion in the first phase and carried an Index Inclusion Factor of 0. But in the second phase, it became eligible for inclusion and its Index Inclusion Factor was reset to 1, indicating full inclusion in the Standard Index.

Index Reviews and Treatment of On-Going Market Events During the Transition Period

During the transition period, from May 4, 2007 through May 30, 2008, MSCI was maintaining its schedule of regular index reviews for its Standard and Small Cap Index series. The Provisional Indices and Size-Segment Indices were maintained according to the index maintenance principles of the Global Investable Market Indices methodology.

To minimize changes not related to the transition, all changes in the Standard Indices were coordinated with the Provisional Indices. Only very significant changes in the equity markets and constituents were reflected during the Quarterly Index Reviews for the existing Standard and Small Cap Indices. All new additions of companies to the Provisional Standard Indices resulting from IPOs and the August 2007 and February 2008 QIRs were also included in the Standard Indices at their full free float-adjusted market capitalization.

Ongoing Event Related Changes

Effective from March 29, 2007 and throughout the transition, the ongoing maintenance of the Standard and Small Cap Indices was made with a view to minimize potential reverse turnover in the indices.

Effective May 4, 2007 all and only securities newly added to the Provisional Standard and Small Cap Indices as a result of ongoing maintenance of corporate events could be added to the Standard and to the Small Cap Indices, respectively. Before May 31, 2007 these were additions to the list of pro-forma constituents of the Provisional Standard and Provisional Small Cap Indices.

May 2007 Annual Full Country Index Review of the Standard Indices and Semi-Annual Index Review of the Small Cap Index

The changes resulting from the May 2007 Annual Full Country Index Review of the existing Standard Indices were announced on May 3, 2007, earlier than its normal announcement schedule, to coincide with the availability of the pro-forma list of constituents of the MSCI Global Investable Market Indices. Further, in order to minimize reverse turnover, the May 2007 Annual Full Country Index Review for the Standard Indices used the same Global Minimum Size Requirement and other investability requirements that were applied in the construction and maintenance of the Provisional Standard Indices. Only securities that were constituents of the Provisional Standard Indices were added to the Standard Indices to bring the Industry Group representation closer to 85%, if necessary. If an Industry Group was over represented, only companies not included in the Provisional Standard Indices were deleted.

The current Small Cap Indices continued to target securities of companies in the full market capitalization range of USD 200–1,500 million that defines the small cap universe under the current Small Cap Index methodology. The changes resulting from the May 2007 SAIR of the current Small Cap Indices were made available on May 3, 2007, along with the final pro forma list of constituents of the MSCI Global Investable Market Indices. In order to minimize reverse

turnover, the May 2007 SAIR for the Small Cap Indices used the same Global Minimum Size Requirement and other investability screens that were applied in the construction and maintenance of the Provisional Small Cap Indices. Only securities that were constituents of the Provisional Small Cap Indices were added to the Small Cap Indices to bring the Industry Group representation closer to 40%, if necessary. Potential deletion of a security from the Small Cap Indices due to excessive industry group representation was considered only if it was not a constituent of the Provisional Small Cap Indices.

August 2007 Quarterly Index Review

In August 2007, the first QIR for the Provisional Standard and Provisional Small Cap Indices was conducted under the principles of the Global Investable Market Indices methodology. Newly eligible companies that were included in the Provisional Standard Indices as a result of the August 2007 QIR were also added to the existing Standard Indices as of the close of August 31, 2007. The migration of companies between the Provisional Standard and Provisional Small Cap Indices was also reflected in the Standard and Small Cap Indices.

November 2007 Semi-Annual Index Review

The changes in the Standard and Small Cap Indices during the November 2007 Index Review were determined in two steps:

- Identification of the changes resulting from the regular Semi-Annual Index Review and;
- Identification of the additional changes resulting from the first phase of the transition to the Global Investable Market Indices Methodology.

In the first step, MSCI performed the regular Semi-Annual Index Review of the Standard and Small Cap Indices under the principles of the Global Investable Market Indices Methodology, meaning that all changes in the Standard and Small Cap Indices were coordinated with the Semi-Annual Index Review of the Provisional Standard and Provisional Small Cap Indices. Similar to the August 2007 Quarterly Index Review, the additions to and deletions from the Provisional Standard and Provisional Small Cap Indices resulting from the review were fully added to or deleted from the current Standard and Small Cap Indices.

In the second step, MSCI determined the difference in each constituent's free float-adjusted market capitalization between the indices resulting from the first step above and the corresponding Post Semi-Annual Index Review Provisional Standard and Provisional Small Cap Indices. Then, one-half of this difference was added to or deleted from the Standard and Small Cap Indices. This was implemented by applying the Index Inclusion Factor (IIF) of 0.5 to all additions and deletions resulting from the transition.

February 2008 Quarterly Index Review

In February 2008, the second QIR for the Provisional Standard and Provisional Small Cap Indices was conducted under the principles of the Global Investable Market Indices methodology. Newly

eligible companies that were included in the Provisional Standard Index as a result of the February 2008 QIR were also added to the Standard Index as of the close of February 29, 2008. The migrations of companies between the Provisional Standard and Provisional Small Cap Indices were also reflected in the Standard and Small Cap Indices.

May 2008 Semi-Annual Index Review

In May 2008, the second SAIR for the Provisional Standard and Provisional Small Cap Indices was conducted under the principles of the Global Investable Market Indices methodology. The addition or deletion of the remaining difference of the free float-adjusted market capitalization for each constituent was implemented in the Standard and Small Cap Indices as of the close of May 30, 2008. After this, the Provisional Indices were discontinued as of the close of June 30, 2008.

Transitioning Other Indices

Global Value and Growth Indices

The Global Value and Growth Indices followed the timeline and implementation of the Standard Indices.

Starting with the first phase of the transition, the style classification of the Provisional MSCI Global Value and Growth Indices prevailed over that of the current Global Value and Growth Indices. Therefore, at the first phase of the transition, the constituents of the existing MSCI Global Value and Growth Indices acquired style inclusion factors derived from the Global Investable Market Indices. In those rare cases where an existing constituent of the current Global Value and Growth Indices were not included in the Global Investable Market Indices, those constituents retained their current style inclusion factors.

Euro and Pan-Euro Indices

The MSCI Euro and MSCI Pan-Euro Indices are subsets of the Standard MSCI EMU and MSCI Europe Indices, respectively, and aimed to capture 90% of the market capitalization of the broader benchmarks.

The MSCI Euro Pan-Euro methodology evolved to the methodology for the Large Cap Index under the Global Investable Market Indices methodology. Consequently,

- The enhanced MSCI Pan Euro Index became identical to the MSCI Large Cap Europe Index under the MSCI Global Investable Market Indices methodology.
- The enhanced MSCI Euro Index became identical to the MSCI Large Cap EMU Index under the MSCI Global Investable Market Indices methodology.

The transition of the MSCI Euro and MSCI Pan-Euro Indices to the Global Investable Market Indices methodology took place in a single phase, as of the close of business on November 30, 2007.

Indices Based on the Standard Indices

Indices constructed with the Standard Indices as their basis, such as the High Dividend Yield Indices, GDP-weighted indices, 10/40 Indices and other custom indices, continued to be derived from the Standard Indices throughout the transition.

GCC Countries Indices

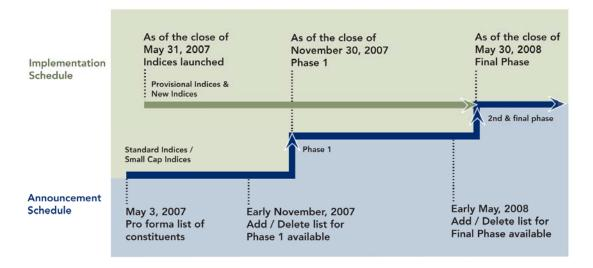
MSCI transitioned the current MSCI GCC Countries Indices to the enhanced MSCI GCC Countries Indices Methodology.

The transition of the MSCI GCC Countries Indices to the enhanced MSCI GCC Countries Indices Methodology occurred in one single phase. The transition was implemented as of the close of May 30, 2008.

In order to add transparency to the transition process and to assist clients in planning and implementing their individual transition strategies, MSCI provided Provisional Indices for the MSCI GCC Countries Indices constructed and maintained according to the enhanced MSCI GCC Countries Indices Methodology.

Summary Transition Timeline

The transition time line for the Standard Index (and Small Cap Index) is as shown below.



Summary Transition Time Line

Date	Provisional/New	Standard & Small Cap
March 28, 2007	Final MSCI Global Investable Market Indices methodology was announced.	No impact.
May Annual Index Review	Initial construction based on data used in Standard and Small Cap Index Review, including population of the buffers.	Regular Annual Index Review of the Current Standard Index., taking into account new minimum size requirements.
		Regular SAIR of the Current Small Cap Index.
		Corporate events, IPOs and other new company additions treated in accordance with the current index methodology.
May 3, 2007	List of index constituents for Provisional Standard and Provisional Small Cap Indices, under the Global Investable Market Indices methodology for each of the MSCI Provisional Standard and Provisional Small Cap Indices, was made available.	Results of May Annual Index Review were announced.
May 31, 2007	Provisional Indices start with a base level of 1000 as of the close of May 31, 2007 and calculation began	Annual Index Review changes became effective.
June 5, 2007	Start of daily publication of the Provisional Standard and Provisional Small Cap Indices.	No impact.
	New Large Cap, Mid Cap, and Investable Market Indices also published.	
August 2007	QIR of the Provisional and new indices using buffers zones, updates of NOS, FIFs, IPO and newly eligible companies inclusions, etc.	QIR of the current Standard and Small Cap Indices reflecting changes in NOS, FIF, etc.
	,	Addition of IPOs and newly eligible companies to the Provisional Standard Index Series were reflected in the

MSCI Global Investable Market Indices Methodology | February 2011

		Standard Index at their full weight. Migrations between the Provisional Standard and Provisional Small Cap Indices were also reflected in the Standard and Small Cap Indices.
November 2007	SAIR for Provisional and Size- Segment Indices.	First phase of the transition included in QIR for Standard Indices and SAIR for Small Cap Indices.
November 30, 2007	Rebalanced Provisional Indices implemented.	Partially transitioned Standard and Small Cap Indices implemented.
February 2008	QIR of Provisional and new Size-Segment Indices using buffers, updates of NOS, IPO inclusions, etc.	QIR of the current Standard and Small Cap Indices reflecting changes in NOS, FIF etc. Addition of IPOs and newly eligible companies to the Provisional Standard Index Series were reflected in the Standard Index at their full weight. Migrations between the Provisional Standard and Provisional Small Cap Indices were also reflected in the Standard and Small Cap Indices.
May 2008 SAIR and Annual Review	SAIR for Provisional and Size- Segment Indices.	Second and final phase of the transition included in May Annual Index Review for Standard Indices and SAIR for Small Cap Indices.
May 30, 2008		Fully transitioned Standard and Small Cap Indices implemented.
After June 1, 2008	Provisional Indices discontinued.	All MSCI global equity indices operate under Global Investable Market Indices methodology.

Appendix XII: Transition of MSCI China A Index

MSCI will transition the current MSCI China A Index to the MSCI Global Investable Market Indices (GIMI) methodology in two phases coinciding with the August 2009 Quarterly Index Review and the November 2009 Semi-Annual Index Review.

- First phase of the transition coinciding with the August 2009 Quarterly Index Review:
 - The enhanced MSCI China A Index would be rebalanced as per the GIMI Methodology and compared to the current MSCI China A Index.
 - All companies that would be in the enhanced MSCI China A Index but not in the current MSCI China A Index would be added to the current MSCI China A Index at half of their free float-adjusted market capitalization, and all companies that would not be in the enhanced MSCI China A Index but in the current MSCI China A Index would be retained in the current MSCI China A Index but at only half of their free float-adjusted market capitalization.
- Second phase of the transition coinciding with the November 2009 Semi-Annual Index Review:
 - The enhanced MSCI China A Index would be rebalanced.
 - All differences between the rebalanced enhanced MSCI China A Index and the current MSCI China A Index would be fully implemented in the current MSCI China A Index.

Methodology Adaptations Specific to the MSCI China A Index

The MSCI China A Index shares a methodology similar to that of the MSCI Global Investable Market Indices, with the following methodology adaptations:

Equity Universe:

For the MSCI China A Index, the universe is defined as all China A shares listed on the Shanghai and Shenzhen Stock Exchanges. In general, all listed equity securities, or listed securities that exhibit characteristics of equity securities, except investment trusts, mutual funds and equity derivatives, are eligible for inclusion in the universe. Securities with a "ST", "*ST" or "PT" status are excluded from the Equity Universe.

Equity Universe Minimum Size:

The Equity Universe Minimum Size applied to the MSCI China A Index is based on the Global Minimum Size Reference of the Emerging Markets under the MSCI Global Investable Market Indices Methodology.

Assigning a Free Float-Adjustment Factor:

MSCI defines the free float of a China A security as the proportion of tradable shares outstanding that are deemed to be available for purchase in the public equity markets by domestic investors. In practice,

limitations on free float available to domestic investors also include strategic and other shareholdings that are not considered part of available free float.

MSCI free float-adjusts the market capitalization of each security using an adjustment factor referred to as the Domestic Inclusion Factor (DIF).

Index Inclusion Factor:

Index Inclusion Factors will be used to manage the indices throughout the transition.

The table below provides some examples of Index Inclusion Factors for companies through the phases of the transition. The index market capitalization of securities will be determined as Index Inclusion Factor*DIF*Security Full Market Capitalization.

		Pha	se I	Pha	ase II
	Current Index Inclusion Flag	Proforma Index Inclusion Flag (August 31, 2009)	Standard Proforma Inclusion Factor (August 31, 2009)	Proforma Index Inclusion Flag (November 30, 2009)	Standard Proforma Inclusion Factor (November 30, 2009)
Existing Constituents					
Company A	1	1	1	1	1
Company B	1	0	0.5	0	0
Com pany C	1	0	0.5	1	1
Company D	1	1	1	0	0
New Constituents					
Company E	0	1	0.5	1	1
Company F	0	1	0.5	0	0
Company G	0	0	0	1	1

For example, say companies A, B, C and D are current constituents of the MSCI China A Index. Company A continues as a constituent of the MSCI China A Index under the MSCI GIMI methodology. It will have an Index Inclusion Factor of 1 throughout the transition. Whereas Company B is not eligible for inclusion in the MSCI China A Index under the GIMI methodology. It will be marked for removal from the MSCI China A Index and an Index Inclusion Factor of 0.5 will be applied to it during the first phase of transition. In the second phase the Index Inclusion Factor will be reduced to 0 indicating a complete removal of the company from the MSCI China A Index. In another case, company C is identified for removal from the MSCI China A Index under the MSCI GIMI methodology but when it is evaluated at phase two and it becomes eligible for inclusion. In this case, the Index Inclusion Factor of company C for the first phase and second phase will be 0.5 and 1 respectively. Next, company D qualifies to remain in the MSCI China A Index in the first phase but fails to qualify for inclusion in the second phase, the Index Inclusion Factor will be 1 for the first phase and 0 for the second phase.

Moving on to company E, F and G which are not current constituents of the MSCI China A Index. Company E qualifies for inclusion to the MSCI China A Index throughout the transition. It will have an Index Inclusion Factor of 0.5 in

the first phase and 1 in the second phase. Next, company F is identified as a new addition in the first phase, but fails to qualify to remain in the index in the second phase. Its Index Inclusion Factor of 0.5 in the first phase will be changed to 0 in the second phase. Lastly, company G is not eligible for inclusion in the first phase but subsequently becomes eligible for inclusion in the in the second phase, its Index Inclusion Factor will be 0 for the first phase and 1 in second phase.

Appendix XIII: MSCI DR Indices

Constructing the MSCI DR Indices

The MSCI DR Indices are constructed by substituting the constituents of the corresponding MSCI Standard Indices (herein, "Parent Indices") with liquid Depositary Receipts (DR) for each constituent. Only level II and level III American Depositary Receipts (ADR) listed on the New York Stock Exchange or the NASDAQ, Global Depositary Receipts (GDR) as well as ADRs listed on the London Stock Exchange are eligible for inclusion in the MSCI DR Indices. DRs are deemed liquid if their ATVR is 15% or above. If more than one DR exists for a constituent, the most liquid listing will be included in the MSCI DR Index.

Constituents of the Parent Indices without DR listings are excluded from the MSCI DR Indices.

Maintaining the MSCI DR Indices

Quarterly Listing Reviews

There is a Quarterly Listing Review, which coincides with the regular Quarterly and Semi-Annual Index Reviews of the Parent Indices. At each Quarterly Listing Review, all listings for all constituents of the Parent Index are examined. If a new liquid DR for a current constituent of the Parent Index, which is not a constituent of the MSCI DR Index, is identified, it is added to the MSCI DR Index as part of the Review. The DR must be listed and trading for at least three months before being added to the MSCI DR Index.

Constituents of the MSCI DR Indices with an ATVR below 10% will be excluded from the MSCI DR Indices as part of the Quarterly Listing Review.

All constituents deleted from the Parent Indices resulting from either Quarterly Index Reviews or Semi-Annual Index Reviews will be simultaneously deleted from the MSCI DR Indices, provided the asset was included in the MSCI DR Indices. Additions to the Parent Indices will be added to the corresponding MSCI DR Indices only if they meet the liquidity and seasoning requirements.

Ongoing Event Related Changes

The implementation in the MSCI DR Indices of changes in security level information, such as Foreign Inclusion Factors (FIF) and Number of Shares (NoS), as a result of corporate events mirrors the implementation of these events in the Parent Indices. Despite the full replication of the event maintenance, the impact of a given event on the Parent Index and the MSCI DR Index may be different as a result of potential price discrepancies between respective listings at the time of the implementation of the event.

IPOs

DRs of IPOs which are significant in size and included early in the MSCI Global Standard Indices according to Sub-section 3.3.4.1, will be simultaneously included in the MSCI DR Indices.

Additions and Deletions due to Corporate Events

For a constituent added to a Parent Index following a corporate event, the most liquid DR for such constituent will be eligible for inclusion in the respective MSCI DR Index at the next regularly scheduled Quarterly Index Review or Semi-Annual Index Review, provided it meets all index inclusion requirements.

A constituent deleted from a Parent Index following a corporate event will be simultaneously deleted from the corresponding MSCI DR Index, provided the corresponding DR listing was included in the MSCI DR Index.

Current list of countries for which an MSCI DR Index is constructed

Brazil (MSCI Brazil ADR Index) Russia (MSCI Russia ADR/GDR Index) The following sections have been modified since September 2010:

2.2.3 DM and EM Minimum Liquidity Requirement

3.3.3 Corporate Events Affecting Existing Index Constituents

3.4.3 Ongoing Event Related Changes

Section 4: MSCI All Cap Indices

Section 5: MSCI Frontier Markets Indices

Appendix I: Equity Markets and Universe

Appendix III: Country Classification of Securities

Contact Information

clientservice@msci.com

Americas

1.888.588.4567 (toll free)
+ 1.404.551.3212
+ 1.617.532.0920
+ 1.312.675.0545
+ 1.514.847.7506
+ 52.81.1253.4020
+ 1.212.804.3901
+ 1.415.836.8800
+ 55.11.3706.1360
+1.203.325.5630
+ 1.416.628.1007

Europe, Middle East & Africa

Amsterdam	+ 31.20.462.1382
Cape Town	+ 27.21.673.0100
Frankfurt	+ 49.69.133.859.00
Geneva	+ 41.22.817.9777
London	+ 44.20.7618.2222
Madrid	+ 34.91.700.7275
Milan	+ 39.02.5849.0415
Paris	0800.91.59.17 (toll free)
Zurich	+ 41.44.220.9300

Asia Pacific

China North	10800.852.1032 (toll free)
China South	10800.152.1032 (toll free)
Hong Kong	+ 852.2844.9333
Seoul	+827.0768.88984
Singapore	800.852.3749 (toll free)
Sydney	+ 61.2.9033.9333
Tokyo	+ 81.3.5226.8222

www.msci.com | www.riskmetrics.com

Notice and Disclaimer

- This document and all of the information contained in it, including without limitation all text, data, graphs, charts (collectively, the "Information") is the property of MSCI Inc., its subsidiaries (including without limitation Barra, Inc. and the RiskMetrics Group, Inc.) and/or their subsidiaries (including without limitation the FEA, ISS, and CFRA companies) (alone or with one or more of them, "MSCI"), or their direct or indirect suppliers or any third party involved in the making or compiling of the Information (collectively (including MSCI), the "MSCI Parties" or individually, an "MSCI Party"), as applicable, and is provided for informational purposes only. The Information may not be reproduced or redisseminated in whole or in part without prior written permission from the applicable MSCI Party.
- The Information may not be used to verify or correct other data, to create indices, risk models or analytics, or in connection with issuing, offering, sponsoring, managing or marketing any securities, portfolios, financial products or other investment vehicles based on, linked to, tracking or otherwise derived from any MSCI products or data.
- Historical data and analysis should not be taken as an indication or guarantee of any future performance, analysis, forecast or prediction.
- None of the Information constitutes an offer to sell (or a solicitation of an offer to buy), or a promotion or recommendation of, any
 security, financial product or other investment vehicle or any trading strategy, and none of the MSCI Parties endorses, approves or
 otherwise expresses any opinion regarding any issuer, securities, financial products or instruments or trading strategies. None of the
 Information, MSCI indices, models or other products or services is intended to constitute investment advice or a recommendation to
 make (or refrain from making) any kind of investment decision and may not be relied on as such.
- The user of the Information assumes the entire risk of any use it may make or permit to be made of the Information.
- NONE OF THE MSCI PARTIES MAKES ANY EXPRESS OR IMPLIED WARRANTIES OR REPRESENTATIONS WITH RESPECT TO THE INFORMATION (OR THE RESULTS TO BE OBTAINED BY THE USE THEREOF), AND TO THE MAXIMUM EXTENT PERMITTED BY LAW, MSCI, ON ITS BEHALF AND ON THE BEHALF OF EACH MSCI PARTY, HEREBY EXPRESSLY DISCLAIMS ALL IMPLIED WARRANTIES (INCLUDING, WITHOUT LIMITATION, ANY IMPLIED WARRANTIES OF ORIGINALITY, ACCURACY, TIMELINESS, NON-INFRINGEMENT, COMPLETENESS, MERCHANTABILITY AND FITNESS FOR A PARTICULAR PURPOSE) WITH RESPECT TO ANY OF THE INFORMATION.
- Without limiting any of the foregoing and to the maximum extent permitted by law, in no event shall any of the MSCI Parties have any
 liability regarding any of the Information for any direct, indirect, special, punitive, consequential (including lost profits) or any other
 damages even if notified of the possibility of such damages. The foregoing shall not exclude or limit any liability that may not by
 applicable law be excluded or limited, including without limitation (as applicable), any liability for death or personal injury to the extent
 that such injury results from the negligence or wilful default of itself, its servants, agents or sub-contractors.
- Any use of or access to products, services or information of MSCI requires a license from MSCI. MSCI, Barra, RiskMetrics, ISS, CFRA, FEA, EAFE, Aegis, Cosmos, BarraOne, and all other MSCI product names are the trademarks, registered trademarks, or service marks of MSCI in the United States and other jurisdictions. The Global Industry Classification Standard (GICS) was developed by and is the exclusive property of MSCI and Standard & Poor's. "Global Industry Classification Standard (GICS)" is a service mark of MSCI and Standard & Poor's.

© 2011 MSCI. All rights reserved.

About MSCI

MSCI Inc. is a leading provider of investment decision support tools to investors globally, including asset managers, banks, hedge funds and pension funds. MSCI products and services include indices, portfolio risk and performance analytics, and governance tools.

The company's flagship product offerings are: the MSCI indices which include over 120,000 daily indices covering more than 70 countries; Barra portfolio risk and performance analytics covering global equity and fixed income markets; RiskMetrics market and credit risk analytics; ISS governance research and outsourced proxy voting and reporting services; FEA valuation models and risk management software for the energy and commodities markets; and CFRA forensic accounting risk research, legal/regulatory risk assessment, and due-diligence. MSCI is headquartered in New York, with research and commercial offices around the world.