

MSCI Short and Leveraged Daily Indices Methodology

February 2011



INTRODUCTION

The MSCI Short and Leveraged Daily Indices aim to replicate the payoff to daily shorting and leveraged investment strategies, respectively. These indices can serve as benchmarks for the creation of exchange traded funds or other passive investment products that enable investors to gain short or leveraged exposure to certain segments of the equity market or hedge existing portfolio exposures without the need to short individual stocks or use derivative instruments.

2. SHORT DAILY INDEX METHODOLOGY HIGHLIGHTS

The objective of the MSCI Short Daily Indices is to replicate the payoff to daily shorting investment strategies. The MSCI Short Daily Indices take into account four main components of the payoff to daily shorting investment strategies:

- (1) Capital gains associated with the underlying equity securities.
- (2) Cash dividends paid by the underlying equity securities.
- (3) Interest earned on the initial capital as well as on the proceeds of the short sale.
- (4) Stock borrowing costs, typically fees paid to the beneficial owners of the borrowed stocks.

The formula used in the daily return calculation of the MSCI Short Daily Indices is as follows:

$$R_S = -R + 2 \cdot r_f \cdot \frac{T}{360} - r_c \cdot \frac{T}{360}$$

The terms in this formula correspond to the different components of daily shorting investment strategies. Assuming that t denotes the day of calculation and t-1 denotes the previous business day, the terms in the above calculation formula can be interpreted as follows:

 $R_{\rm S}$ is the short daily index total return, including gross dividends, between dates t-1 and t

R is the underlying index total return, including gross dividends, between dates t-1 and t

 r_f is the annual overnight risk-free rate (EONIA for EUR, LIBOR for other currencies)

 r_c is the annual stock borrowing cost (estimated from various sources including OTC swap data)

T is the number of actual calendar days between dates t-1 and t

The MSCI Short Daily Indices are derived from existing underlying MSCI Indices. As a result, corporate events are reflected in the MSCI Short Daily Indices as they occur and as they are captured in the underlying MSCI Indices.

The MSCI Short Daily Indices are calculated daily using the formula presented and discussed above. The daily accrual of interest income and daily amortization of stock borrowing costs implied by this formula



means that using the same formula to calculate short index returns over a horizon other than daily would result in different calculated index returns.

The source for LIBOR rates is the British Banker's Association (BBA). The source for Eonia is the Euribor FBE (European Banking Federation). Eonia is a registered trademark of Euribor FBE.

Stock borrowing costs used in the calculation of the MSCI Short Daily Indices will be updated periodically using data from various sources including the OTC total return equity swap market. Initially, stock borrowing cost data will be updated at least annually; however, the update frequency of stock borrowing cost data may be reviewed in the future, depending on data availability. Please see Appendix 1 for the stock borrowing costs used.

2.1 Rationale for Including Borrowing Costs in Short Daily Indices

Investors pay stock borrowing fees to borrow securities and return them at a later date in the same way that they pay interest when they borrow cash and repay it at a future date. Therefore, stock borrowing costs, unlike transaction costs, are an inventory cost, more akin to interest and dividend payments. Given that MSCI includes interest and dividend payments in the calculation of short daily indices, it is also appropriate to reflect stock borrowing costs in these indices.

MSCI held extensive consultations with market participants during the development of the methodology used to construct the MSCI Short Daily Indices. In these consultations, the majority of market participants commented that it is appropriate to take stock borrowing costs into account. Also, market participants felt that even though there is no single universal stock borrowing cost rate applicable to all stocks and all investors, using proxies for stock borrowing costs such as total return equity swap reportates or average stock borrowing fees would be acceptable and preferable to ignoring them completely.

LEVERAGED DAILY INDEX METHODOLOGY HIGHLIGHTS

The objective of the MSCI Leveraged Daily Indices is to replicate the payoff to daily leveraged investment strategies. The MSCI Leveraged Daily Indices take into account three main components of the payoff to daily leveraged investment strategies:

- (1) Capital gains associated with the underlying equity securities.
- (2) Cash dividends paid by the underlying equity securities.
- (3) Interest paid to the lender of the capital that is used to lever the portfolio.

The formula that computes the daily return of the MSCI Leveraged Daily Indices is as follows:

$$R_L = g \cdot R + (1 - g) \cdot r_f \cdot \frac{T}{360}$$

The terms in this formula correspond to the different components of daily leveraged investment strategies. Assuming that t denotes the day of calculation and t-t denotes the previous business day, the terms in the above calculation formula can be interpreted as follows:



 R_L is the leveraged daily index total return, including gross dividends, between dates t-1 and t R is the underlying index total return, including gross dividends, between dates t-1 and t r_f is the annual overnight risk-free rate (EONIA for EUR, LIBOR for other currencies) g is the strictly higher than one leverage ratio, defined as total capital over initial capital T is the number of actual calendar days between dates t-1 and t

The MSCI Leveraged Daily Indices are derived from existing underlying MSCI Indices. As a result, corporate events are reflected in the MSCI Leveraged Daily Indices as they occur and as they are captured in the underlying MSCI Indices. With respect to calculation frequency, the MSCI Leveraged Daily Indices are calculated daily using the above formula. The daily amortisation of interest expense implied by this formula means that using the same formula to calculate leveraged index returns over a horizon other than daily would result in different calculated index returns.

The source for LIBOR rates is the British Banker's Association (BBA). The source for Eonia is the Euribor FBE (European Banking Federation). Eonia is a registered trademark of Euribor FBE.

The following section has been modified since November 2010:

APPENDIX 1: ANNUAL STOCK BORROWING COSTS



APPENDIX 1: ANNUAL STOCK BORROWING COSTS

Country	Stock Borrowing Cost (bp annualized)		
MSCI USA SHORT DAILY INDEX	10.00		
MSCI JAPAN SHORT DAILY INDEX	25.00		
Composite			
MSCI ACWI SHORT DAILY INDEX	25.00		
MSCI WORLD SHORT DAILY INDEX	20.00		
MSCI EUROPE SHORT DAILY INDEX	25.00		
MSCI EAFE SHORT DAILY INDEX	25.00		
MSCI EM SHORT DAILY INDEX	70.00		

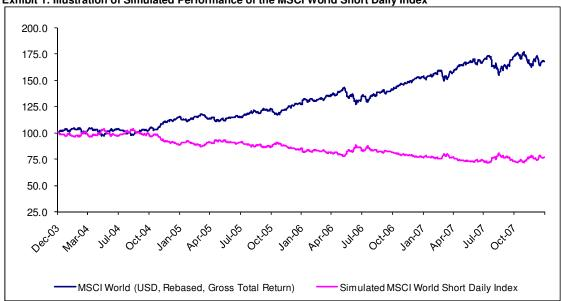
Data as of January 21, 2011

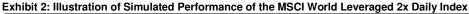


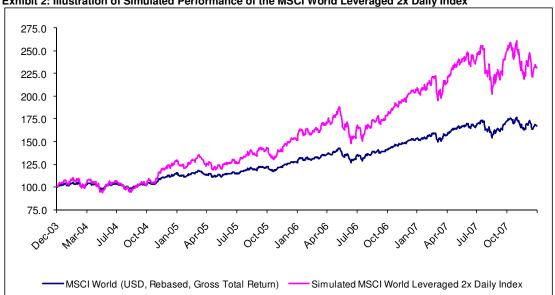
APPENDIX 2: EXAMPLES OF SIMULATED SHORT AND LEVERAGED DAILY INDEX PERFORMANCE

The attached charts display examples of simulated performance for the MSCI World Short Daily Index and the MSCI World Leveraged Daily Index. Both simulations were carried out from a USD base currency perspective. Annual stock borrowing costs of 25 basis points were applied in the simulation of the MSCI World Short Daily Index and a leverage ratio of two was used in the simulation of the MSCI World Leveraged Daily Index. The USD overnight LIBOR interest rate was used to account for interest payments in both simulations.











Client Service Information is Available 24 Hours a Day

clientservice@msci.com

Americas		Europe, Mi	ddle East & Africa	Asia Pacific	
Americas Atlanta Boston Chicago Montreal Monterrey New York San Francisco Sao Paulo Stamford Toronto	1.888.588.4567 (toll free) + 1.404.551.3212 + 1.617.532.0920 + 1.312.675.0545 + 1.514.847.7506 + 52.81.1253.4020 + 1.212.804.3901 + 1.415.836.8800 + 55.11.3706.1360 +1.203.325.5630 + 1.416.628.1007	Amsterdam Cape Town Frankfurt Geneva London Madrid Milan Paris Zurich	+ 31.20.462.1382 + 27.21.673.0100 + 49.69.133.859.00 + 41.22.817.9777 + 44.20.7618.2222 + 34.91.700.7275 + 39.02.5849.0415 0800.91.59.17 (toll free) + 41.44.220.9300	China North China South Hong Kong Seoul Singapore Sydney Tokyo	10800.852.1032 (toll free) 10800.152.1032 (toll free) + 852.2844.9333 +827.0768.88984 800.852.3749 (toll free) + 61.2.9033.9333 + 81.3.5226.8222

Notice and Disclaimer

- This document and all of the information contained in it, including without limitation all text, data, graphs, charts (collectively, the "Information") is the property of MSCI Inc., its subsidiaries (including without limitation Barra, Inc. and the RiskMetrics Group, Inc.) and/or their subsidiaries (including without limitation the FEA, ISS, and CFRA companies) (alone or with one or more of them, "MSCI"), or their direct or indirect suppliers or any third party involved in the making or compiling of the Information (collectively (including MSCI), the "MSCI Parties" or individually, an "MSCI Party"), as applicable, and is provided for informational purposes only. The Information may not be reproduced or redisseminated in whole or in part without prior written permission from the applicable MSCI Party.
- The Information may not be used to verify or correct other data, to create indices, risk models or analytics, or in connection with issuing, offering, sponsoring, managing or marketing any securities, portfolios, financial products or other investment vehicles based on, linked to, tracking or otherwise derived from any MSCI products or data.
- · Historical data and analysis should not be taken as an indication or guarantee of any future performance, analysis, forecast or prediction.
- None of the Information constitutes an offer to sell (or a solicitation of an offer to buy), or a promotion or recommendation of, any security, financial product or other investment vehicle or any trading strategy, and none of the MSCI Parties endorses, approves or otherwise expresses any opinion regarding any issuer, securities, financial products or instruments or trading strategies. None of the Information, MSCI indices, models or other products or services is intended to constitute investment advice or a recommendation to make (or refrain from making) any kind of investment decision and may not be relied on as such.
- The user of the Information assumes the entire risk of any use it may make or permit to be made of the Information.
- NONE OF THE MSCI PARTIES MAKES ANY EXPRESS OR IMPLIED WARRANTIES OR REPRESENTATIONS WITH RESPECT TO THE INFORMATION (OR THE RESULTS TO BE OBTAINED BY THE USE THEREOF), AND TO THE MAXIMUM EXTENT PERMITTED BY LAW, MSCI, ON ITS BEHALF AND ON THE BEHALF OF EACH MSCI PARTY, HEREBY EXPRESSLY DISCLAIMS ALL IMPLIED WARRANTIES (INCLUDING, WITHOUT LIMITATION, ANY IMPLIED WARRANTIES OF ORIGINALITY, ACCURACY, TIMELINESS, NON-INFRINGEMENT, COMPLETENESS, MERCHANTABILITY AND FITNESS FOR A PARTICULAR PURPOSE) WITH RESPECT TO ANY OF THE INFORMATION.
- Without limiting any of the foregoing and to the maximum extent permitted by law, in no event shall any of the MSCI Parties have any liability regarding any of the Information for any direct, indirect, special, punitive, consequential (including lost profits) or any other damages even if notified of the possibility of such damages. The foregoing shall not exclude or limit any liability that may not by applicable law be excluded or limited, including without limitation (as applicable), any liability for death or personal injury to the extent that such injury results from the negligence or willful default of itself, its servants, agents or sub-contractors.
- Any use of or access to products, services or information of MSCI requires a license from MSCI. MSCI, Barra, RiskMetrics, ISS, CFRA, FEA, EAFE, Aegis, Cosmos, BarraOne, and all other MSCI product names are the trademarks, registered trademarks, or service marks of MSCI in the United States and other jurisdictions. The Global Industry Classification Standard (GICS) was developed by and is the exclusive property of MSCI and Standard & Poor's. "Global Industry Classification Standard (GICS)" is a service mark of MSCI and Standard & Poor's.

About MSCI

MSCI Inc. is a leading provider of investment decision support tools to investors globally, including asset managers, banks, hedge funds and pension funds. MSCI products and services include indices, portfolio risk and performance analytics, and governance tools.

The company's flagship product offerings are: the MSCI indices which include over 120,000 daily indices covering more than 70 countries; Barra portfolio risk and performance analytics covering global equity and fixed income markets; RiskMetrics market and credit risk analytics; ISS governance research and outsourced proxy voting and reporting services; FEA valuation models and risk management software for the energy and commodities markets; and CFRA forensic accounting risk research, legal/regulatory risk assessment, and due-diligence. MSCI is headquartered in New York, with research and commercial offices around the world.