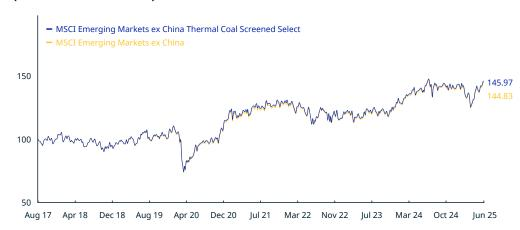
# MSCI Emerging Markets ex China Thermal Coal Screened Select Index (GBP)

MSCI Emerging Markets ex China Thermal Coal Screened Select Index is based on MSCI Emerging Markets ex China Index which captures large and mid cap representation across 23 of the 24 Emerging Markets (EM) countries\* excluding China. The Index constituents are weighted according to their free float adjusted market capitalizations applicable to foreign investors. A selection of securities using predefined Business Involvement screens (BISR) will be excluded from the constituent list of the Parent Index.

For a complete description of the index methodology, please see Index methodology - MSCI.

# CUMULATIVE INDEX PERFORMANCE — NET RETURNS (GBP) (AUG 2017 – JUN 2025)



### **ANNUAL PERFORMANCE (%)**

Year	MSCI Emerging Markets ex China Thermal Coal Screened Select	MSCI Emerging Markets ex China
2024	5.48	5.41
2023	13.58	13.26
2022	-9.65	-9.08
2021	11.07	11.05
2020	9.43	9.07
2019	12.32	11.72
2018	-6.84	-6.97

### INDEX PERFORMANCE - NET RETURNS (%) (JUN 30, 2025)

### **FUNDAMENTALS (JUN 30, 2025)**

					ANNUALIZED							
	1 Mo	3 Мо	1 Yr	YTD	3 Yr	5 Yr	10 Yr A	Since Aug 31, 2017	Div Yld (%)	P/E	P/E Fwd	P/BV
MSCI Emerging Markets ex China Thermal Coal Screened	5.33	9.94	1.01	4.70	8.82	9.06	na	4.95	2.75	15.94	13.30	2.08
Select MSCI Emerging Markets ex China	5.25	9.76	0.91	4.67	8.75	9.06	na	4.84	2.76	15.87	13.24	2.07

ANNIHALIZED

### INDEX RISK AND RETURN CHARACTERISTICS (JUN 30, 2025)

<sup>1</sup> Last 12 months <sup>2</sup> Based on monthly net returns data

		ANNUALIZED STD DEV (%) 2		SHARPE RATIO 2,3				MAXIMUM DRAWDOWN			
	Turnover (%) <sup>1</sup>	3 Yr	5 Yr	10 Yr	3 Yr	5 Yr	10 Yr	Since Aug 31, 2017	(%)	Period YYYY-MM-DD	
MSCI Emerging Markets ex China Thermal Coal Screened Select	5.75	12.27	12.70	na	0.40	0.54	na	0.28	32.22	2020-01-20-2020-03-23	
MSCI Emerging Markets ex China	5.84	12.18	12.60	na	0.40	0.54	na	0.27	32.25	2020-01-20—2020-03-23	



<sup>3</sup> Based on Bank of England Overnight SONIA from Sep 1 2021 & on ICE LIBOR 1M prior that date

# MSCI Emerging Markets ex China Thermal Coal Screened Select Index (GBP)

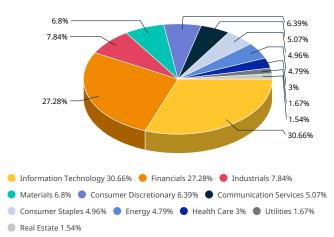
### **INDEX CHARACTERISTICS**

	Thermal Coal Screened Select	
Number of	619	
Constituents		
	Mkt Cap ( GBP Millions)	
Index	4,484,175.91	
Largest	652,356.46	
Smallest	590.87	
Average	7,244.23	
Median	3,298.71	

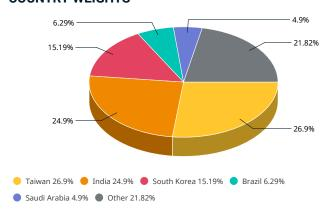
#### **TOP 10 CONSTITUENTS**

	Country	Float Adj Mkt Cap ( GBP Billions)	Index Wt. (%)	Sector
TAIWAN SEMICONDUCTOR MFG	TW	652.36	14.55	Info Tech
SAMSUNG ELECTRONICS CO	KR	153.13	3.41	Info Tech
HDFC BANK	IN	96.44	2.15	Financials
SK HYNIX	KR	86.21	1.92	Info Tech
RELIANCE INDUSTRIES	IN	77.76	1.73	Energy
ICICI BANK	IN	64.85	1.45	Financials
HON HAI PRECISION IND CO	TW	50.28	1.12	Info Tech
MEDIATEK INC	TW	47.51	1.06	Info Tech
INFOSYS	IN	45.29	1.01	Info Tech
BHARTI AIRTEL	IN	43.88	0.98	Comm Srvcs
Total		1 317 69	29 39	

#### **SECTOR WEIGHTS**



### **COUNTRY WEIGHTS**



The MSCI Emerging Markets ex China Thermal Coal Screened Select Index was launched on Dec 09, 2024. Data prior to the launch date is back-tested test (i.e. calculations of how the index might have performed over that time period had the index existed). There are frequently material differences between back-tested performance and actual results. Past performance – whether actual or back-tested – is no indication or guarantee of future performance.



<sup>\*</sup> EM countries include: Brazil, Chile, Colombia, Czech Republic, Egypt, Greece, Hungary, India, Indonesia, Korea, Kuwait, Malaysia, Mexico, Peru, Philippines, Poland, Qatar, Saudi Arabia, South Africa, Taiwan, Thailand, Turkey and United Arab Emirates.

JUN 30, 2025 Index Factsheet

## ABOUT MSCI

MSCI is a leading provider of critical decision support tools and services for the global investment community. With over 50 years of expertise in research, data and technology, we power better investment decisions by enabling clients to understand and analyze key drivers of risk and return and confidently build more effective portfolios. We create industry-leading research-enhanced solutions that clients use to gain insight into and improve transparency across the investment process. To learn more, please visit <a href="https://www.msci.com">www.msci.com</a>.

The information contained herein (the "Information") may not be reproduced or redisseminated in whole or in part without prior written permission from MSCI. The Information may not be used to verify or correct other data, to create any derivative works, to create indexes, risk models, or analytics, or in connection with issuing, offering, sponsoring, managing or marketing any securities, portfolios, financial products or other investment vehicles. Historical data and analysis should not be taken as an indication or guarantee of any future performance, analysis, forecast or prediction. None of the Information or MSCI index or other product or service constitutes an offer to buy or sell, or a promotion or recommendation of, any security, financial instrument or product or trading strategy. Further, none of the Information or any MSCI index is intended to constitute investment advice or a recommendation to make (or refrain from making) any kind of investment decision and may not be relied on as such. MSCI ESG and climate ratings, research and data are produced by MSCI ESG Research LLC, a subsidiary of MSCI Inc. MSCI ESG Indexes, Analytics and Real Estate are products of MSCI Inc. that utilize information in mSCI ESG Research LLC. MSCI Indexes are administered by MSCI Limited (UK) and MSCI Deutschland GmbH. The Information is provided "as is:" and the user of the Information assumes the entire risk of any use it may make or permit to be made of the Information. NONE OF MSCI INC. OR ANY OF ITS SUBSIDIARIES OR ITS OR THEIR DIRECT OR INDIRECT SUPPLIERS OR ANY THIRD PARTY INVOLVED IN MAKING OR COMPILING THE INFORMATION (EACH, AN "INFORMATION PROVIDER") MAKES ANY WARRANTIES OR REPRESENTATIONS AND, TO THE MAXIMUM EXTENT PERMITTED BY LAW, EACH INFORMATION PROVIDER HEREBY EXPRESSLY DISCLAIMS ALL IMPLIEDWARRANTIES OF MERCHANTABILITY AND FITNESS FOR A PARTICULAR PURPOSE WITHOUT LIMITING ANY OF THE INFORMATION PROVIDER HAVE ANY LIABILITY REGARDING ANY OF THE INFORMATION PROVIDERS HAVE ANY LIABILITY REGARDING ANY OF THE INFORM

© 2025 MSCI Inc. All rights reserved.

