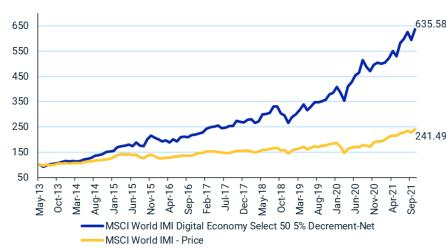
MSCI World IMI Digital Economy Select 50 5% Decrement Index (EUR Net)

The MSCI World IMI Digital Economy Select 50 5% Decrement Index (EUR-Net) is based on the MSCI World IMI Digital Economy Select 50 Index, its parent index, and includes large, mid and small-cap securities across 23 Developed Markets (DM) countries*. The index aims to represent the performance of the 50 largest companies that are expected to derive significant revenues from the digital economy value chain. The index is designed to represent the net performance of MSCI World IMI Digital Economy Select 50 Index, while applying a constant markdown ('synthetic dividend') of 5% on an annual basis, expressed as a percentage of performance.

Cumulative index performance





Annual performance (%)

2020 31.08 4.67 2019 44.40 27.36 2018 -0.17 -6.60 2017 19.77 5.60 2016 7.52 9.23 2015 35.43 8.48 2014 32.58 16.82	YEAR	MSCI World IMI Digital Economy Select 50 5% Decrement - Net	MSCI World IMI - Price
2018 -0.17 -6.60 2017 19.77 5.60 2016 7.52 9.23 2015 35.43 8.48	2020	31.08	4.67
2017 19.77 5.60 2016 7.52 9.23 2015 35.43 8.48	2019	44.40	27.36
2016 7.52 9.23 2015 35.43 8.48	2018	-0.17	-6.60
2015 35.43 8.48	2017	19.77	5.60
	2016	7.52	9.23
2014 32.58 16.82	2015	35.43	8.48
	2014	32.58	16.82

Index performance

EUR RETURNS (%) OCTOBER 29, 2021

,						ANNUALIZ	ZED ZED	
INDEX	1 Month	3 Months	1 Year	Year to Date	3 Years	5 Years	10 Years	Since May 31, 2013
MSCI World IMI Digital Economy Select 50 5% Decrement - Net	6.85	6.15	35.13	25.73	27.78	23.85	n.a.	24.57
MSCI World IMI - Price	5.49	5.87	39.95	24.51	15.19	12.08	n.a.	11.04

Index risk and return characteristics

(%) OCTOBER 29, 2021

		ANNUALIZED STANDARD DEVIATION				
INDEX	3 Years	5 Years	10 Years	Since May 31, 2013		
MSCI World IMI Digital Economy Select 50 5% Decrement - Net	19.13	17.35	n.a.	16.70		
MSCI World IMI - Price	17.09	14.29	n.a.	13.07		

^{*}DM countries in the World include: Australia, Australia, Belgium, Canada, Denmark, Finland, France, Germany, Hong Kong, Ireland, Israel, Italy, Japan, Netherlands, New Zealand, Norway, Portugal, Singapore, Spain, Sweden, Switzerland, the UK and the US.

The MSCI World IMI Digital Economy Select 50 5% decrement Index was launched on May 12, 2021. Data prior to the launch date is back-tested data (i.e. calculations of how the index might have performed over that time period had the index existed). There are frequently material differences between back-tested performance and actual results. Past performance – whether actual or back-tested -- is no indication or guarantee of future performance.

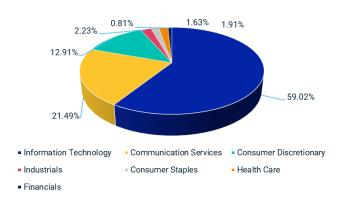


MSCI World IMI Digital Economy Select 50 Index

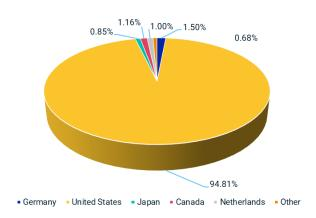
Top 10 constituents

	Sector	Index Wt. (%)
APPLE	Info Tech	17.63
MICROSOFT CORP	Info Tech	16.73
AMAZON.COM	Cons Discr	10.79
ALPHABET A	Comm Srvcs	6.28
ALPHABET C	Comm Srvcs	6.09
FACEBOOK A	Comm Srvcs	5.47
NVIDIA	Info Tech	4.49
VISA A	Info Tech	2.53
ADOBE	Info Tech	2.19
NETFLIX	Comm Srvcs	2.16
Total		74.36

Sector Weights



Country Weights



Index methodology

The Index includes companies from the parent universe which are determined to have high exposure to business activities such as – digital payments, robotics, cyber security, e-commerce, sharing economy, social media and cloud computing. The index is designed represent the net performance of MSCI World IMI Digital Economy Select 50 Index, while applying a constant markdown ('synthetic dividend') of 5% on an annual basis, expressed as a percentage of performance. The Indexes are reviewed on a semi-annual basis to coincide with the regular Semi-Annual Index Reviews of the MSCI Global Investable Market Indexes. The changes are implemented as of the close of the last business day of May and November.

ABOUT MSCI INC.

MSCI is a leading provider of critical decision support tools and services for the global investment community.

With over 50 years of expertise in research, data and technology, we power better investment decisions by enabling clients to understand and analyze key drivers of risk and return and confidently build more effective portfolios. We create industry-leading research-enhanced solutions that clients use to gain insight into and improve transparency across the investment process. To learn more, please visit www.msci.com.

The information contained herein (the "Information") may not be reproduced or redisseminated in whole or in part without prior written permission from MSCI. The Information may not be used to verify or correct other data, to create indexes, risk models, or analytics, or in connect on with issuing, offering, sponsoring, managing or marketing any securities portfolios, financial products or other investment vehicles. Historical data and analysis should not be taken as an indication or guarantee of any future performance, analysis, forecast or prediction. None of the Information or MSCI index or other product or service constitutes an offer to buy or sell, or a promotion or recommendation of, any security, financial instrumentor product or trading strategy. Further, none of the Information or any MSCI index is intended to constitute investment advice or a recommendation to make (or refrain from making) any kind of investment decision and may not be reledon as such. The Information is provided "as is" and the user of the Information assumes the entire risk of any use it may make or permit to be made of the Information. NONE OF MSCI INC. OR ANY OF ITS SUBSIDIARIES OR ITS OR THEIR DIRECT OR INDIRECT SUPPLIERS OR ANY THIRD PARTY INVOLVED IN THE MAKINGOR COMPILING OF THE INFORMATION (EACH, AN "MSCI PARTY") MAKES ANY WARRAN TIESOR REPRESENTATIONS AND, TO THE MAXIMUM EXTENT PERMITTED BY LAW, EACH MSCI PARTY HEREBY EXPRESSLYDISCLAIMS ALL IMPLIED WARRANTIES, INCLUDING WARRANTIES OF MERCHANTABLITY AND FITNESS FOR A PARTICULAR PURPOSE. WITHOUT LIMITING ANY OF THE FOREGOING AND TO THE MAXIMUM EXTENT PERMITTED BY LAW, IN NO EVENT SHALL ANY OF THE MSCI PARTIES HAVE ANY LIABILITY REGARDING ANY OF THE INFORMATION FOR ANY OF THE FOREGOING AND TO THE MAXIMUM EXTENT PERMITTED BY LAW, IN NO EVENT SHALL ANY OF THE MSCI PARTIES HAVE ANY LIABILITY REGARDING ANY OF THE INFORMATION FOR ANY OF THE POSSIBILITY OF SUCH DAMAGES.

The foregoing shall not exclude or limit any liability that may not by applicable law be excluded or limited.



