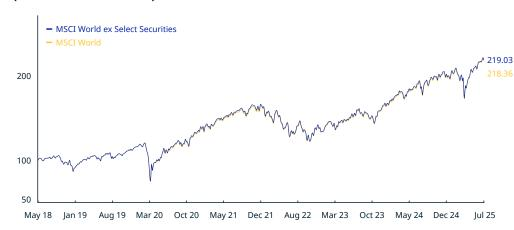
MSCI World ex Select Securities Index (USD)

The MSCI World ex Select Securities Index captures large and mid cap representation across 23 Developed Markets (DM) countries*. The index excludes a set of securities** from the MSCI World Index. The remaining index constituents are weighted according to their free float adjusted market capitalizations applicable to foreign investors. Each country's weight within the Index will fluctuate over time according to market movements.

For a complete description of the index methodology, please see Index methodology - MSCI.

CUMULATIVE INDEX PERFORMANCE — NET RETURNS (USD) (MAY 2018 – JUL 2025)



ANNUAL PERFORMANCE (%)

ANNIJAI IZED

Year	MSCI World ex Select Securities	MSCI World				
2024	18.52	18.67				
2023	24.36	23.79				
2022	-18.86	-18.14				
2021	22.06	21.82				
2020	16.94	15.90				
2019	27.94	27.67				

INDEX PERFORMANCE - NET RETURNS (%) (JUL 31, 2025)

						ANNO	DALIZED		
	1 Mo	3 Мо	1 Yr	YTD	3 Yr	5 Yr	10 Yr	Since May 31, 2018	
MSCI World ex Select Securities	1.33	12.02	15.21	10.48	15.64	13.61	na	11.55	
MSCI World	1.29	11.91	15.72	10.88	15.83	13.78	na	11.50	

INDEX RISK AND RETURN CHARACTERISTICS (MAY 31, 2018 - JUL 31, 2025)

				ANNUALIZED STD DEV (%) 2		SHARPE RATIO 2,3			3	MAXIMUM DRAWDOWN		
	Beta	Tracking Error (%)	Turnover (%) 1	3 Yr	5 Yr	10 Yr	3 Yr	5 Yr	10 Yr	Since May 31, 2018	(%)	Period YYYY-MM-DD
MSCI World ex Select Securities	1.00	0.37	2.40	14.72	15.88	na	0.75	0.71	na	0.59	33.88	2020-02-12-2020-03-23
MSCI World	1.00	0.00	2.37	14.62	15.78	na	0.77	0.72	na	0.59	34.03	2020-02-12-2020-03-23
	¹ Last	12 months	² Based o	² Based on monthly net returns data			$^{\rm 3}$ Based on NY FED Overnight SOFR from Sep 1 2021 & on ICE LIBO			on ICE LIBOR 1M prior that date		



MSCI World ex Select Securities Index (USD)

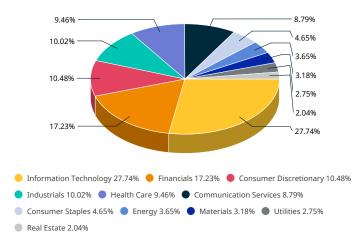
INDEX CHARACTERISTICS

MSCI World ex Select Securities	MSCI World				
1,295	1,322				
Weight (%)					
5.90	5.69				
0.00	0.00				
0.08	0.08				
	Select Securities 1,295 Weig 5.90				

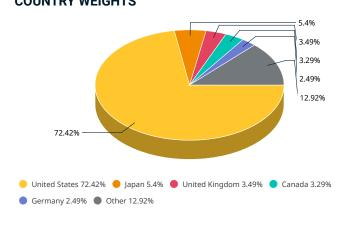
TOP 10 CONSTITUENTS

	Index Wt. (%)	Parent Index Wt. (%)	Sector
NVIDIA	5.90	5.69	Info Tech
MICROSOFT CORP	5.12	4.94	Info Tech
APPLE	4.24	4.09	Info Tech
AMAZON.COM	3.04	2.93	Cons Discr
META PLATFORMS A	2.30	2.22	Comm Srvcs
BROADCOM	1.78	1.72	Info Tech
ALPHABET A	1.52	1.47	Comm Srvcs
ALPHABET C	1.30	1.25	Comm Srvcs
TESLA	1.21	1.17	Cons Discr
JPMORGAN CHASE & CO	1.13	1.09	Financials
Total	27.56	26.58	

SECTOR WEIGHTS



COUNTRY WEIGHTS



^{**}Stock exclusion list is provided by State Street Global Advisors Limited.



^{*}DM countries include: Australia, Austria, Belgium, Canada, Denmark, Finland, France, Germany, Hong Kong, Ireland, Israel, Italy, Japan, Netherlands, New Zealand, Norway, Portugal, Singapore, Spain, Sweden, Switzerland, the UK and the US.

JUL 31, 2025 Index Factsheet

ABOUT MSCI

MSCI is a leading provider of critical decision support tools and services for the global investment community. With over 50 years of expertise in research, data and technology, we power better investment decisions by enabling clients to understand and analyze key drivers of risk and return and confidently build more effective portfolios. We create industry-leading research-enhanced solutions that clients use to gain insight into and improve transparency across the investment process. To learn more, please visit www.msci.com.

The information contained herein (the "Information") may not be reproduced or redisseminated in whole or in part without prior written permission from MSCI. The Information may not be used to verify or correct other data, to create any derivative works, to create indexes, risk models, or analytics, or in connection with issuing, offering, sponsoring, managing or marketing any securities, portfolios, financial products or other investment vehicles. Historical data and analysis should not be taken as an indication or guarantee of any future performance, analysis, forecast or prediction. None of the Information MSCI index or other product or service constitutes an offer to buy or sell, or a promotion or recommendation of, any security, financial instrument or product or trading strategy. Further, none of the Information or any MSCI index is intended to constitute investment advice or a recommendation to make (or refrain from making) any kind of investment decision and may not be relied on as such. MSCI ESG and climate ratings, research and data are produced by MSCI ESG Research LLC, a subsidiary of MSCI Inc. MSCI ESG Indexes, Analytics and Real Estate are products of MSCI Inc. that utilize information assumes the entire risk of any use it may make or permit to be made of the Information. NONE OF MSCI INC. OR ANY OF ITS SUBSIDIARIES OR ITS OR THEIR DIRECT OR INDIRECT SUPPLIERS OR ANY THIRD PARTY INVOLVED IN MAKING OR COMPILING THE INFORMATION (EACH, AN "INFORMATION PROVIDER") MAKES ANY WARRANTIES OR REPRESENTATIONS AND, TO THE MAXIMUM EXTENT PERMITTED BY LAW, EACH INFORMATION PROVIDER HEREBY EXPRESSLY DISCLAIMS ALL IMPLIEDWARRANTIES OF MERCHANTABILITY AND FITNESS FOR A PARTICULAR PURPOSE WITHOUT LIMITING ANY OF THE INFORMATION PROVIDERS HAVE ANY LIABILITY REGARDING ANY OF THE INFORMATION PROVIDERS HAVE ANY LIABILITY REGARDING ANY OF THE INFORMATION PROVIDERS HAVE ANY LIABILITY OR SUCH DAMAGES. The foregoing shall not exclude or limit any liability that may not by applicable law be excluded or limited. Privacy notic

© 2025 MSCI Inc. All rights reserved.

