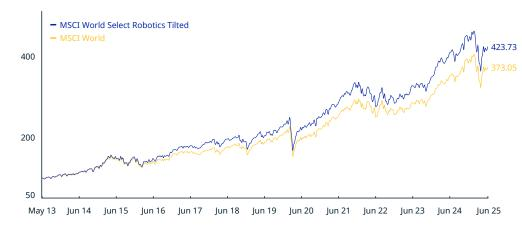
MSCI World Select Robotics Tilted Index (EUR)

The MSCI World Select Robotics Tilted Index ("the Index") is constructed by combining the MSCI World Index and the Robotics Sub-Index in fixed proportion of 80% and 20% respectively.

For a complete description of the index methodology, please see Index methodology - MSCI.

CUMULATIVE INDEX PERFORMANCE — NET RETURNS (EUR) (MAY 2013 – JUN 2025)



ANNUAL PERFORMANCE (%)

Year	MSCI World Select Robotics Tilted	MSCI World
2024	25.75	26.60
2023	23.87	19.60
2022	-15.21	-12.78
2021	31.96	31.07
2020	9.64	6.33
2019	31.10	30.02
2018	-5.73	-4.11
2017	12.08	7.51
2016	14.54	10.73
2015	12.24	10.42
2014	19.39	19.50

INDEX PERFORMANCE - NET RETURNS (%) (JUN 30, 2025)

FUNDAMENTALS (JUN 30, 2025)

					7 HATO ALIZED							
	1 Mo	3 Мо	1 Yr	YTD	3 Yr	5 Yr	10 Yr _M	Since lay 31, 2013	Div Yld (%)	P/E	P/E Fwd	P/BV
MSCI World Select Robotics Tilted	1.55	2.99	3.59	-3.88	15.04	13.69	11.28	12.69	1.52	25.66	21.28	4.05
MSCI World	0.89	2.58	6.15	-3.43	13.83	13.54	10.08	11.50	1.72	23.24	19.73	3.61

ANNUALIZED

INDEX RISK AND RETURN CHARACTERISTICS (MAY 31, 2013 - JUN 30, 2025)

				ANNUALIZED STD DEV (%) 2			SHARPE RATIO 2,3				MAXIMUM DRAWDOWN		
	Beta	Tracking Error (%)	Turnover (%) 1	3 Yr	5 Yr	10 Yr	3 Yr	5 Yr	10 Yr	Since May 31, 2013	(%)	Period YYYY-MM-DD	
MSCI World Select Robotics Tilted	1.04	2.01	14.59	15.35	14.79	14.76	0.81	0.85	0.77	0.90	33.69	2020-02-19—2020-03-23	
MSCI World	1.00	0.00	2.37	14.27	13.79	14.03	0.79	0.89	0.72	0.86	33.76	2020-02-19-2020-03-23	
	¹ Last	¹ Last 12 months ² Based on monthly net returns data ³ Based on EMMI EURIBOR 1M from Sep 1 2021 & on ICE LIBOR 1M prior that date											



Index Factsheet MSCI World Select Robotics Tilted Index (EUR)

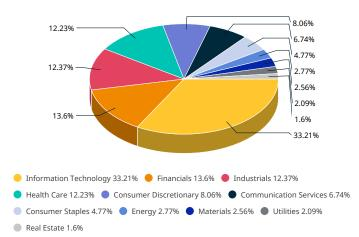
INDEX CHARACTERISTICS

MSCI World Select Robotics Tilted	MSCI World						
1,325	1,325						
Weight (%)							
6.85	5.12						
0.00	0.00						
0.08	0.08						
0.00	0.03						
	Robotics Tilted 1,325 Weigl 6.85 0.00						

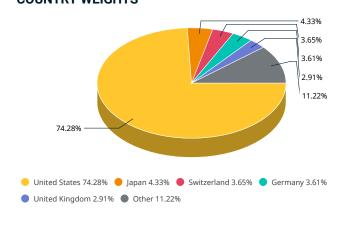
TOP 10 CONSTITUENTS

	Country	Index Wt. (%)	Parent Index Wt. (%)	Sector
NVIDIA	US	6.85	5.12	Info Tech
MICROSOFT CORP	US	3.72	4.66	Info Tech
APPLE	US	3.26	4.09	Info Tech
ADVANCED MICRO DEVICES	US	3.16	0.31	Info Tech
JOHNSON & JOHNSON	US	2.73	0.49	Health Care
PALANTIR TECHNOLOGIES A	US	2.63	0.39	Info Tech
INTUITIVE SURGICAL	US	2.50	0.26	Health Care
AMAZON.COM	US	2.22	2.78	Cons Discr
ABB LTD	CH	1.85	0.12	Industrials
SERVICENOW	US	1.85	0.28	Info Tech
Total		30.76	18.50	

SECTOR WEIGHTS



COUNTRY WEIGHTS



The MSCI World Select Robotics Tilted Index was launched on Mar 07, 2023. Data prior to the launch date is back-tested test (i.e. calculations of how the index might have performed over that time period had the index existed). There are frequently material differences between back-tested performance and actual results. Past performance – whether actual or back-tested – is no indication or guarantee of future performance.



JUN 30, 2025 Index Factsheet

ABOUT MSCI

MSCI is a leading provider of critical decision support tools and services for the global investment community. With over 50 years of expertise in research, data and technology, we power better investment decisions by enabling clients to understand and analyze key drivers of risk and return and confidently build more effective portfolios. We create industry-leading research-enhanced solutions that clients use to gain insight into and improve transparency across the investment process. To learn more, please visit www.msci.com.

The information contained herein (the "Information") may not be reproduced or redisseminated in whole or in part without prior written permission from MSCI. The Information may not be used to verify or correct other data, to create any derivative works, to create indexes, risk models, or analytics, or in connection with issuing, offering, sponsoring, managing or marketing any securities, portfolios, financial products or other investment vehicles. Historical data and analysis should not be taken as an indication or guarantee of any future performance, analysis, forecast or prediction. None of the Information MSCI index or other product or service constitutes an offer to buy or sell, or a promotion or recommendation of, any security, financial instrument or product or trading strategy. Further, none of the Information or any MSCI index is intended to constitute investment advice or a recommendation to make (or refrain from making) any kind of investment decision and may not be relied on as such. MSCI ESG and climate ratings, research and data are produced by MSCI ESG Research LLC, a subsidiary of MSCI Inc. MSCI ESG Indexes, Analytics and Real Estate are products of MSCI Inc. that utilize information assumes the entire risk of any use it may make or permit to be made of the Information. NONE OF MSCI INC. OR ANY OF ITS SUBSIDIARIES OR ITS OR THEIR DIRECT OR INDIRECT SUPPLIERS OR ANY THIRD PARTY INVOLVED IN MAKING OR COMPILING THE INFORMATION (EACH, AN "INFORMATION PROVIDER") MAKES ANY WARRANTIES OR REPRESENTATIONS AND, TO THE MAXIMUM EXTENT PERMITTED BY LAW, EACH INFORMATION PROVIDER HEREBY EXPRESSLY DISCLAIMS ALL IMPLIEDWARRANTIES OF MERCHANTABILITY AND FITNESS FOR A PARTICULAR PURPOSE WITHOUT LIMITING ANY OF THE INFORMATION PROVIDERS HAVE ANY LIABILITY REGARDING ANY OF THE INFORMATION PROVIDERS HAVE ANY LIABILITY REGARDING ANY OF THE INFORMATION PROVIDERS HAVE ANY LIABILITY OR SUCH DAMAGES. The foregoing shall not exclude or limit any liability that may not by applicable law be excluded or limited. Privacy notic

© 2025 MSCI Inc. All rights reserved.

