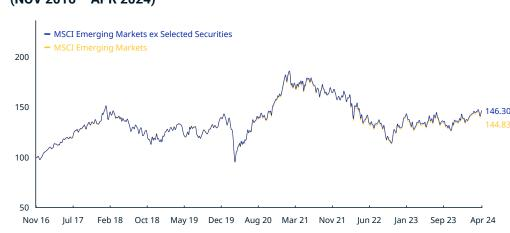
MSCI Emerging Markets ex Selected Securities Index (USD)

The MSCI Emerging Markets ex Selected Securities Index captures large and mid cap representation across 24 Emerging Markets (EM) countries*. The index excludes a set of securities** from the MSCI Emerging Markets Index, based on the stock exclusions provided by MGIE. The remaining index constituents are weighted according to their free float adjusted market capitalizations applicable to foreign investors. Each country's weight within the Index will fluctuate over time according to market movements.

For a complete description of the index methodology, please see Index methodology - MSCI.

CUMULATIVE INDEX PERFORMANCE – NET RETURNS (USD) (NOV 2016 – APR 2024)



ANNUAL PERFORMANCE (%)

Year	MSCI Emerging Markets ex Selected Securities	MSCI Emerging Markets					
2023	9.77	9.83					
2022	-19.45	-20.09					
2021	-3.15	-2.54					
2020	19.69	18.31					
2019	18.39	18.42					
2018	-15.15	-14.57					
2017	38.12	37.28					

INDEX PERFORMANCE - NET RETURNS (%) (APR 30, 2024)

					ANNUALIZED			
	1 Mo	3 Mo	1 Yr	YTD	3 Yr	5 Yr	10 Yr	Since Nov 30, 2016
MSCI Emerging Markets ex Selected Securities	0.43	7.90	9.86	2.86	-5.65	2.13	na	5.26
MSCI Emerging Markets	0.45	7.83	9.88	2.83	-5.69	1.89	na	5.12

INDEX RISK AND RETURN CHARACTERISTICS (NOV 30, 2016 - APR 30, 2024)

		Beta TrackingTurnover Error (%) (%) ¹		ANNUALIZED STD DEV (%) 2		SHARPE RATIO 2,3				MAXIMUM DRAWDOWN		
	Beta					10 Yr		5 Yr	10 Yr	Since Nov 30, 2016	(%)	Period YYYY-MM-DD
MSCI Emerging Markets ex Selected Securities	1.00	0.48	6.33	17.79	19.09	na	-0.40	0.10	na	0.27	39.08	2021-02-17-2022-10-24
MSCI Emerging Markets	1.00	0.00	6.15	17.69	19.03	na	-0.40	0.08	na	0.26	39.00	2021-02-17-2022-10-24
	¹ Last	12 months	² Based o	n monthly	net returns	data	³ Based on	NY FED Ov	ernight SO	FR from Se	p 1 2021 & d	on ICE LIBOR 1M prior that date



MSCI Emerging Markets ex Selected Securities Index (USD)

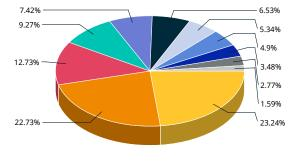
INDEX CHARACTERISTICS

ISCI Emerging Markets ex ected Securities	MSCI Emerging Markets				
1,335	1,375				
Weight (%)					
8.48	8.28				
0.00	0.00				
0.07	0.07				
0.03	0.03				

TOP 10 CONSTITUENTS

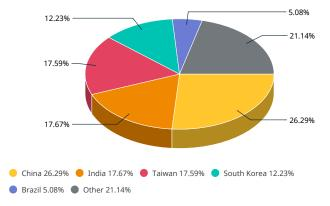
	Country	Index Wt. (%)	Parent Index Wt. (%)	Sector
TAIWAN SEMICONDUCTOR MFG	TW	8.48	8.28	Info Tech
TENCENT HOLDINGS LI (CN)	CN	4.17	4.07	Comm Srvcs
SAMSUNG ELECTRONICS CO	KR	3.80	3.71	Info Tech
ALIBABA GRP HLDG (HK)	CN	2.19	2.14	Cons Discr
RELIANCE INDUSTRIES	IN	1.52	1.48	Energy
PDD HOLDINGS A ADR	CN	1.06	1.04	Cons Discr
ICICI BANK	IN	1.02	0.99	Financials
MEITUAN B	CN	1.01	0.98	Cons Discr
SK HYNIX	KR	0.98	0.95	Info Tech
CHINA CONSTRUCTION BK H	CN	0.89	0.87	Financials
Total		25.11	24.52	

SECTOR WEIGHTS



- Information Technology 23.24% Financials 22.73% Consumer Discretionary 12.73%
- Communication Services 9.27% Materials 7.42% Industrials 6.53%
- Consumer Staples 5.34% Energy 4.9% Health Care 3.48% Utilities 2.77%
- Real Estate 1.59%

COUNTRY WEIGHTS



* EM countries include: Brazil, Chile, China, Colombia, Czech Republic, Egypt, Greece, Hungary, India, Indonesia, Korea, Kuwait, Malaysia, Mexico, Peru, Philippines, Poland, Qatar, Saudi Arabia, South Africa, Taiwan, Thailand, Turkey and United Arab Emirates.

**Stock exclusion list is provided by Mercer Global Investments Europe Limited ("MGIE").

The MSCI Emerging Markets ex Selected Securities Index was launched on Jul 26, 2022. Data prior to the launch date is back-tested test (i.e. calculations of how the index might have performed over that time period had the index existed). There are frequently material differences between back-tested performance and actual results. Past performance – whether actual or back-tested – is no indication or guarantee of future performance.



ABOUT MSCI

MSCI is a leading provider of critical decision support tools and services for the global investment community. With over 45 years of expertise in research, data and technology, we power better investment decisions by enabling clients to understand and analyze key drivers of risk and return and confidently build more effective portfolios. We create industry-leading research-enhanced solutions that clients use to gain insight into and improve transparency across the investment process. To learn more, please visit <u>www.msci.com</u>.

The information contained herein (the "Information") may not be reproduced or redisseminated in whole or in part without prior written permission from MSCI. The Information may not be used to verify or correct other data, to create indexes, risk models, or analytics, or in connection with issuing, offering, sponsoring, managing or marketing any securities, portfolios, financial products or other investment vehicles. Historical data and analysis should not be taken as an indication or guarantee of any future performance, analysis, forecast or prediction. None of the Information or MSCI index or other product or service constitutes an offer to buy or sell, or a promotion or recommendation of, any security, financial instrument or product or trading strategy. Further, none of the Information or any MSCI index is intended to constitute investment advice or a recommendation to make (or refrain from making) any kind of investment decision and may not be relied on as such. The Information is provided "as is" and the user of the Information assumes the entire risk of any use it may make or permit to be made of the Information. NONE OF MSCI INC. OR ANY OF ITS SUBSIDIARIES OR ITS OR THEIR DIRECT OR INDIRECT SUPPLIERS OR ANY THIRD PARTY INVOLVED IN THE MAKING OR COMPILING OF THE INFORMATION (EACH, AN "MSCI PARTY") MAKES ANY WARRANTIES OR REPRESENTATIONS AND, TO THE MAXIMUM EXTENT PERMITTED BY LAW, EACH MSCI PARTY HEREBY EXPRESSLY DISCLAIMS ALL IMPLIED WARRANTIES, INCLUDING WARRANTIES OF MERCHANTABILITY AND FITNESS FOR A PARTICULAR PURPOSE.WITHOUT LIMITING ANY OF THE FOREGOING AND TO THE MAXIMUM EXTENT PERMITTED BY LAW, EACH MY DIRECT, NOTHER CALL, PUNTIVE, CONSEQUENTIAL (INCLUDING LOST PROFITS) OR ANY OF THE MSCI PARTY LABILITY OF THE INFORMATION FOR ANY DIRECT, NOTHER DARGES EVEN IF NOTIFIED OF THE POSSIBILITY OF SUCH DAMAGES. The foregoing shall not exclude or limit any not by applicable law be excluded or limited.

© 2024 MSCI Inc. All rights reserved.

