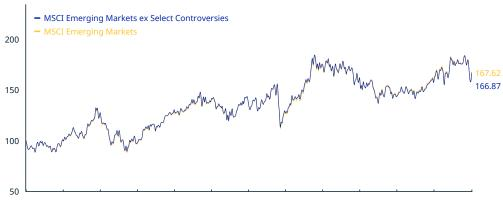
MSCI Emerging Markets ex Select Controversies Index (EUR)

The MSCI Emerging Markets ex Select Controversies Index is based on MSCI Emerging Markets Index, its parent index, which captures large and mid-cap representation across 24 Emerging Markets (EM) countries*. The index excludes companies associated with controversial, civilian and nuclear weapons. The index also excludes companies associated with tobacco as well as those that derive revenue from thermal coal.

For a complete description of the index methodology, please see Index methodology - MSCI.

CUMULATIVE INDEX PERFORMANCE – NET RETURNS (EUR) (MAY 2013 – APR 2025)



ANNUAL PERFORMANCE (%)

Year	MSCI Emerging Markets ex Select Controversies	MSCI Emerging Markets
2024	15.10	14.68
2023	6.11	6.11
2022	-15.76	-14.85
2021	4.36	4.86
2020	9.05	8.54
2019	20.82	20.60
2018	-10.80	-10.26
2017	21.03	20.59
2016	13.53	14.51
2015	-4.93	-5.23
2014	11.81	11.38

May 13 May 14 May 15 May 16 May 17 May 18 May 19 May 20 May 21 May 22 Apr 23 Apr 24 Apr 25

INDEX PERFORMANCE - NET RETURNS (%) (APR 30, 2025)

FUNDAMENTALS (APR 30, 2025)

					ANNUALIZED							
	1 Mo	3 Mo	1 Yr	YTD	3 Yr	5 Yr	10 Yr _M	Since lay 31, 2013	Div Yld (%)	P/E	P/E Fwd	P/BV
MSCI Emerging Markets ex Select Controversies	-3.73	-6.46	2.91	-5.04	1.21	5.25	2.78	4.39	2.65	14.57	11.94	1.81
MSCI Emerging Markets	-3.73	-6.31	2.55	-5.01	1.29	5.56	2.93	4.43	2.71	14.46	11.86	1.80

INDEX RISK AND RETURN CHARACTERISTICS (MAY 31, 2013 - APR 30, 2025)

				ANNUALIZED STD DEV (%) 2			SHARPE RATIO 2,3				MAXIMUM DRAWDOWN		
	Beta	Tracking Error (%)	Turnover (%) ¹	3 Yr	5 Yr	10 Yr	3 Yr	5 Yr	10 Yr	Since May 31, 2013	(%)	Period YYYY-MM-DD	
MSCI Emerging Markets ex Select Controversies	1.00	0.55	6.07	14.06	12.73	14.14	-0.03	0.36	0.23	0.35	34.58	2015-04-13-2016-02-11	
MSCI Emerging Markets	1.00	0.00	5.74	13.84	12.56	14.10	-0.03	0.39	0.24	0.35	34.82	2015-04-13-2016-02-11	
	¹ Last	12 months	² Based o	sed on monthly net returns data ³ Based on EMMI EURIBOR 1M from Sep 1 2021 & on ICE LIBOR 1M prior that date					E LIBOR 1M prior that date				

MSCI Emerging Markets ex Select Controversies Index (EUR)

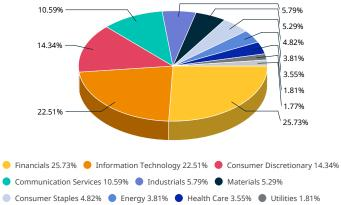
INDEX CHARACTERISTICS

	MSCI Emerging Markets ex Select Controversies	MSCI Emerging Markets			
Number of	1,132	1,206			
Constituents					
	Weight (%)				
Largest	9.17	8.81			
Smallest	0.00	0.00			
Average	0.09	0.08			
Median	0.03	0.03			

TOP 10 CONSTITUENTS

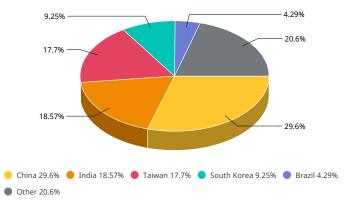
	Country	Index Wt. (%)	Parent Index Wt. (%)	Sector
TAIWAN SEMICONDUCTOR MFG	TW	9.17	8.81	Info Tech
TENCENT HOLDINGS LI (CN)	CN	5.21	5.01	Comm Srvcs
ALIBABA GRP HLDG (HK)	CN	3.21	3.09	Cons Discr
SAMSUNG ELECTRONICS CO	KR	2.45	2.35	Info Tech
HDFC BANK	IN	1.69	1.63	Financials
XIAOMI CORP B	CN	1.39	1.34	Info Tech
RELIANCE INDUSTRIES	IN	1.33	1.28	Energy
ICICI BANK	IN	1.17	1.12	Financials
MEITUAN B	CN	1.08	1.04	Cons Discr
CHINA CONSTRUCTION BK H	CN	1.04	1.00	Financials
Total		27.74	26.66	

SECTOR WEIGHTS



Consumer Staples 4.82% Energy 3.81% Health Care 3.55% Utilities
Real Estate 1.77%

COUNTRY WEIGHTS



* EM countries include: Brazil, Chile, China, Colombia, Czech Republic, Egypt, Greece, Hungary, India, Indonesia, Korea, Kuwait, Malaysia, Mexico, Peru, Philippines, Poland, Qatar, Saudi Arabia, South Africa, Taiwan, Thailand, Turkey and United Arab Emirates.

The MSCI Emerging Markets ex Select Controversies Index was launched on Sep 09, 2020. Data prior to the launch date is back-tested test (i.e. calculations of how the index might have performed over that time period had the index existed). There are frequently material differences between back-tested performance and actual results. Past performance – whether actual or back-tested – is no indication or guarantee of future performance.



ABOUT MSCI

MSCI is a leading provider of critical decision support tools and services for the global investment community. With over 45 years of expertise in research, data and technology, we power better investment decisions by enabling clients to understand and analyze key drivers of risk and return and confidently build more effective portfolios. We create industry-leading research-enhanced solutions that clients use to gain insight into and improve transparency across the investment process. To learn more, please visit <u>www.msci.com</u>.

The information contained herein (the "Information") may not be reproduced or redisseminated in whole or in part without prior written permission from MSCI. The Information may not be used to verify or correct other data, to create indexes, risk models, or analytics, or in connection with issuing, offering, sponsoring, managing or marketing any securities, portfolios, financial products or other investment vehicles. Historical data and analysis should not be taken as an indication or guarantee of any future performance, analysis, forecast or prediction. None of the Information or MSCI index or other product or service constitutes an offer to buy or sell, or a promotion or recommendation of, any security, financial instrument or product or trading strategy. Further, none of the Information or any MSCI index is intended to constitute investment advice or a recommendation to make (or refrain from making) any kind of investment decision and may not be relied on as such. The Information is provided "as is" and the user of the Information assumes the entire risk of any use it may make or permit to be made of the Information. NONE OF MSCI INC. OR ANY OF ITS SUBSIDIARIES OR ITS OR THEIR DIRECT OR INDIRECT SUPPLIERS OR ANY THIRD PARTY INVOLVED IN THE MAKING OR COMPILING OF THE INFORMATION (EACH, AN "MSCI PARTY") MAKES ANY WARRANTIES OR REPRESENTATIONS AND, TO THE MAXIMUM EXTENT PERMITTED BY LAW, EACH MSCI PARTY HEREBY EXPRESSLY DISCLAIMS ALL IMPLIED WARRANTIES, INCLUDING WARRANTIES OF MERCHANTABILITY AND FITNESS FOR A PARTICULAR PURPOSE.WITHOUT LIMITING ANY OF THE FOREGOING AND TO THE MAXIMUM EXTENT PERMITTED BY LAW, EACH MY DIRECT, NOTHER CALL, PUNTIVE, CONSEQUENTIAL (INCLUDING LOST PROFITS) OR ANY OF THE MSCI PARTY LABILITY OF THE INFORMATION FOR ANY DIRECT, NOTHER DARGES EVEN IF NOTIFIED OF THE POSSIBILITY OF SUCH DAMAGES. The foregoing shall not exclude or limit any not by applicable law be excluded or limited.

© 2025 MSCI Inc. All rights reserved.

