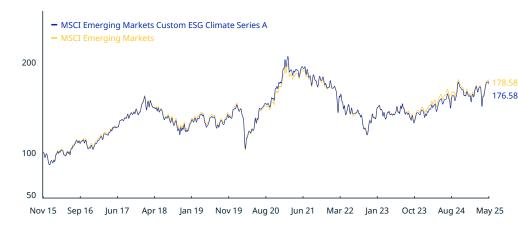
# MSCI Emerging Markets Custom ESG Climate Series A Index (USD)

The MSCI Emerging Markets Custom ESG Climate Series A Index is based on the MSCI Emerging Markets Index, its parent index, and includes large and mid-cap securities across 24 Emerging Markets (EM)\* countries. The Index aims to represent the performance of a strategy that is designed to exclude companies based on various ESG and climate change criteria. Additionally, the constituents are reweighted in proportion of their revenue from "Green" sources and the strength of their practices and strategies to manage climate related risks and opportunities.

For a complete description of the index methodology, please see Index methodology - MSCI.

# CUMULATIVE INDEX PERFORMANCE — NET RETURNS (USD) (NOV 2015 – MAY 2025)



# **ANNUAL PERFORMANCE (%)**

Year	MSCI Emerging Markets Custom ESG Climate Series A	MSCI Emerging Markets
2024	8.06	7.50
2023	8.21	9.83
2022	-20.97	-20.09
2021	-4.58	-2.54
2020	23.29	18.31
2019	18.87	18.42
2018	-15.63	-14.57
2017	39.35	37.28
2016	8.72	11.19

**FUNDAMENTALS (MAY 30, 2025)** 

### INDEX PERFORMANCE - NET RETURNS (%) (MAY 30, 2025)

					ANNUALIZED							
	1 Mo	3 Мо	1 Yr	YTD	3 Yr	5 Yr	10 Yr	Since Nov 30, 2015	Div Yld (%)	P/E	P/E Fwd	P/BV
MSCI Emerging Markets Custom ESG Climate Series A	4.33	5.55	15.58	9.11	4.78	6.68	na	6.17	2.48	14.68	12.38	1.86
MSCI Emerging Markets	4.27	6.31	13.04	8.73	5.15	7.07	na	6.29	2.65	14.42	12.15	1.81

# INDEX RISK AND RETURN CHARACTERISTICS (NOV 30, 2015 - MAY 30, 2025)

				ANNUAL	IZED STD [	DEV (%) 2		SHARPE	RATIO 2,3			MAXIMUM DRAWDOWN
	Beta	Tracking Error (%)	Turnover (%) 1	3 Yr	5 Yr	10 Yr	3 Yr	5 Yr	10 Yr	Since Nov 30, 2015	(%)	Period YYYY-MM-DD
MSCI Emerging Markets Custom ESG Climate Series A	1.01	1.61	10.15	18.30	17.07	na	0.10	0.30	na	0.31	41.99	2021-02-17—2022-10-24
MSCI Emerging Markets	1.00	0.00	5.74	17.40	16.34	na	0.12	0.33	na	0.32	39.00	2021-02-17-2022-10-24
	1 Last	12 months	<sup>2</sup> Based o	n monthly	net returns	data	<sup>3</sup> Based on	NY FED Ov	ernight SO	FR from Sep	o 1 2021 & c	on ICE LIBOR 1M prior that date



# MSCI Emerging Markets Custom ESG Climate Series A Index (USD)

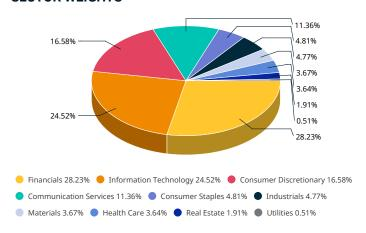
#### **INDEX CHARACTERISTICS**

	MSCI Emerging Markets Custom ESG Climate Series A	MSCI Emerging Markets
Number of	926	1,206
Constituents		
	Weig	ght (%)
Largest	9.35	9.63
Smallest	0.00	0.00
Average	0.11	0.08
Median	0.04	0.03

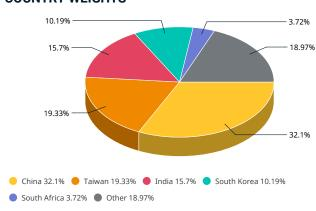
#### **TOP 10 CONSTITUENTS**

Sector	Parent Index Wt. (%)	Index Wt. (%)	Country	
Info Tech	9.63	9.35	TW	TAIWAN SEMICONDUCTOR MFG
Comm Srvcs	4.97	5.46	CN	TENCENT HOLDINGS LI (CN)
Cons Discr	2.85	3.11	CN	ALIBABA GRP HLDG (HK)
Info Tech	2.36	2.48	KR	SAMSUNG ELECTRONICS CO
Financials	1.56	1.70	IN	HDFC BANK
Info Tech	1.30	1.51	CN	XIAOMI CORP B
Cons Discr	0.75	1.49	CN	BYD CO H
Financials	1.05	1.25	CN	CHINA CONSTRUCTION BK H
Financials	1.08	1.23	IN	ICICI BANK
Cons Discr	1.05	1.15	CN	MEITUAN B
	26.58	28.71		Total

#### **SECTOR WEIGHTS**



## **COUNTRY WEIGHTS**



The MSCI Emerging Markets Custom ESG Climate Series A Index was launched on Nov 02, 2020. Data prior to the launch date is back-tested test (i.e. calculations of how the index might have performed over that time period had the index existed). There are frequently material differences between back-tested performance and actual results. Past performance — whether actual or back-tested — is no indication or guarantee of future performance.



<sup>\*</sup> EM countries include: Brazil, Chile, China, Colombia, Czech Republic, Egypt, Greece, Hungary, India, Indonesia, Korea, Kuwait, Malaysia, Mexico, Peru, Philippines, Poland, Qatar, Saudi Arabia, South Africa, Taiwan, Thailand, Turkey and United Arab Emirates.

MAY 30, 2025 Index Factsheet

# ABOUT MSCI

MSCI is a leading provider of critical decision support tools and services for the global investment community. With over 50 years of expertise in research, data and technology, we power better investment decisions by enabling clients to understand and analyze key drivers of risk and return and confidently build more effective portfolios. We create industry-leading research-enhanced solutions that clients use to gain insight into and improve transparency across the investment process. To learn more, please visit <a href="https://www.msci.com">www.msci.com</a>.

The information contained herein (the "Information") may not be reproduced or redisseminated in whole or in part without prior written permission from MSCI. The Information may not be used to verify or correct other data, to create indexes, risk models, or analytics, or in connection with issuing, offering, sponsoring, managing or marketing any securities, portfolios, financial products or other investment vehicles. Historical data and analysis should not be taken as anindication or guarantee of any future performance, analysis, forecast or prediction. None of the Information or MSCI index or other product or service constitutes an offer to buy or sell, or a promotion or recommendation of, any security, financial instrument or product or trading strategy. Further, none of the Information or any MSCI index is intended to constitute investment advice or a recommendation to make (or refrain from making) any kind of investment decision and may not be relied on as such. The Information is provided "as is" and the user of the Information assumes the entire risk of any use it may make or permit to be made of the Information. NONE OF MSCI INC. OR ANY OF ITS SUBSIDIARIES OR ITS OR THEIR DIRECT OR INDIRECT SUPPLIERS OR ANY THIRD PARTY INVOLVED IN THE MAKING OR COMPILING OF THE INFORMATION (EACH, AN "MSCI PARTY") MAKES ANY WARRANTIES OR REPRESENTATIONS AND, TO THE MAXIMUM EXTENT PERMITTED BY LAW, EACH MSCI PARTY HEREBY EXPRESSLY DISCLAIMS ALL IMPLIED WARRANTIES, INCLUDING WARRANTIES OR MERCHANTABILITY AND FITNESS FOR A PARTICULAR PURPOSE.WITHOUT LIMITING ANY OF THE FOREGOING AND TO THE MAXIMUM EXTENT PERMITTED BY LAW, IN NO EVENT SHALL ANY OF THE MSCI PARTIES HAVE ANY LIABILITY OF SUCH DAMAGES. The foregoing shall not exclude or limit any liability that may not by applicable law be excluded or limited.

© 2025 MSCI Inc. All rights reserved.

