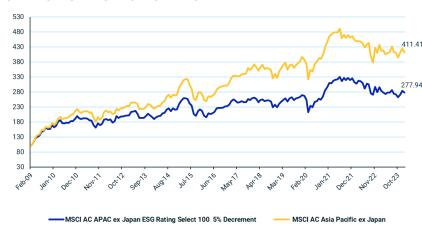
MSCI AC APAC ex Japan ESG Rating Select 100 5% Decrement Index

The MSCI AC APAC ex Japan ESG Rating Select 100 5% Decrement Index aims to represent the performance of the MSCI AC APAC ex Japan ESG Rating Select 100 Index respectively, while applying a constant markdown ('synthetic dividend') expressed in percentage terms as per the MSCI Decrement Indexes Methodology.

For a complete description of the index methodology, please see Index methodology - MSCI

Cumulative index performance

EUR RETURNS FEB 09 - JANUARY 2024



Annual performance (%)

YEAR	MSCI AC APAC ex Japan ESG Rating Select 100 5% Decrement	MSCI AC Asia Pacific ex Japan - Net
2023	1.49	3.73
2022	-14.22	-12.07
2021	9.99	4.48
2020	9.92	12.33
2019	17.78	21.35
2018	-11.72	-9.58
2017	11.56	20.32
2016	6.89	9.95
2015	-2.19	0.96
2014	13.01	17.08
2013	-2.69	-1.06
2012	15.89	20.43
2011	-12.40	-12.78
2010	18.27	26.34

Index performance

EUR RETURNS (%) JANUARY 31, 2024

	ANNUALIZED RETURN						l	
INDEX	1 Month	3 Months	1 Year	Year to Date	3 Years	5 Years	10 Years	Since Feb 27, 2009
MSCI AC APAC ex Japan ESG Rating Select 100 5% Decrement	-2.00	6.08	-5.89	-2.00	-3.54	2.88	3.86	7.09
MSCI AC Asia Pacific ex Japan - Net	-3.17	4.17	-5.91	-3.17	-3.99	3.31	6.25	9.95

Index risk and return characteristics

(%) JANUARY 31, 2024

		DEVIATION		
INDEX	3 Years	5 Years	10 Years	Since Feb 27, 2009
MSCI AC APAC ex Japan ESG Rating Select 100 5% Decrement	13.49	15.58	14.25	14.77
MSCI AC Asia Pacific ex Japan - Net	14.21	15.41	14.35	15.01

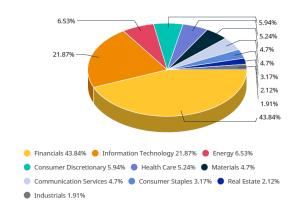


MSCI AC APAC ex Japan ESG Rating Select 100

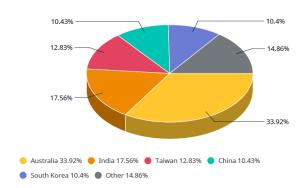
Top 10 constituents

	Sector	Index Wt. (%)
TAIWAN SEMICONDUCTOR MFG	Info Tech	5.33
COMMONWEALTH BANK OF AUS	Financials	4.95
SAMSUNG ELECTRONICS CO	Info Tech	4.69
RELIANCE INDUSTRIES	Energy	3.98
CSL	Health Care	3.66
AIA GROUP	Financials	3.40
NATIONAL AUSTRALIA BANK	Financials	2.56
INFOSYS	Info Tech	2.53
ICICI BANK	Financials	2.44
CHINA CONSTRUCTION BK H	Financials	2.17
Total		35.72

Sector Weights



Country Weights



ABOUT MSCI INC.

MSCI is a leading provider of critical decision support tools and services for the global investment community. With over 50 years of expertise in research, data and technology, we power better investment decisions by enabling clients to understand and analyze key drivers of risk and return and confidently build more effective portfolios. We create industry-leading research-enhanced solutions that clients use to gain insight into and improve transparency across the investment process. To learn more, please visit www.msci.com.

The information contained herein (the "Information") may not be reproduced or redisseminated in whole or in part without prior written permission from MSCI. The Information may not be used to verify or correct other data, to create indexes, risk models, or analytics, or in connection with issuing, offering, sponsoring, managing or marketing any securities, portfolios, financial products or other investment vehicles. Historical data and analysis should not be taken as an indication or guarantee of any future performance, analysis, forecast or prediction. None of the Information or MSCI index or other product or service constitutes an offer to buy or sell, or a promotion or recommendation of, any security, financial instrument or product or trading strategy. Further, none of the Information or any MSCI index is intended to constitute investment advice or a recommendation to make (or refrain from making) any kind of investment decision and may not be relied on as such. The Information is provided "as is" and the user of the Information assumes the entire risk of any use it may make or permit to be made of the Information. NONE OF MSCI INC. OR ANY OF ITS SUBSIDIARIES OR ITS OR THEIR DIRECT OR INDIRECT SUPPLIERS OR ANY THIRD PARTY INVOLVED IN THE MAKING OR COMPILING OF THE INFORMATION (EACH, AN "MSCI PARTY") MAKES ANY WARRANTIES OR REPRESENTATIONS AND, TO THE MAXIMUM EXTENT PERMITTED BY LAW, EACH MSCI PARTY HEREBY EXPRESSLY DISCLAIMS ALL IMPLIED WARRANTIES, INCLUDING WARRANTIES OF MERCHANTABILITY AND FITNESS FOR A PARTICULAR PURPOSE. WITHOUT LIMITING ANY OF THE FOREGOING AND TO THE MAXIMUM EXTENT PERMITTED BY LAW, IN NO EVENT SHALL ANY OF THE MSCI PARTIES HAVE ANY LIABILITY REGARDING ANY OF THE INFORMATION FOR ANY DIRECT, INDIRECT, SPECIAL, PUNITIVE, CONSEQUENTIAL (INCLUDING LOST PROFITS) OR ANY OTHER DAMAGES EVEN IF NOTIFIED OF THE POSSIBILITY OF SUCH DAMAGES. The foregoing shall not exclude or limited.

©2024 MSCI Inc. All rights reserved

