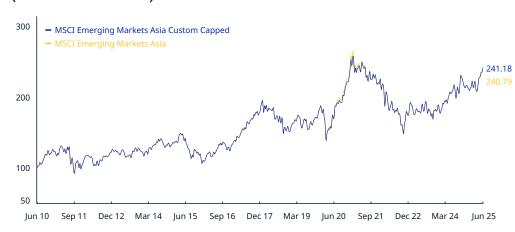
MSCI Emerging Markets Asia Custom Capped Index (USD)

The MSCI Emerging Markets Asia Custom Capped Index captures the performance of the large and mid-cap segments across 8 Emerging Markets (EM) countries* in Asia. The MSCI Emerging Markets Asia Custom Capped Index uses a variation of MSCI 25/50 Indexes methodology, where the weight of any single group entity will be constrained at 22.5% of the Index weight, and the sum of the weights of all group entities representing more than 4.50% weight will be constrained at 22.5% of the Index weight.

For a complete description of the index methodology, please see Index methodology - MSCI.

CUMULATIVE INDEX PERFORMANCE — NET RETURNS (USD) (JUN 2010 – JUN 2025)



ANNUAL PERFORMANCE (%)

Year	MSCI Emerging Markets Asia Custom Capped	MSCI Emerging Markets Asia
2024	11.96	11.96
2023	7.76	7.76
2022	-21.11	-21.11
2021	-3.00	-5.08
2020	26.04	28.38
2019	18.88	19.24
2018	-15.39	-15.45
2017	42.91	42.83
2016	6.14	6.14
2015	-9.79	-9.79
2014	4.89	4.89
2013	1.98	1.98
2012	20.83	20.83
2011	-17.44	-17.44

INDEX PERFORMANCE - NET RETURNS (%) (JUN 30, 2025)

FUNDAMENTALS (JUN 30, 2025)

						AININO	ALIZED					
	1 Mo	3 Мо	1 Yr	YTD	3 Yr	5 Yr	^{10 Yr} F	Since eb 28, 2007	Div Yld (%)	P/E	P/E Fwd	P/BV
MSCI Emerging Markets Asia Custom Capped	6.26	12.41	14.87	13.92	9.41	6.80	5.68	5.61	2.17	15.78	13.54	1.91
MSCI Emerging Markets Asia	6.26	12.41	14.87	13.92	9.41	6.49	5.66	5.60	2.17	15.78	13.54	1.91

ANNIJAI IZED

INDEX RISK AND RETURN CHARACTERISTICS (JUN 30, 2025)

		ANNUA	LIZED STD D	EV (%) 2					MAXIMUM DRAWDOWN	
	Turnover (%) 1	3 Yr	5 Yr	10 Yr	3 Yr	5 Yr	10 Yr	Since Feb 28, 2007	(%)	Period YYYY-MM-DD
MSCI Emerging Markets Asia Custom Capped	4.44	19.54	17.66	17.42	0.32	0.30	0.29	0.29	66.39	2007-10-29-2008-10-27
MSCI Emerging Markets Asia	4.31	19.54	17.81	17.48	0.32	0.28	0.29	0.29	66.39	2007-10-29-2008-10-27

 $^{^{1}}$ Last 12 months 2 Based on monthly net returns data



 $^{^3}$ Based on NY FED Overnight SOFR from Sep 1 2021 & on ICE LIBOR 1M prior that date

MSCI Emerging Markets Asia Custom Capped Index (USD)

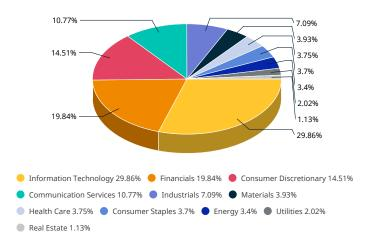
INDEX CHARACTERISTICS

	MSCI Emerging Markets Asia Custom Capped	
Number of	964	
Constituents		
	Mkt Cap (USD Millions)	
Index	7,021,045.10	
Largest	893,956.67	
Smallest	107.34	
Average	7,283.24	
Median	2,385.72	

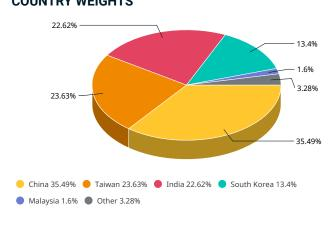
TOP 10 CONSTITUENTS

Sector	Index Wt. (%)	Float Adj Mkt Cap (USD Billions)	Country	
Info Tech	12.73	893.96	TW	TAIWAN SEMICONDUCTOR MFG
Comm Srvcs	5.88	412.80	CN	TENCENT HOLDINGS LI (CN)
Cons Discr	3.43	240.48	CN	ALIBABA GRP HLDG (HK)
Info Tech	2.99	209.84	KR	SAMSUNG ELECTRONICS CO
Financials	1.88	132.16	IN	HDFC BANK
Info Tech	1.86	130.75	CN	XIAOMI CORP B
Info Tech	1.68	118.13	KR	SK HYNIX
Energy	1.52	106.55	IN	RELIANCE INDUSTRIES
Financials	1.38	97.02	CN	CHINA CONSTRUCTION BK H
Financials	1.27	88.86	IN	ICICI BANK
	34.62	2.430.56		Total

SECTOR WEIGHTS



COUNTRY WEIGHTS



Emerging Markets Asia countries include: China, India, Indonesia, Korea, Malaysia, the Philippines, Taiwan and Thailand.

The MSCI Emerging Markets Asia Custom Capped Index was launched on Feb 27, 2018. Data prior to the launch date is back-tested test (i.e. calculations of how the index might have performed over that time period had the index existed). There are frequently material differences between back-tested performance and actual results. Past performance – whether actual or back-tested – is no indication or guarantee of future performance.



JUN 30, 2025 Index Factsheet

ABOUT MSCI

MSCI is a leading provider of critical decision support tools and services for the global investment community. With over 50 years of expertise in research, data and technology, we power better investment decisions by enabling clients to understand and analyze key drivers of risk and return and confidently build more effective portfolios. We create industry-leading research-enhanced solutions that clients use to gain insight into and improve transparency across the investment process. To learn more, please visit www.msci.com.

The information contained herein (the "Information") may not be reproduced or redisseminated in whole or in part without prior written permission from MSCI. The Information may not be used to verify or correct other data, to create any derivative works, to create indexes, risk models, or analytics, or in connection with issuing, offering, sponsoring, managing or marketing any securities, portfolios, financial products or other investment vehicles. Historical data and analysis should not be taken as an indication or guarantee of any future performance, analysis, forecast or prediction. None of the Information or MSCI index or other product or service constitutes an offer to buy or sell, or a promotion or recommendation of, any security, financial instrument or product or trading strategy. Further, none of the Information or any MSCI index is intended to constitute investment advice or a recommendation to make (or refrain from making) any kind of investment decision and may not be relied on as such. MSCI ESG and climate ratings, research and data are produced by MSCI ESG Research LLC, a subsidiary of MSCI Inc. MSCI ESG Indexes, Analytics and Real Estate are products of MSCI Inc. that utilize information in mSCI ESG Research LLC. MSCI Indexes are administered by MSCI Limited (UK) and MSCI Deutschland GmbH. The Information is provided "as is:" and the user of the Information assumes the entire risk of any use it may make or permit to be made of the Information. NONE OF MSCI INC. OR ANY OF ITS SUBSIDIARIES OR ITS OR THEIR DIRECT OR INDIRECT SUPPLIERS OR ANY THIRD PARTY INVOLVED IN MAKING OR COMPILING THE INFORMATION (EACH, AN "INFORMATION PROVIDER") MAKES ANY WARRANTIES OR REPRESENTATIONS AND, TO THE MAXIMUM EXTENT PERMITTED BY LAW, EACH INFORMATION PROVIDER HEREBY EXPRESSLY DISCLAIMS ALL IMPLIEDWARRANTIES OF MERCHANTABILITY AND FITNESS FOR A PARTICULAR PURPOSE WITHOUT LIMITING ANY OF THE INFORMATION PROVIDER HAVE ANY LIABILITY REGARDING ANY OF THE INFORMATION PROVIDERS HAVE ANY LIABILITY REGARDING ANY OF THE INFORM

© 2025 MSCI Inc. All rights reserved.

