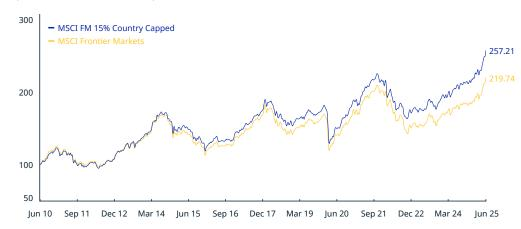
MSCI FM 15% Country Capped Index (USD)

The MSCI FM 15% Country Capped Index groups the constituents of the Frontier Markets* Index (its parent index) by country and applies a maximum 15% weight for any one country in the parent index.

For a complete description of the index methodology, please see <u>Index methodology - MSCI.</u>

CUMULATIVE INDEX PERFORMANCE — NET RETURNS (USD) (JUN 2010 – JUN 2025)



ANNUAL PERFORMANCE (%)

MSCI FM 15% Country Capped	MSCI Frontier Markets
11.40	9.42
11.96	11.63
-21.54	-26.34
18.04	19.73
3.35	1.43
16.13	17.99
-12.98	-16.41
30.25	31.86
3.03	2.66
-13.53	-14.46
8.78	6.84
28.91	25.89
11.20	8.85
-18.83	-18.73
	Country Capped 11.40 11.96 -21.54 18.04 3.35 16.13 -12.98 30.25 3.03 -13.53 8.78 28.91 11.20

INDEX PERFORMANCE - NET RETURNS (%) (JUN 30, 2025)

					ANNUALIZED			
	1 Mo	3 Мо	1 Yr	YTD	3 Yr	5 Yr	10 Yr	Since May 31, 2007
MSCI FM 15% Country Capped	5.73	11.40	25.86	20.62	13.24	11.37	5.61	2.80
MSCI Frontier Markets	5.48	11.14	23.90	19.96	10.77	9.25	4.45	1.49

INDEX RISK AND RETURN CHARACTERISTICS (JUN 30, 2025)

		ANNUALIZED STD DEV (%) 2			SHARPE RATIO 2,3				MAXIMUM DRAWDOWN		
	Turnover (%) ¹	3 Yr	5 Yr	10 Yr	3 Yr	5 Yr	10 Yr	Since May 31, 2007	(%)	Period YYYY-MM-DD	
MSCI FM 15% Country Capped	10.85	10.81	11.79	13.49	0.79	0.74	0.33	0.16	66.48	2008-01-15-2009-03-03	
MSCI Frontier Markets	7.77	12.35	12.61	14.09	0.53	0.55	0.24	0.09	67.47	2008-01-15-2009-03-03	

¹ Last 12 months ² Based on monthly net returns data ³ Based on NY FED Overnight SOFR from Sep 1 2021 & on ICE LIBOR 1M prior that date



MSCI FM 15% Country Capped Index (USD)

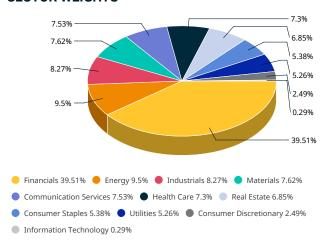
INDEX CHARACTERISTICS

	MSCI FM 15% Country Capped				
Number of	233				
Constituents					
	Mkt Cap (USD Millions)				
Index	150,071.57				
Largest	6,031.26				
Smallest	53.16				
Average	644.08				
Median	343.12				

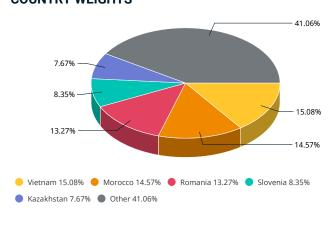
TOP 10 CONSTITUENTS

	Country	Float Adj Mkt Cap (USD Billions)	Index Wt. (%)	Sector
KRKA	SI	6.03	4.02	Health Care
KASPI.KZ ADS	KZ	5.88	3.92	Financials
BANCA TRANSILVANIA	RO	5.69	3.79	Financials
ATTIJARIWAFA BANK	MA	3.92	2.61	Financials
KAZATOMPROM GDR	KZ	3.24	2.16	Energy
OMV PETROM	RO	3.14	2.09	Energy
HIDROELECTRICA	RO	2.94	1.96	Utilities
NOVA LJUBLJANSKA BANKA	SI	2.85	1.90	Financials
SAFARICOM	KE	2.69	1.79	Comm Srvcs
VINGROUP JSC	VN	2.63	1.75	Real Estate
Total		39.01	25.99	

SECTOR WEIGHTS



COUNTRY WEIGHTS



The MSCI FM 15% Country Capped Index was launched on Jun 09, 2011. Data prior to the launch date is back-tested test (i.e. calculations of how the index might have performed over that time period had the index existed). There are frequently material differences between back-tested performance and actual results. Past performance – whether actual or back-tested – is no indication or guarantee of future performance.



^{*} Frontier Markets countries include: Bahrain, Bangladesh, Croatia, Estonia, Jordan, Kenya, Kuwait, Lebanon, Lithuania, Kazakhstan, Mauritius, Morocco, Nigeria, Oman, Romania, Serbia, Slovenia, Sri Lanka, Tunisia and Vietnam.

JUN 30, 2025 Index Factsheet

ABOUT MSCI

MSCI is a leading provider of critical decision support tools and services for the global investment community. With over 50 years of expertise in research, data and technology, we power better investment decisions by enabling clients to understand and analyze key drivers of risk and return and confidently build more effective portfolios. We create industry-leading research-enhanced solutions that clients use to gain insight into and improve transparency across the investment process. To learn more, please visit www.msci.com.

The information contained herein (the "Information") may not be reproduced or redisseminated in whole or in part without prior written permission from MSCI. The Information may not be used to verify or correct other data, to create any derivative works, to create indexes, risk models, or analytics, or in connection with issuing, offering, sponsoring, managing or marketing any securities, portfolios, financial products or other investment vehicles. Historical data and analysis should not be taken as an indication or guarantee of any future performance, analysis, forecast or prediction. None of the Information MSCI index or other product or service constitutes an offer to buy or sell, or a promotion or recommendation of, any security, financial instrument or product or trading strategy. Further, none of the Information or any MSCI index is intended to constitute investment advice or a recommendation to make (or refrain from making) any kind of investment decision and may not be relied on as such. MSCI ESG and climate ratings, research and data are produced by MSCI ESG Research LLC, a subsidiary of MSCI Inc. MSCI ESG Indexes, Analytics and Real Estate are products of MSCI Inc. that utilize information assumes the entire risk of any use it may make or permit to be made of the Information. NONE OF MSCI INC. OR ANY OF ITS SUBSIDIARIES OR ITS OR THEIR DIRECT OR INDIRECT SUPPLIERS OR ANY THIRD PARTY INVOLVED IN MAKING OR COMPILING THE INFORMATION (EACH, AN "INFORMATION PROVIDER") MAKES ANY WARRANTIES OR REPRESENTATIONS AND, TO THE MAXIMUM EXTENT PERMITTED BY LAW, EACH INFORMATION PROVIDER HEREBY EXPRESSLY DISCLAIMS ALL IMPLIEDWARRANTIES OF MERCHANTABILITY AND FITNESS FOR A PARTICULAR PURPOSE WITHOUT LIMITING ANY OF THE INFORMATION PROVIDERS HAVE ANY LIABILITY REGARDING ANY OF THE INFORMATION PROVIDERS HAVE ANY LIABILITY REGARDING ANY OF THE INFORMATION PROVIDERS HAVE ANY LIABILITY OR SUCH DAMAGES. The foregoing shall not exclude or limit any liability that may not by applicable law be excluded or limited. Privacy notic

© 2025 MSCI Inc. All rights reserved.

