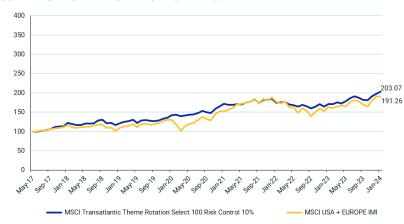
MSCI Transatlantic Theme Rotation Select 100 Risk Control 10% Index

The MSCI Transatlantic Theme Rotation Select 100 Risk Control 10% Index aims to represent the performance of the MSCI Transatlantic Theme Rotation Select 100 Index while targeting an annualized volatility of 10%.

For a complete description of the index methodology, please see Index methodology - MSCI

Cumulative index performance

USD RETURNS MAY 2017 - JANUARY 2024



Annual performance (%)

ANNUALIZED RETURN

YEAR	MSCI Transatlantic Theme Rotation Select 100 Risk Control 10%	MSCI USA + EUROPE IMI
2023	20.37	24.35
2022	-10.90	-19.00
2021	11.84	23.46
2020	20.94	16.91
2019	16.84	28.84
2018	3.50	-8.52

Index performance

USD RETURNS (%) JANUARY 31, 2024

INDEX	1 Month	3 Months	1 Year	Year to Date	3 Years	5 Years	10 Years	Since May 31, 2017
MSCI Transatlantic Theme Rotation Select 100 Risk Control 10%	2.58	12.42	18.92	2.58	5.65	10.77	-	11.21
MSCI USA + EUROPE IMI	0.76	16.17	16.74	0.76	8.04	11.78	-	10.22

Index risk and return characteristics

(%) JANUARY 31, 2024

		ANNUALIZED STANDARD DEVIATION				
INDEX	3 Years	5 Years	10 Years	Since May 31, 2017		
MSCI Transatlantic Theme Rotation Select 100 Risk Control 10%	10.05	10.10	-	10.64		
MSCI USA + EUROPE IMI	17.56	18.77	-	17.48		

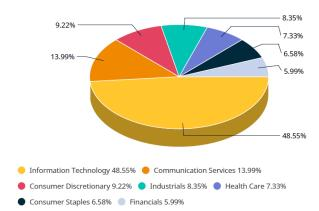


MSCI Transatlantic Theme Rotation Select 100 Index

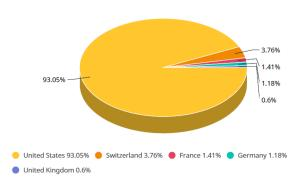
Top 10 constituents

	Sector	Index Wt. (%)
NVIDIA	Info Tech	5.96
ADVANCED MICRO DEVICES	Info Tech	5.75
META PLATFORMS A	Comm Srvcs	5.35
APPLE	Info Tech	4.50
AMAZON.COM	Cons Discr	4.47
ALPHABET A	Comm Srvcs	4.47
MICROSOFT CORP	Info Tech	4.32
ADOBE	Info Tech	3.95
JOHNSON & JOHNSON	Health Care	2.88
VISA A	Financials	2.86
Total		44.53

Sector Weights



Country Weights



Additional information

MSCI Transatlantic Theme Rotation Select 100 Risk Control 10%

•	Ticker	MXTTRC10		

ABOUT MSCI INC.

MSCI is a leading provider of critical decision support tools and services for the global investment community. With over 50 years of expertise in research, data and technology, we power better investment decisions by enabling clients to understand and analyze key drivers of risk and return and confidently build more effective portfolios. We create industry-leading research-enhanced solutions that clients use to gain insight into and improve transparency across the investment process. To learn more, please visit www.msci.com.

The information contained herein (the "Information") may not be reproduced or redisseminated in whole or in part without prior written permission from MSCI. The Information may not be used to verify or correct other data, to create indexes, risk models, or analytics, or in connection with issuing, offering, sponsoring, managing or marketing any securities, portfolios, financial products or other investment vehicles. Historical data and analysis should not be taken as an indication or guarantee of any future performance, analysis, forecast or prediction. None of the Information or MSCI index or other product or service constitutes an offer to buy or sell, or a promotion or recommendation of, any security, financial instrument or product or trading strategy. Further, none of the Information or any MSCI index is intended to constitute investment advice or a recommendation to make (or refrain from making) any kind of investment decision and may not be relied on as such. The Information is provided "as is" and the user of the Information assumes the entire risk of any use it may make or permit to be made of the Information. NONE OF MSCI INC. OR ANY OF ITS SUBSIDIARIES OR ITS OR THEIR DIRECT OR INDIRECT SUPPLIERS OR ANY THIRD PARTY INVOLVED IN THE MAKING OR COMPILING OF THE INFORMATION (EACH, AN "MSCI PARTY") MAKES ANY WARRANTIES OR REPRESENTATIONS AND, TO THE MAXIMUM EXTENT PERMITTED BY LAW, EACH MSCI PARTY HEREBY EXPRESSLY DISCLAIMS ALL IMPLIED WARRANTIES, INCLUDING WARRANTIES OF MERCHANTABILITY AND FITNESS FOR A PARTICULAR PURPOSE. WITHOUT LIMITING ANY OF THE FOREGOING AND TO THE MAXIMUM EXTENT PERMITTED BY LAW, IN NO EVENT SHALL ANY OF THE MSCI PARTIES HAVE ANY LIABILITY REGARDING ANY OF THE INFORMATION FOR ANY DIRECT, INDIRECT, SPECIAL, PUNITIVE, CONSEQUENTIAL (INCLUDING LOST PROFITS) OR ANY OTHER DAMAGES EVEN IF NOTIFIED OF THE POSSIBILITY OF SUCH DAMAGES. The foregoing shall not exclude or limited.

©2024 MSCI Inc. All rights reserved

