

# Consultation on potential enhancements to the Bloomberg Barclays MSCI Fixed Income SRI Indexes

**MARCH 2021** 

This consultation may or may not lead to the implementation of any or all of the proposed changes in the highlighted or any other Bloomberg Barclays MSCI indexes. Consultation feedback will remain confidential. Bloomberg/MSCI may publicly disclose feedback if specifically requested by specific market participants. In that case, the relevant feedback would be published together with the final results of the consultation.

© 2021 MSCI Inc. All rights reserved Please refer to the disclaimer at the end of this documen

#### Proposed enhancements to the Bloomberg Barclays MSCI Fixed Income SRI Indexes

Bloomberg (BBG)/MSCI are proposing a series of methodology changes aiming to enhance values-based exclusion screens used in the Bloomberg Barclays MSCI Fixed Income (FI) SRI Indexes to clarify their objectives, simplify their design and reflect the latest consensus in the market with regards to controversial activities.

No.	Proposed Enhancements
1	Introduce a screen for companies involved in Thermal Coal and/or Unconventional Oil & Gas (O&G) businesses with an aim to improve the climate risk profile of the SRI Indexes.
2	Alignment to MSCI ESG Framework i.e. categorize activities based on the level of involvement.

Bloomberg/MSCI invite feedback from market participants on or before **08 April 2021** and will announce the results of the consultation on or before **15 April 2021**.





# Proposed Enhancement 1 – To incorporate climate risk in SRI methodology

## **Incorporating Climate Risk in SRI Indexes**

#### Understanding the significance of climate risk:

- Regulatory scrutiny on climate risk considerations are increasing and may impose a significant short-term risk for some investors.
- The level of carbon footprint of the current Bloomberg Barclays MSCI Fixed Income SRI Indexes might not be aligned with some recent ESG and Climate benchmark labeling requirements.
- Incorporating Climate Risk may support investors in their ESG integration strategies.
- Some institutional ESG investors are seeking greater climate awareness to support their use of ESG Indexes.

ESG Objective of Bloomberg Barclays MSCI Fixed Income SRI Indexes	Enhancement Proposals	Rationale for Proposal
Negatively screen out issuers that may be involved in business lines or activities that are in conflict with investment policies, values or social norms	<ul> <li>Exclude companies involved in thermal coal and unconventional oil and gas businesses</li> <li>Exclude companies with Fossil Fuel (FF) Reserves.</li> </ul>	<ul> <li>Fossil Fuel reserves screen aims to divest from companies with stranded assets*.</li> <li>Additional revenue screen ensures exclusion of power generation companies that do not own fossil fuel reserves.</li> </ul>



\*Stranded assets are now generally accepted to be those assets that at some time prior to the end of their economic life (as assumed at the investment decision point), are no longer able to earn an economic return (i.e. meet the company's internal rate of return), as a result of changes associated with the transition to a low-carbon economy (lower than anticipated demand / prices).

## **Proposed Methodology Enhancements - 1**

Rationale for proposal is to have a set of exclusions<sup>1</sup> which -

- Help reduce index carbon footprint and exposure to stranded assets
- Are sensible and consistent with ESG objectives of the index
- Would likely not cause deterioration in overall ESG profile of the index
- Would likely not cause significant changes in the composition of the index

New Climate Screens	Proposal <sup>2</sup>
Thermal Coal (Mining and Sale) + Unconventional Oil & Gas (Extraction)	Exclude all companies deriving <b>any revenue</b> (either reported or estimated) from thermal coal mining or unconventional oil and gas extraction.
Thermal Coal (Power Generation)	Exclude all companies deriving <b>5%</b> or more revenue (either reported or estimated) from thermal coal-based power generation.
Fossil Fuel Reserves Ownership	Exclude all companies with evidence of owning proven & probable coal reserves and/or proven oil and natural gas reserves used for energy purposes
<ol> <li>Implemented as additional sci sorting, weighting, are not cha</li> <li>Exact definitions of screens and</li> </ol>	



# Proposed Enhancement 2 – To align SRI exclusion screens under MSCI's revised ESG framework

#### **Basis for ESG SRI Screen Migration**

#### **Objective**:

MS

To migrate the current SRI\*ESG exclusion screens to align with the MSCI ESG Framework and to the latest version of MSCI Standard SRI Indexes.

#### Advantages of migration to the new framework

- ✓ Clearer focus on the intent of exclusion (primary vs. secondary involvement e.g., Tobacco producer vs. retailer)
- Would remove over-exclusion in certain screens to align with the primary objective of the index, which is focused on Values
- ✓ Will remove absolute thresholds and categorize activities based on the level of involvement



\*Bloomberg Barclays MSCI Fixed Income SRI

#### **Proposed Methodology Enhancements - 2**

Align Bloomberg Barclays MSCI FI SRI exclusion screen with MSCI Standard SRI Indexes.

	Most Restrictive <sup>1</sup>	Highly Restrictive <sup>1</sup>	Moderately Restrictive <sup>1</sup>	Least Restrictive <sup>1</sup>
Proposed Values- based screens for the SRI Index	Controversial weapons	<ul> <li>Nuclear weapons</li> <li>Civilian firearms</li> <li>Tobacco</li> </ul>	<ul> <li>Alcohol</li> <li>Gambling</li> <li>Conventional weapons</li> <li>Adult Entertainment</li> <li>GMO</li> <li>Nuclear power</li> </ul>	-

<sup>1</sup> Details mentioned in the Appendix





# Simulated impact of enhancements on Bloomberg Barclays MSCI USD Corporate Bond SRI Index

#### Simulated impact of enhancements on Bloomberg Barclays MSCI USD Corporate Bond SRI Index

The proposed exclusion screens resulted in ~39% lower Carbon Intensity while maintaining similar characteristics compared to the current indexes

Key Metrics*	Bloomberg Barclays USD Corp Index	Bloomberg Barclays MSCI USD Corp SRI Index	Proposal Bloomberg Barclays MSCI USD Corp SRI Index
Number of constituents	6647	5616	5219
Yield**	1.74	1.69	1.67
OAD	8.84	8.60	8.58
OAS (bps)	96	92	92
Index Rating	A3	A3	A3
Transition Turnover (%)			6.31***
Included in Transition			40 (6 Issuers)
Deleted in Transition			437 (50 Issuers)

ESG Metrics*	ESG Metrics* Bloomberg Barclays USD Corp Index B		Proposal Bloomberg Barclays MSCI USD Corp SRI Index
ESG score	5.42	5.45	5.43
ESG leaders (AAA-AA) (%)	18.7	18.3	19.0
ESG laggards (B-CCC) (%)	6.5	6.7	6.9
Environmental pillar score	6.6	6.7	6.8
Weighted Average Carbon Intensity	287.8	140.1	85.0



# Sector Distribution: Bloomberg Barclays MSCI USD Corporate Bond SRI Index

#### Sector Distribution - %Market Value

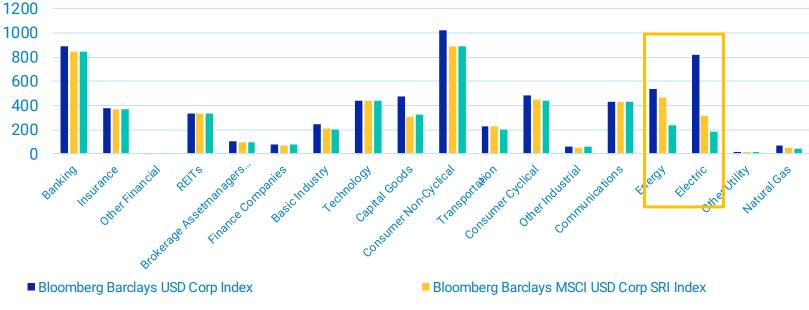




\*As of December 31, 2020, based on Bloomberg Classification

#### Sector Distribution: Bloomberg Barclays MSCI USD Corporate Bond SRI Index

#### Sector Distribution - Number of Bonds



Proposal Bloomberg Barclays MSCI USD Corp SRI Index



\*As of December 31, 2020, based on Bloomberg Classification

#### **Simulated Impact – Top issuer additions**

Ticker*	Issuer Name	Parent Weight	Prior Exclusion Reason
GE	General Electric	0.74%	<b>Nuclear Power:</b> GE designs and manufactures nuclear reactors, such as boiling water reactors and fast breeder reactors. Now, with focus being on primary involvement in nuclear power generation, GE becomes eligible.
RIOLN	Rio Tinto Alcan	0.12%	<b>Nuclear Power:</b> Rio Tinto, through its subsidiary Energy Resources of Australia Ltd., produces uranium oxide and was flagged under nuclear uranium mining. Now, with focus being on primary involvement in nuclear power generation, Rio Tinto becomes eligible.
MASSIN	Massachusetts Institute Of Technology	0.06%	<b>Military Weapons:</b> Massachusetts Institute of Technology (MIT) develops defense systems against ballistic and cruise missiles with total global weapons revenue of 9.99%. Conventional Weapons category falls under 'moderately restrictive' in proposed values and the new revenue threshold of secondary involvement in 15% (from 5% earlier) and hence MIT becomes eligible
ANGSJ	Anglogold Holdings	0.01%	<b>Nuclear Power:</b> AngloGold Ashanti produces uranium oxide as a by-product from its wholly owned Great Noligwa, Kopanang, and Moab Khotsong mines in South Africa and was flagged under nuclear uranium mining. Now, with focus being on primary involvement in nuclear power generation, Anglogo holdings becomes eligible.
OSK	Oshkosh Corporation	0.01%	<b>Military Weapons:</b> Oshkosh designs and manufactures tactical vehicles for combat with total global weapons revenue of 5.50%. Conventional Weapons category falls under 'moderately restrictive' in proposed values and the new revenue threshold of secondary involvement in 15% (from 5% earlier) and hence Oshkosh becomes eligible
FLIR	FLIR Systems	0.01%	<b>Military Weapons:</b> FLIR Systems develops and manufactures weapon-mounted thermal and infrared imaging systems with total global weapons revenue of 5.50%. Conventional Weapons category falls under 'moderately restrictive' in proposed values and the new revenue threshold of secondary involvement in 15% (from 5% earlier) and hence Flir System becomes eligible.

\*If Bloomberg Barclays MSCI USD Corporate Bond SRI Index was transitioned to proposed methodology as of 31st Dec 2020.

#### **Simulated Impact – Top issuer deletions**

Ticker*	Issuer Name	Parent Weight	Current Bloomberg Barclays MSCI USD Corp SRI Index Weight	Exclusion Reason
ХОМ	Exxon Mobil Corp	0.58%	0.69%	Thermal Coal, Fossil Fuel
BPLN	BP Capital	0.51%	0.60%	Thermal Coal, Fossil Fuel
KMI	Kinder Morgan EN	0.44%	0.52%	Thermal Coal, Fossil Fuel
BNSF	Burlington North	0.37%	0.44%	Thermal Coal, Fossil Fuel
CVX	Chevron USA Inc	0.33%	0.39%	Thermal Coal, Fossil Fuel
TRPCN	TransCanada Pl	0.26%	0.31%	Nuclear Power
TOTAL	Total Cap Intl	0.24%	0.28%	Thermal Coal, Fossil Fuel
СОР	ConocoPhillips Co	0.23%	0.27%	Thermal Coal, Fossil Fuel
PEG	Public Service	0.20%	0.24%	Nuclear Power
PPL	Ppl Capital FDG	0.17%	0.20%	Thermal Coal



\*Top 10 Ineligible Issuers by %Market Value. Complete list provided in Appendix. If Bloomberg Barclays MSCI USD Corporate Bond SRI Index was transitioned to proposed methodology as of 31st Dec 2020.



## Simulated impact of enhancements on Bloomberg Barclays MSCI EUR Corporate Bond SRI Index

#### Simulated impact of enhancements on Bloomberg Barclays MSCI EUR Corporate Bond SRI Index

The proposed exclusion screens resulted in ~16% lower Carbon Intensity while maintaining similar characteristics compared to the current indexes

Key Metrics*	Bloomberg Barclays EUR Corp Index	Bloomberg Barclays MSCI EUR Corp SRI Index	Proposal Bloomberg Barclays MSCI EUR Corp SRI Index
Number of constituents	3126	2753	2625
Yield**	0.22	0.20	0.20
OAD	5.27	5.20	5.16
OAS (bps)	92	90	90
Index Rating	A3	A3	A3
Transition Turnover (%)			6.24***
Included in Transition			22 (3 Issuers)
Deleted in Transition			150 (24 Issuers)

ESG Metrics*	Bloomberg Barclays EUR Corp Index	Bloomberg Barclays MSCI EUR Corp SRI Index	Proposal Bloomberg Barclays MSCI EUR Corp SRI Index
ESG score	6.5	6.6	6.6
ESG leaders (AAA-AA) (%)	40.9	41.2	42.5
ESG laggards (B-CCC) (%)	4.1	2.4	2.0
Environmental pillar score	6.9	7.0	7.1
Weighted Average Carbon Intensity	132.9	114.4	95.6

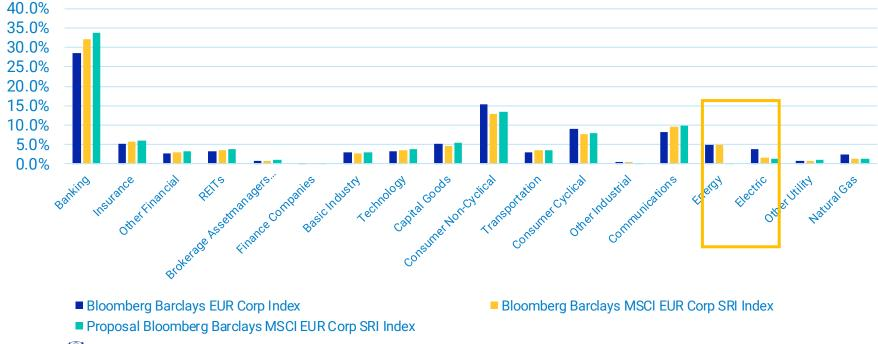
MSCI

\*As of December 31, 2020

\*\*\* Maintenance = 2.65, Additions = 0.47%, Deletions = 3.12% Information Classification: GENERAL

#### Sector Distribution Bloomberg Barclays MSCI EUR Corp SRI Index

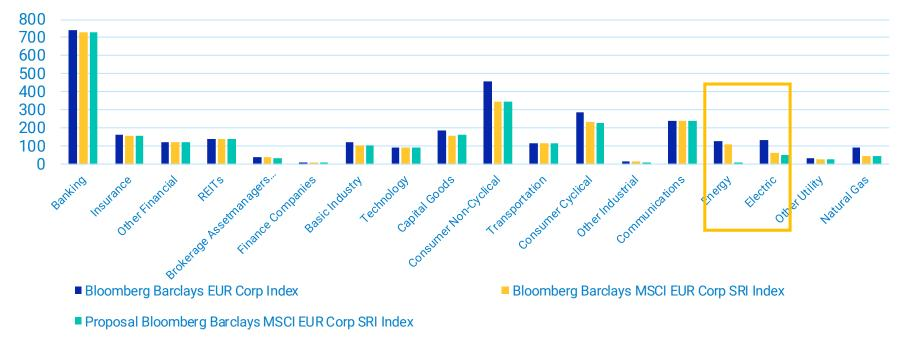
#### Sector Distribution (%Market Value)



\*As of December 31, 2020, based on Bloomberg Classification

#### Sector Distribution Bloomberg Barclays MSCI EUR Corp SRI Index

#### Number of Bonds - Sector Distribution





\*As of December 31, 2020, based on Bloomberg Classification

#### **Simulated Impact – Top issuer additions**

Ticker*	Issuer Name	Parent Weight	Prior Exclusion Reason
GE	General Electric	0.42%	<b>Nuclear Power:</b> GE designs and manufactures nuclear reactors, such as boiling water reactors and fast breeder reactors. Now, with focus being on primary involvement in nuclear power generation, GE becomes eligible.
BASGR	BASF SE	0.34%	<b>Genetic Engineering (GMO):</b> BASF, through its wholly-owned subsidiary, BASF Plant Science, develops genetically modified plants including rice, soybeans, and corn with total revenue from genetic engineering of 2%. GMO category falls under 'moderately restrictive' in proposed values and the new revenue threshold of in 5% (from 0% earlier) and hence BASF becomes eligible
RIOLN	Rio Tinto Alcan	0.02%	<b>Nuclear Power:</b> Rio Tinto, through its subsidiary Energy Resources of Australia Ltd., produces uranium oxide and was flagged under nuclear uranium mining. Now, with focus being on primary involvement in nuclear power generation, Rio Tinto becomes eligible.

\* If Bloomberg Barclays MSCI EUR Corporate Bond SRI Index was transitioned to proposed methodology as of 31st Dec 2020.



#### **Simulated Impact – Top issuer deletions**

Ticker*	Issuer Name	Parent Weight	Current Bloomberg Barclays MSCI EUR Corp SRI Index Weight	Exclusion Reason
TOTAL	Total Cap Intl	1.21%	1.41%	Thermal Coal, Fossil Fuel
BPLN	BP Capital	0.93%	1.08%	Thermal Coal, Fossil Fuel
ENIIM	ENI Spa	0.69%	0.80%	Thermal Coal, Fossil Fuel
OMVAV	OMV AG	0.44%	0.51%	Fossil Fuel
CFRVX	Richemont Int	0.27%	0.31%	Civilian Firearms
СКНН	CK HUTCHISON FIN	0.21%	0.24%	Fossil Fuel
GLENLN	Glencore Finance	0.21%	0.24%	Thermal Coal, Fossil Fuel
SLB	Schlumberger Fin	0.20%	0.24%	Fossil Fuel
ХОМ	Exxon Mobil Corp	0.18%	0.21%	Thermal Coal, Fossil Fuel
REPSM	Repsol Intl Fin	0.17%	0.20%	Fossil Fuel



\*Top 10 Ineligible Issuers by %Market Value. Complete list provided in Appendix. If Bloomberg Barclays MSCI EUR Corporate Bond SRI Index was transitioned to proposed methodology as of 31st Dec 2020.





#### **ESG Definitions: Modification to current screens**

BISR Screen	Existing Definition	New Definition
Alcohol	<ul> <li>Excludes all issuers classified as alcohol producers that earn more than 5% in revenue, or more than \$500 million in revenue, from alcohol-related products.</li> </ul>	<ul> <li>All companies deriving 5% or more revenue from the production of alcohol related products</li> <li>All companies deriving 15% or more aggregate revenue from the production, distribution, retail and supply of alcohol-related products</li> </ul>
Tobacco	<ul> <li>Excludes all issuers classified as tobacco producers or distributors, retailers, or suppliers that derive 15% or more of their revenue from tobacco-related products.</li> </ul>	<ul> <li>All companies classified as a "Producer"</li> <li>All companies deriving 5% or more aggregate revenue from the production, distribution, retail, supply and licensing of tobacco-related products</li> </ul>
Gambling	• Excludes all issuers classified as involved in gambling operations or support that earn more than 5% in revenue, or more than \$500 million in revenue, from gambling-related activities.	<ul> <li>All companies deriving 5% or more revenue from ownership of operation of gambling-related business activities</li> <li>All companies deriving 15% or more aggregate revenue from gambling related business activities</li> </ul>
GMO	<ul> <li>Companies that derive any revenue from activities like genetically modifying plants, such as seeds and crops, and other organisms intended for agricultural use or human consumption.</li> <li>Companies that are only involved in GMO Research &amp; Development activities are not excluded.</li> </ul>	<ul> <li>All companies deriving 5% or more revenue from activities like genetically modifying plants, such as seeds and crops, and other organisms intended for agricultural use or human consumption</li> </ul>
Adult Entertainment	• Excludes all issuers classified as adult entertainment producers that earn more than 5% in revenue, or more than \$500 million in revenue, from adult entertainment materials.	<ul> <li>All companies deriving 5% or more revenue from the production of adult entertainment materials</li> <li>All companies deriving 15% or more aggregate revenue from the production, distribution and retail of adult entertainment materials</li> </ul>

#### **ESG Definitions: Modification to current screens**

BISR Screen	Existing Definition	New Definition
Nuclear Weapons	<ul> <li>Excludes all issuers classified as involved in manufacturing of nuclear weapons, nuclear weapons components.</li> </ul>	<ul> <li>Excludes all issuers classified as involved in manufacturing of nuclear weapons, nuclear weapons components, manufacturing or assembly of nuclear weapons delivery platforms, or components of nuclear-exclusive delivery platforms</li> </ul>
Conventional Weapons Controversial Weapons	<ul> <li>Excludes all issuers that earn more than 5% in revenue, or more than \$500 million, from manufacturing conventional weapons, conventional weapons components, or conventional weapons support systems and services.</li> </ul>	<ul> <li>All companies deriving 5% or more revenue from the production of conventional weapons and components</li> <li>All companies deriving 15% or more aggregate revenue from weapons systems, components, and support systems and services</li> </ul>
	• Excludes all issuers classified as involved in manufacturing of chemical and biological weapons components, cluster munitions, landmines or depleted uranium weapons.	<ul> <li>All companies with any tie to Controversial Weapons (cluster munitions, landmines, depleted uranium weapons, biological/chemical weapons, blinding lasers, non-detectable fragments and incendiary weapons)</li> </ul>
Civilian Firearms	• Excludes all issuers classified as civilian firearms producers or retailers that derive 5% or more of their revenue, or more than \$20 million in revenue, from civilian firearms-related products.	<ul> <li>All companies classified as "Producer" of firearms and small arms ammunitions for civilian markets. It does not include companies that cater to the military, government, and law enforcement markets</li> <li>All companies deriving 5% or more aggregate revenue from the production and distribution (wholesale or retail) of firearms or small arms ammunition intended for civilian use</li> </ul>
Nuclear Power	<ul> <li>Excludes all issuers classified as nuclear utilities or involved in uranium mining, designing nuclear reactors, or enrichment of fuel for nuclear reactors.</li> <li>Excludes all issuers that earn 15% or more revenues as a supplier to the nuclear power industry</li> </ul>	<ul> <li>All companies generating 5% or more of their total electricity from nuclear power in a given year</li> <li>All companies that have 5% or more of installed capacity attributed to nuclear sources in a given fiscal year</li> <li>All companies deriving 15% or more aggregate revenue from nuclear power activities</li> </ul>

#### **ESG Definitions: New Screens**

- THERMAL\_COAL\_MAX\_REV\_PCT The maximum percentage of revenue (either reported or estimated) greater than 0% that a company derives from the mining of thermal coal (including lignite, bituminous, anthracite and steam coal) and its sale to external parties. It excludes: revenue from metallurgical coal; coal mined for internal power generation (e.g. in the case of vertically integrated power producers); intra-company sales of mined thermal coal; and revenue from coal trading.
- GENERAT\_MAX\_REV\_THERMAL\_COAL The maximum percentage of revenue (either reported or estimated) that a company derives from the thermal coal based power generation.
- UNCONV\_OIL\_GAS\_MAX\_REV\_PCT The maximum percentage of revenue (either reported or estimated) greater than 0% that a company derives from unconventional oil and gas. It includes revenues from oil sands, oil shale (kerogen-rich deposits), shale gas, shale oil, coal seam gas, and coal bed methane. It excludes all types of conventional oil and gas production including Arctic onshore/offshore, deepwater, shall ow water and other onshore/offshore.
- Ex FF (Ex Fossil Fuel) This screen identifies companies, regardless of their industries, with evidence of owning fossil fuel reserves used most likely for energy applications. For high-intensity industries (belonging to Energy and Utilities GICS Sector & Diversified Metals & Mining GICS Sub-Industry), this factor flags companies with evidence of fossil fuel reserves (excluding Metallurgical Coal). For other industries, it flags companies with evidence of fossil fuel reserves (excluding revenue from business segments associated with energy application of fossil fuels such as Thermal Coal mining, Oil & Gas exploration & production and downstream activities e.g. refining; distribution & retail; pipeline & transportation; trading and fossil fuel-based power generation.



## ESG Exclusions Framework(1/2)

The standard screens are based on MSCI ESG Research's Exclusions framework and can be used to implement values-based exclusions in indexes in a simple and consistent manner.

Screen	Factor	Most Restrictive / Zero Tolerance	-	thly ictive	Modera Restric	-	Least Restrictive		Restriction Levels
	FREQU	IENTLY USED SCREENS	5						
Alcohol	Producer	•	•		≥ 5%		≥ 10%		
	Distributor	•						1	
	Retailer	•		≥ 5%		≥ 15%			
	Supplier	•							
	Licensor	•					l r		
	Ownership Of/By	•							Absolute
Civilian Firearms	Producer: Automatic	•	•		5% ≥ 5%		● AND ≥ 10%	Tie vs.	
	Producer: Semi-Automatic	•	•					K	Revenue Threshold*
	Producer	•	•	≥ 5%		≥ 15%			
	Producer: Ammunition	•	•						
	Retailer and Distributor	•							
	Ownership Of/By	•							
Conventional Weapons	Conventional Weapons Systems	•	•		% ≥ 5%		≥ 10%		
	Conventional Weapons Components	•		≥ 5%		≥ 15%	2 10%	2 10%	
	Support Systems and Services	•						1	
	Ownership Of/By	•							
Gambling	Operations	•	•		≥ 5%		≥ 10%	1	
	Support	•		≥ 5%		≥ 15%			
	Licensor	•							
	Ownership Of/By	•						1	

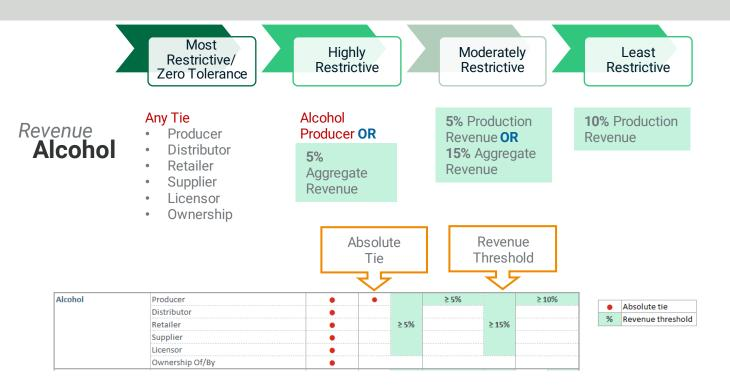


#### ESG Exclusions Framework(2/2)

Screen	Factor	Most Restrictive / Zero Tolerance	Highly Restrictive	Moderately Restrictive	Least Restrictive
	FREQU	ENTLY USED SCREENS	;		
Nuclear Power	Utility	•	● ≥ 5%	Generation / Installed Capacity / ≥15% Revenue ≥ 5%	Generation / Installed Capacity / Revenue ≥ 10%
	Supplier	•			
	Ownership Of/By	•			
Nuclear Weapons	Warheads & Missiles	•	•	•	•
	Intended-use Components	•	•	•	•
	Nuclear Exclusive Delivery Platforms	•	•	•	
	Nuclear Weapons Support Services	•	•		
	Dual-use Components	•	•		
	Dual-use Delivery Platforms	•	•		
	Components of Nuclear Exclusive Delivery Platforms	•	٠		
	Components of Dual-use Delivery Platforms	•			
	Ownership Of/By	•			
Tobacco	Producer	•	•	≥ 5%	≥ 10%
	Distributor	•			
	Retailer	•	≥ 5%	≥ 15%	
	Supplier	•			
	Licensor	•			
	Ownership Of/By	•			

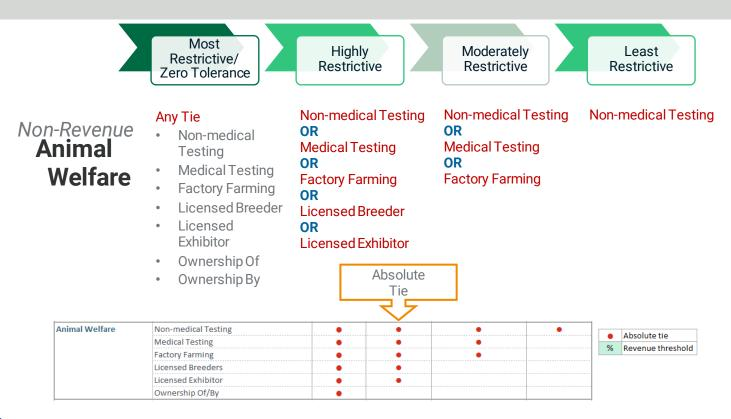


#### **Example of Revenue Screen: Alcohol**





#### **Example of Non-Revenue Screen: Animal Welfare**





#### Simulated Impact – USD deletions (1/2)

Ticker*	Issuer Name	Parent Weight	Current Bloomberg Barclays MSCI USD SRI Index Weight	Bloomberg Classification
XOM	Exxon Mobil Corp	0.58%	0.69%	Energy
BPLN	Bp Cap Mkts Amer	0.51%	0.60%	Energy
KMI	Kinder Morgan En	0.44%	0.52%	Energy
BNSF	Burlington North	0.37%	0.44%	Energy
CVX	Chevron Usa Inc	0.33%	0.39%	Energy
TRPCN	Transcanada Pl	0.26%	0.31%	Transportation
TOTAL	Total Cap Intl	0.24%	0.28%	Energy
COP	Conocophil Co	0.23%	0.27%	Energy
PEG	Public Service	0.20%	0.24%	Energy
PPL	Ppl Capital Fdg	0.17%	0.20%	Energy
NI	Nisource Inc	0.15%	0.18%	Electric
CNQCN	Can Natural Res	0.14%	0.17%	Electric
SUCN	Suncor Inc	0.13%	0.16%	Natural Gas
CMS	Consumers Energy	0.12%	0.14%	Basic Industry
HES	Hess Corp	0.10%	0.12%	Energy
GLPI	Glp Cap/Fin Ii	0.09%	0.10%	Energy
DVN	Devon Energy	0.08%	0.09%	Electric
EOG	Eog Resources In	0.08%	0.09%	Basic Industry
PSD	Puget Sound Enrg	0.08%	0.09%	Energy
NUE	Nucor Corp	0.07%	0.09%	Consumer Cyclical
WEC	Wisc Elec Power	0.07%	0.09%	Energy
MRO	Marathon Oil Cor	0.07%	0.08%	Energy
CXO	Concho Res/Midla	0.07%	0.08%	Electric
LNT	Interstate P&L	0.07%	0.08%	Basic Industry

\* If Bloomberg Barclays MSCI USD Corp SRI Index was transitioned to proposed control of 31st Dec 2020.

#### Simulated Impact – USD deletions (2/2)

Ticker*	Issuer Name	Parent Weight	Current Bloomberg Barclays MSCI USD SRI Index Weight	Bloomberg Classification
TCKBCN	Teck Resourc	0.06%	0.07%	Basic Industry
SLB	Schlumberger Inv	0.05%	0.06%	Energy
ВКН	Black Hills Corp	0.05%	0.06%	Electric
AES	Ipalco Entprs In	0.05%	0.06%	Electric
РСР	Precision Cast	0.04%	0.05%	Capital Goods
HSECN	Husky Energy Inc	0.04%	0.05%	Energy
EMACN	Emera Us Finance	0.04%	0.04%	Electric
NFG	National Fuel Ga	0.03%	0.04%	Energy
XEC	Cimarex Energy	0.03%	0.04%	Energy
TE	Tampa Electric	0.03%	0.04%	Electric
OGE	Oklahoma Gas & E	0.03%	0.03%	Electric
CPGX	Columbia Pipelin	0.03%	0.03%	Energy
PXD	Pioneer Natural	0.02%	0.03%	Energy
FE	Ohio Edison Co	0.02%	0.03%	Electric
CELARA	Celulosa Arauco	0.02%	0.03%	Basic Industry
ENELCH	Enel Chile Sa	0.02%	0.02%	Electric
WGL	Washington Gas	0.01%	0.02%	Natural Gas
IDA	Idaho Power Co	0.01%	0.01%	Electric
NWE	Northwestern Crp	0.01%	0.01%	Electric
ENIIM	Lasmo (Usa) Inc	0.01%	0.01%	Energy
ENELGX	Endesa (Chile)	0.01%	0.01%	Electric



#### **Simulated Impact – EUR deletions**

Ticker*	Issuer Name	Parent Weight	Current Bloomberg Barclays MSCI EUR SRI Index Weight	Bloomberg Classification
СКНСТН	Ck Hutchison	0.17%	0.20%	Communications
SSELN	Sse Plc	0.17%	0.20%	Electric
IREIM	Iren Spa	0.13%	0.15%	Electric
AALLN	Anglo American	0.10%	0.11%	Basic Industry
MOLHB	Mol Hungarian	0.06%	0.07%	Energy
КМІ	Kinder Morgan	0.05%	0.06%	Energy
PKNPW	Orlen Capital	0.03%	0.04%	Energy
KKR	Kkr Gr Fin Co	0.03%	0.03%	Brokerage Assetmanagers Exchanges
SIGMA	Sigma Alimentos	0.03%	0.03%	Consumer Non-Cyclical
GALPNA	Galp Gas Natural	0.02%	0.03%	Natural Gas
CKINF	Cheung Kong Infr	0.02%	0.03%	Other Industrial
ORGAU	Origin Ener Fin	0.02%	0.03%	Electric
TPEPW	Tauron Polska Sa	0.02%	0.02%	Electric
BRLS	Borealis Ag	0.01%	0.01%	Basic Industry



\* If Bloomberg Barclays MSCI EUR Corp SRI Index was transitioned to proposed methodology as of 31st Dec 2020.

#### **About MSCI**

MSCI is a leading provider of critical decision support tools and services for the global investment community. With over 50 years of expertise in research, data and technology, we power better investment decisions by enabling clients to understand and analyze key drivers of risk and return and confidently build more effective portfolios. We create industry-leading research-enhanced solutions that clients use to gain insight into and improve transparency across the investment process. To learn more, please visit <u>www.msci.com</u>.



#### **Contact us**

AMERICAS		EUROPE,	MIDDLE EAST & AFRICA	ASIA PAC	IFIC
Americas	+1 888 588 4567 *	Cape Town	+ 27 21 673 0100	China North	108008521032*
Atlanta	+ 1 404 551 3212	Frankfurt	+ 49 69 133 859 00	China South	n 108001521032*
Boston	+ 1 617 532 0920	Geneva	+ 41 22 817 9777	Hong Kong	+ 852 2844 9333
Chicago	+ 1 312 675 0545	London	+ 44 20 7618 2222	Mumbai	+ 91 22 6784 9160
Monterrey	+ 52 81 1253 4020	Milan	+ 39 02 5849 0415	Seoul	0079885213392*
New York	+ 1 212 804 3901	Paris	0800915917*	Singapore	800 852 3749 *
San Francisc	co +1 415 836 8800			Sydney	+ 61 2 9033 9333
São Paulo	+ 55 11 3706 1360			Taipei	00801127513*
Toronto	+ 1 416 628 1007			Thailand	0018001562077181*
* = toll free msci.com <u>clientservice</u> esgclientserv	@msci.com /ice@msci.com			Tokyo	+81 3 5290 1555



The process for submitting a formal index complaint can be found on the index regulation page of MSCI's website at: https://www.msci.com/index-regulation.

#### **Notice and disclaimer**

This document and all of the information contained in it, including without limitation all text, data, graphs, charts (collectively, the "Information") is the property of MSCI inc. or its subsidiaries (collectively, "MSCI"), or MSCI's licensors, direct or indirect suppliers or any third party involved in making or compiling any Information (collectively, with MSCI, the "Information Providers") and is provided for informational purposes only. The Information may not be modified, reverse-engineered, reproduced or redisseminated in whole or in part without prior written permission from MSCI. All rights in the Information are reserved by MSCI and/or its Information Providers.

The Information may not be used to create derivative works or to verify or correct other data or information. For example (but without limitation), the Information may not be used to create indexes, databases, risk models, analytics, software, or in connection with the issuing, offering, sponsoring, managing or marketing of any securities, portfolios, financial products or other investment vehicles utilizing or based on linked to, tracking or otherwise derived from the Information or any other MSCI data, information, products or services.

The user of the Information assumes the entire risk of any use it may make or permit to be made of the Information. NONE OF THE INFORMATION PROVIDERS MAKES ANY EXPRESS OR IMPLIED WARRANTIES OR REPRESENTATIONS WITH RESPECT TO THE INFORMATION (OR THE RESULTS TO BE OBTAINED BY THE USE THEREOF), AND TO THE MAXIMUM EXTENT PERMITTED BY APPLICABLE LAW, EACH INFORMATION PROVIDER EXPRESSLY DISCLAIMS ALL IMPLIED WARRANTIES (INCLUDING, WITHOUT LIMITATION, ANY IMPLIED WARRANTIES OF ORIGINALITY, ACURACY, TIMELINESS, INON-INFRINGEMENT, COMPLETENESS, MERCHANTABILITY AND FITNESS FOR A PARTICULAR PURPOSE) WITH RESPECT TO ANY OF THE INFORMATION.

Without limiting any of the foregoing and to the maximum extent permitted by applicable law, in no event shall any hformation Provider have any liability regarding any of the Information for any direct, indirect, special punitive, consequential (including lost profits) or any other damages even if notified of the possibility of such damages. The foregoing shall not exclude or limit any liability that may not by applicable law be excluded or limited, including without limitation (as applicable), any liability for death or personal injury to the extent that such injury results from the neglogence or willful default of itself, its entry ands, agents or sub-contractors.

Information containing any historical information, data or analysis should not be taken as an indication or guarantee of any future performance, analysis, forecast or prediction. Past performance does not guarantee future results.

The Information should not be relied on and is not a substitute for the skill, judgment and experience of the user, its management, employees, advisors and/or clients when making investment and other business decisions. All Information is impersonal and not tailored to the needs of any person, entity or group of persons.

None of the Information constitutes an offer to sell (or a solicitation of an offer to buy), any security, financial product or other investment vehicle or any trading strategy.

It is not possible to invest directly in an index. Exposure to an assetclass or trading strategy or other category represented by an index is only available through third party investable instruments (if any) based on that index. MSCI does not issue, sponsor, endorse, market offer, review or otherwise express any opinion regarding any fund, ETF, derivative or other security, investment, financial product or trading strategy that is based on, linked to or seeks to provide an investment return related to the performance of any MSCI index (collectively, "index Linked Investments"). MSCI makes no assurance that any Index Linked Investments will accurately track index performance or provide positive investment returns. MSCI Inc. is not an investment adviser or fiduciary and MSCI makes no representation regarding the advisability of investing in any Index Linked Investments.

Index returns do not represent the results of actual trading of investible assets/securities. MSCI maintains and calculates indexes, but does not manage actual assets. Index returns do not reflect payment of any sales charges or fees an investor may pay to purchase the securities underlying the index or Index Linked Investments. The imposition of these fees and charges would cause the performance of an Index Linked Investment to be different than the MSCI index performance.

The Information may contain back tested data. Back-tested performance is not actual performance, but is hypothetical. There are frequently material differences between back tested performance results and actual results subsequently achieved by any investment strategy.

Constituents of MSCI equity indexes are listed companies, which are included in or excluded from the indexes according to the application of the relevant index methodologies. Accordingly, constituents in MSCI equity indexes may include MSCI Inc., clients of MSCI or suppliers to MSCI. Inclusion of a security within an MSCI index is not a recommendation by MSCI to buy, sell, or hold such security, nor is it considered to be investment advice.

Data and information produced by various affiliates of MSCI Inc., including MSCIESG Research LLC and Barra LLC, may be used in calculating certain MSCI indexes. More information can be found in the relevant index methodologies on www.msci.com.

MSCI receives compensation in connection with licensing its indexes to third parties. MSCI Inc.'s revenue includes fees based on assets in Index Linked Investments. Information can be found in MSCI Inc.'s company filings on the Investor Relations section of www.msci.com.

MSCI ESG Research LLC is a Registered Investment Adviser under the Investment Advisers Act of 1940 and a subsidiary of MSCI Inc. Except with respect to any applicable products or services from MSCI ESG Research, neither MSCI nor any of its products or services recommends, endorses, approves or otherwise expresses any opinion regarding any issuer, securities, financial products or ins truments or trading strategies and MSCI's products or services are not intended to constitute investment advice or a recommendation to make (or refrain from making) any kind of investment decision and may not be relied on as such. Issuers mentioned or induded in any MSCI ESG Research materials may include MSCI Inc., clients of MSCI or suppliers to MSCI, and may also purchase research or other products or services from MSCI ESG Research. MSCI ESG Research materials, including materials utilized in any MSCI ESG Indexes or other products, have not been submitted to, nor received approval from, the United States Securities and Exchange Commission or any other regulatory body.

Any use of or access to products, services or information of MSCI requires a license from MSCI. MSCI, Barra, RiskMetrics, IPD and other MSCI brands and product names are the trademarks, service marks, or registered trademarks of MSCI or its subsidiaries in the United States and other jurisdictions. The Global Industry Classification Standard (GICS) was developed by and is the exclusive property of MSCI and Standard & Poor's. "Global Industry Classification Standard (GICS)" is a service mark of MSCI and Standard & Poor's.

Privacy notice: For information about how MSCI collects and uses personal data, please refer to our Privacy Notice at https://www.msci.com/privacy-pledge.

