

Consultation on Proposed Changes to MSCI Thematic Index Methodologies

PROPOSAL FOR CONSULTATION

This consultation may or may not lead to the implementation of any or all of the proposed changes in the highlighted or any other MSCI indexes. Consultation feedback will remain confidential. MSCI may publicly disclose feedback if specifically requested by specific market participants. In that case, the relevant feedback would be published together with the final result of the consultation.

April 2022

Table of Contents

- 1. Summary of Proposed Changes
- 2. Analysis of Proposed Change 1
- 3. Analysis of Proposed Change 2
- 4. Analysis of Proposed Change 3
- 5. Appendix 1 Enhancement of MSCI Thematic Exposure Standard product and MSCI Thematic Indexes
- 6. Appendix 2 List of MSCI Thematic Indexes in scope of this consultation



Summary

MSCI presents a consultation with proposals for three changes to MSCI Thematic Index methodologies* following the <u>upcoming enhancement</u>** of the MSCI Thematic Exposure Standard (TES).

MSCI invites feedback from market participants on or before April 18, 2022; and will announce the results of the consultation on or before April 22, 2022. Changes, if any, would be implemented effective June 1, 2022.





Summary of proposed changes

Proposed Changes to MSCI Thematic Index Methodologies

S. No	Current	Proposed Change	Expected Benefit(s)
1.	A pertinent SIC Code may be deleted from the list of selected SIC Codes ¹ if a company whose business segment is in the 'selected list of business segments' ¹ is deleted from the parent universe. This may lead to the deletion of other "relevant" companies from the index.	Implement SIC code buffering as a mechanism to retain a SIC Code in the selected list for 2 years.	Reduce risk of deletion of pertinent SIC codes and hence of relevant companies from the thematic index. Reduces index turnover and improves robustness of index rebalance.
2.	For companies which do not declare any revenue (e.g., they only have costs) or declare negative revenue (e.g., via certain accounting treatments), relevance scores (RS) would be calculated as 0, except for the Genomic Innovation ² theme.	Use segment assets for such companies as a fallback scaling factor to facilitate a non-zero relevance score. That is, extend the fallback logic of the Genomic Innovation theme to all themes.	Mitigate risk of constituent deletion if a particular company does not report revenues in one fiscal year (and so avoid reverse turnover). Facilitate inclusion of companies with relevant business activities which may be pre-revenue.
3.	Relevance score of 25% is used to select companies for the MSCI ACWI IMI Blockchain Economy ³ Index at rebalance.	Reduce the threshold to 15% for the MSCI ACWI IMI Blockchain Economy Index only.	Improve the theme representation and NOC stability of the index.

Information Classification: GENERAL

^{1:}Please refer to section 3.3.3 and 3.3.4 of the MSCI Thematic Relevance Score Methodology

MSCI

3:Please refer to section 2.6.2 of the methodology document of the ACWI IMI Genomic Innovation Index here -https://www.msci.com/index-methodology 3:Please refer to section 2.6.3 of the methodology document of the ACWI IMI Blockchain Economy Index here -https://www.msci.com/index-methodology



Proposed Change 1

SIC CODE BUFFERING

Rationale for Proposed Change 1

- A pertinent SIC Code may be deleted from the list of selected SIC Codes if a company whose business segment is in the 'selected list of business segments' is deleted from the parent universe. However, the deletion of such a company from the universe need not invalidate the SIC Code's linkage to the theme.
- Pertinent SIC Codes dropped from the list of selected SIC Codes* can lead to a decrease in the relevance score of other companies leading to those stocks being deleted from a thematic index.
- **SIC Code buffering** prevents the immediate deletion of the SIC Codes: using this approach, we propose that a SIC code is retained in the selected list for a period of 2 years** from the date of first entry in the selected SIC Code list.
- The next slide shows the reduction in index turnover after applying SIC Code buffering, ceteris paribus.

Question: Should SIC Code buffering be applied to MSCI Thematic Indexes?

*Please refer to section 3.3.4 of the MSCI thematic relevance score calculation methodology

^{**}MSCI proposes a 2-year window to be consistent with the lookback period for which segment data is used in relevance score calculation.



Simulated SIC Code buffering: November 2019 SAIR

- In May 2019 SAIR, SIC code 3812 was mapped to the business segment 'Sensors' of Chemring Group
- In Nov 2019 SAIR, Chemring Group was deleted from ACWI IMI.
- This deleted SIC Code 3812 from the list for the Nov 2019 SAIR rebalance.
- Five stocks were deleted from the MSCI ACWI IMI Robotics Index as a result. The relevance score of Lockheed Martin was also reduced.
- If SIC Code buffering had been active:
 - The index would have had 5 fewer deletions
 - The weight of Lockheed Martin would have been stable.
 - One-way index turnover would have reduced from 6.6% to 4.3%

	Name	RS (May 2019)	RS (Nov 2019 w/o SIC Code Buffering)	RS (Nov 2019 with SIC Code Buffering)	Comment	
	CHEMRING GROUP	29%	NA	NA	Parent Deletion in Nov 2019 SAIR	
	FLIR SYSTEMS	28%	14%	28%	5 securities no longer deleted as the RS is above 25%. RS level is also similar to that in May 2019. Hence little contribution to	
	KRATOS DEFENSE	77%	22%	55%		
	ULTRA ELECTRONIC HLDGS	27%	12%	27%		
	томтом	77%	0%	76%		
	CHINA AVIONICS A (HK-C)	65%	0%	83%	index turnover	
	LOCKHEED MARTIN CORP	55%	33%	54%	Reduced contribution to	
	JENOPTIK	47%	34%	46%	turnover as RS leve is stable.	





Proposed Change 2

RELEVANCE SCORE FALLBACK CALCULATION WHEN NO OR NEGATIVE REVENUE IS REPORTED

Rationale for Proposed Change 2

- Relevance score is calculated by using attributable segment revenue as a proportion of total revenue.
- Some potentially relevant companies may not be selected as they do not report any revenue. The company could be pre-revenue or arise from a specific accounting treatment of corporate transactions. E.g.
 - Biotech companies may be in a clinical trials phase and do not yet report any revenues.
 - **Plug Power Inc**: RS in the Efficient Energy and Future Mobility themes decreased to 0% when its FY 2020 revenue was negative due to the treatment of the vesting of warrants** issued to Amazon. This led to the stock's deletion from thematic indexes.
 - Rivian Automotive Inc: RS for the Future Mobility theme is zero as it reports zero revenue.
- To better reflect the thematic linkage of such companies, an alternative approach* is already applied for the Genomic Innovation theme, by using segment assets to scale exposure.
- MSCI proposes to use this fallback for all themes in the scope of this consultation.

Question: Should the segment asset fallback for relevance score calculation be applied to all themes for those companies whose revenue for all segments is zero or null or negative?



^{*}See section 2.6.2 of the methodology document of the ACWI IMI Genomic Innovation Index here -https://www.msci.com/index-methodology

 $^{**} See page 38 of this document \\ \underline{ https://www.sec.gov/ix?doc=/Archives/edgar/data/1093691/000155837021007147/plug-20201231x10k.htm} \\ \underline{ https://www.sec.gov/ix?doc=/Archives/edgar/data/1093691/00015581/plug-20201231x10k.htm} \\ \underline{ https://www.sec.gov/ix?doc=/Archives/edgar/data/1093691/plug-20201231x10k.htm} \\ \underline{ https://www.sec.gov/ix?doc=/Archives/edgar/data/1093691/plug-20201231x$

RS fallback calculation and selected potential index inclusions

Name	Theme	Current Relevance Score (Nov 2021 SAIR w/o applying segment asset fallback)	Simulated Relevance Score (Nov 2021 SAIR) after applying segment asset fallback
PLUG POWER INC	Efficient Energy	0	72%
WALLBRIDGE MINING COMPANY LTD	Future Mobility	0	34%
AUSTRALIAN STRATEGIC MATERIALS LTD	Future Mobility	0	42%
FISKER INC	Future Mobility	0	49%
LORDSTOWN MOTORS CORP	Future Mobility	0	33%
PIEDMONT LITHIUM INC	Future Mobility	0	100%
VOLTA INC	Future Mobility	0	100%
ENOVIX CORP	Future Mobility	0	100%
ELECTREON WIRELESS LTD	Future Mobility	0	72%
HYLIION HLDGS CORP	Future Mobility	0	100%
PLUG POWER INC	Future Mobility	0	57%
LITHIUM AMERICAS CORP	Future Mobility	0	43%
RIVIAN AUTOMOTIVE INC	Future Mobility	0	68%

MSCI W



Proposed Change 3

RELAXATION OF SELECTION THRESHOLD FOR BLOCKCHAIN ECONOMY TO 15% FROM 25%

Rationale for Proposed Change 3

- In the Nov 2021 SAIR, the ACWI IMI Blockchain Economy Index had 39 constituents using a relevance score threshold of 25%*.
- If relevance scores from TES were used to rebalance the index in Nov 2021, there would be net deletions from the index due to discount factor changes**.
- To mitigate this impact and improve the NOC stability of index, MSCI proposes to relax the relevance score threshold to 15% from 25%, effective May 2022 SAIR.
- As detailed in the table on the next slide, using relevance scores from TES but relaxing the relevance score threshold from 25% to 15%, would have led to 5 fewer deletions from the index in the Nov 2021 SAIR.

Question: Do you agree that the relevance score threshold for selection in the MSCI ACWI IMI Blockchain Economy Index should be relaxed to 15% from 25%?



ACWI IMI Blockchain Economy Index- Impact of using relevance scores from TES to rebalance the Index in Nov 2021 vs. without using relevance scores from TES

Row headers represent relevance score ranges (both ends included) calculated without using relevance scores from TES; Column headers represent those calculated by using relevance scores from TES.

	0-10%	10%-15%	15%-25%	25%-50%	50%-75%	75%-100%
0-10%	54	0	2	0	0	1
10%-15%	6	0	0	0	0	0
15%-25%	1	2	0	0	0	0
25%-50%	0	2	- - 1	4	0	0
50%-75%	0	0		1	2	0
75%-100%	1	0	0	5	3	16


The red highlighted box shows the number of deletions from the MSCI ACWI IMI Blockchain Economy Index if relevance scores from TES are used and the relevance score threshold of 25% is used.

The green highlighted box shows the number of securities which will not be deleted from the index if relevance scores from TES are used but the relevance score threshold is relaxed to 15%





Appendix I





MSCI Thematic Exposure Standard (TES) enhancement and MSCI Thematic Indexes

MORE DIVERSIFIED INDEXES, GREATER RS CONSISTENCY

MSCI Thematic Exposure Standard (TES) enhancement likely to lead to more diversified Thematic Indexes in May 2022 SAIR

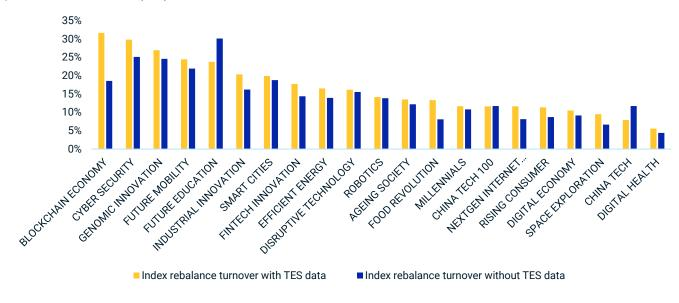
- The <u>upcoming enhancement</u> for the MSCI Thematic Exposure Standard will see relevance scores will be generated for a global universe of 90,000+ equity securities*, a common universe and source for all relevance score calculation.
- The use of this common universe for relevance score calculation (instead of individual thematic index parent universes) will likely lead to **changes in RS values and hence changes in index constituents**.
- Recall the RS calculation is dependent on the calculation universe via the (1) SIC Code selection (2)
 Discount Factor calculation.
- In general, there will likely be a net increase in constituents for thematic indexes. Some companies will have higher scores and others will now have non-zero RS scores.
- However, the MSCI ACWI IMI Blockchain Economy Index has net deletions in transition simulations due to Discount Factor changes. To mitigate this impact, MSCI proposes to relax the relevance score selection threshold to 15% from 25%, effective May 2022 SAIR, as discussed previously in this document.
- The next slide shows the impact on MSCI Thematic Indexes of using the MSCI Thematic Exposure Standard as the source for all relevance core calculation.



*as of March 2022

Use of TES as data source for thematic indexes leads to index turnover comparable to that without the use of TES data in the Nov 2021 SAIR

This chart compares the turnover (t/o) of thematic indexes with and without the use of TES data for the Nov 2021 SAIR



^{*}Index rebalance t/o with TES data is calculated as the one-way turnover between a thematic index rebalanced using TES relevance scores in the Nov 2021 SAIR and the thematic index rebalanced in May 2021 without the use of TES relevance scores.


Index rebalance t/o without TES data is calculated as the one-way turnover between thematic indexes rebalanced in Nov 2021 and May 28, 2021; both without the use of TES relevance scores





Appendix II

IN-SCOPE INDEXES



Indexes in scope of this consultation

MSCI Thematic Indexes				
MSCI ACWI IMI Ageing Society Opportunities	MSCI ACWI IMI Food Revolution			
MSCI ACWI IMI Autonomous Technology & Industrial Innovation	MSCI ACWI IMI Future Education			
MSCI ACWI IMI Blockchain Economy	MSCI ACWI IMI Future Mobility			
MSCI China Tech 100	MSCI ACWI IMI Genomic Innovation			
MSCI ACWI IMI Cybersecurity	MSCI ACWI IMI Millennials			
MSCI ACWI IMI Digital Economy	MSCI ACWI IMI Next Generation Internet Innovation			
MSCI ACWI IMI Digital Health	MSCI ACWI Rising Consumer Select			
MSCI ACWI IMI Disruptive Technology	MSCI ACWI IMI Robotics			
MSCI ACWI IMI Efficient Energy	MSCI ACWI IMI Smart Cities			
MSCI ACWI IMI Fintech Innovation	MSCI ACWI IMI Space Exploration			



Indexes in scope of this consultation (2)

MSCI Thematic Indexes					
MSCI China All Shares IMI Ageing Society Opportunities	MSCI China A Onshore IMI Ageing Society Opportunities	MSCI China A Onshore Tech 100			
MSCI China All Shares IMI Digital Economy	MSCI China A Onshore IMI Digital Economy	MSCI China A Onshore IMI Tech			
MSCI China All Shares IMI Disruptive Technology	MSCI China A Onshore IMI Disruptive Technology	MSCI China A International Tech 100			
MSCI China All Shares IMI Efficient Energy	MSCI China A Onshore IMI Efficient Energy	MSCI China All Shares IMI Tech			
MSCI China All Shares IMI Future Mobility	MSCI China A Onshore IMI Future Mobility				
MSCI China All Shares IMI Autonomous Technology & Industrial Innovation	MSCI China A Onshore IMI Autonomous Technology & Industrial Innovation				
MSCI China All Shares IMI Millennials	MSCI China A Onshore IMI Millennials				
MSCI China All Shares IMI Next Generation Internet Innovation	MSCI China A Onshore IMI Next Generation Internet Innovation				
MSCI China All Shares IMI Robotics	MSCI China A Onshore IMI Robotics				
MSCI China All Shares IMI Smart Cities	MSCI China A Onshore IMI Smart Cities				



About MSCI

MSCI is a leading provider of critical decision support tools and services for the global investment community. With over 50 years of expertise in research, data and technology, we power better investment decisions by enabling clients to understand and analyze key drivers of risk and return and confidently build more effective portfolios. We create industry-leading research-enhanced solutions that clients use to gain insight into and improve transparency across the investment process. To learn more, please visit www.msci.com.



Notice and Disclaimer

This document and all of the information contained in it, including without limitation all text, data, graphs, charts (collectively, the "Information") is the property of MSCI Inc. or its subsidiaries (collectively, "MSCI"), or MSCI's licensors, direct or indirect suppliers or any third party involved in making or compiling any Information (collectively, with MSCI, the "Information all providers") and is provided for information approve making or compiling any Information (collectively, with MSCI, the "Information are reserved by MSCI and/or its Information Providers.

The Information may not be used to create derivative works or to verify or correct other data or information. For example (but without limitation), the Information may not be used to create indexes, databases, risk models, analytics, software, or in connection with the issuing, offering, sponsoring, managing or marketing of any securities, portfolios, financial products or other investment vehicles utilizing or based on, linked to, tracking or otherwise derived from the Information or any other MSCI data, information, products or services.

The user of the Information assumes the entire risk of any use it may make or permit to be made of the Information. NONE OF THE INFORMATION PROVIDERS MAKES ANY EXPRESS OR IMPLIED WARRANTIES OR REPRESENTATIONS WITH RESPECT TO THE INFORMATION (OR THE RESULTS TO BE OBTAINED BY THE USE THEREOF), AND TO THE MAXIMUM EXTENT PERMITTED BY APPLICABLE LAW, EACH INFORMATION PROVIDER EXPRESSLY DISCLAIMS ALL IMPLIED WARRANTIES (INCLUDING, WITHOUT LIMITATION, AND THE INFORMATION).

ANY IMPLIED WARRANTIES OF ORIGINALITY, ACCURACY, TIMELINESS, MONINFRINGEMENT, COMPLETENESS, MERCHANTABILITY AND FITNESS FOR A PARTICULAR PURPOSE) WITH RESPECT TO ANY OF THE INFORMATION.

Without limiting any of the foregoing and to the maximum extent permitted by applicable law, in no event shall any Information Provider have any liability regarding any of the Information for any direct, indirect, special, punitive, consequential (including lost profits) or any other damages even if notified of the possibility of such damages. The foregoing shall not exclude or limit any liability that may not by applicable law be excluded or limited, including without limitation (as applicable), any liability for death or personal injury to the extent that such injury results from the negligence or willful default of itself, its servants agents or sub-contractors.

Information containing any historical information, data or analysis should not be taken as an indication or guarantee of any future performance, analysis, forecast or prediction. Past performance does not guarantee future results.

The Information should not be relied on and is not a substitute for the skill, judgment and experience of the user, its management, employees, advisors and/or clients when making investment and other business decisions. All Information is impersonal and not tailored to the needs of any person, entity or group of persons.

None of the Information constitutes an offer to sell (or a solicitation of an offer to buy), any security, financial product or other investment vehicle or any trading strategy.

It is not possible to invest directly in an index. Exposure to an asset class or trading strategy or other category represented by an index is only available through third party investable instruments (if any) based on that index. MSCI does not issue, sponsor, endorse, market, offer, review or otherwise express any opinion regarding any fund, ETF, derivative or other security, investment, financial product or trading strategy that is based on, linked to or seeks to provide an investment return related to the performance of any MSCI index (collectively, "Index Linked Investments"). MSCI makes no assurance that any Index Linked Investments will accurately track index performance or provide positive investment returns. MSCI Inc. is not an investment adviser or fiduciary and MSCI makes no representation regarding the advisability of investing in any Index Linked Investments.

Index returns do not represent the results of actual trading of investible assets/securities. MSCI maintains and calculates indexes, but does not manage actual assets. Index returns do not reflect payment of any sales charges or fees an investor may pay to purchase the securities underlying the index or Index Linked Investments. The imposition of these fees and charges would cause the performance of an Index Linked Investment to be different than the MSCI index performance.

The Information may contain back tested data. Back-tested performance is not actual performance, but is hypothetical. There are frequently material differences between back tested performance results and actual results subsequently achieved by any investment strategy.

Constituents of MSCI equity indexes are listed companies, which are included in or excluded from the indexes according to the application of the relevant index methodologies. Accordingly, constituents in MSCI equity indexes may include MSCI Inc., clients of MSCI or suppliers to MSCI, Inclusion of a security within an MSCI index is not a recommendation by MSCI to buy, sell, or hold such security, nor is it considered to be investment advice.

Data and information produced by various affiliates of MSCI Inc., including MSCI ESG Research LLC and Barra LLC, may be used in calculating certain MSCI indexes. More information can be found in the relevant index methodologies on www.msci.com.

MSCI receives compensation in connection with licensing its indexes to third parties. MSCI Inc.'s revenue includes fees based on assets in Index Linked Investments. Information can be found in MSCI Inc.'s company filings on the Investor Relations section of www.msci.com.

MSCI ESG Research LLC is a Registered Investment Adviser under the Investment Advisers Act of 1940 and a subsidiary of MSCI Inc. Except with respect to any applicable products or services from MSCI ESG Research, neither MSCI nor any of its products or services recommends, endorses, approves or otherwise expresses any opinion regarding any issuer, securities, financial products or instruments or trading strategies and MSCI's products or services are not intended to constitute investment advice or a recommendation to make (or refrain from making) any kind of investment decision and may not be relied on as such. Issuers mentioned or included in any MSCI ESG Research materials may include MSCI Inc., clients of MSCI or suppliers to MSCI, and may also purchase research or other products or services from MSCI ESG Research. MSCI ESG Research materials, including materials utilized in any MSCI ESG Indexes or other products, have not been submitted to, nor received approval from, the United States Securities and Exchange Commission or any other regulatory body.

Any use of or access to products, services or information of MSCI requires a license from MSCI. MSCI, Barra, RiskMetrics, IPD and other MSCI brands and product names are the trademarks, service marks, or registered trademarks of MSCI or its subsidiaries in the United States and other Jurisdictions. The Global Industry Classification Standard (GICS)" is a service mark of MSCI and S&P Global Market Intelligence. "Global Industry Classification Standard (GICS)" is a service mark of MSCI and S&P Global Market Intelligence.

Privacy notice: For information about how MSCI collects and uses personal data, please refer to our Privacy Notice at https://www.msci.com/privacy-pledge.

