

MSCI Fixed Income Data Methodology

July 2023



Contents	1	MS	SCI Fixed Income Data Methodology Overview	4
	2	Op	portunity Set and Eligibility Criteria	Ę
	2	2.1	Currency	į
	2	2.2	Asset Classification	ļ
	2	2.3	Credit Quality	ļ
	2	2.4	Seniority	(
	2	2.5	Bonds and Coupon Types	-
	2	2.6	Amount Outstanding	8
	3	set Pricing	10	
	3	3.1	Bond Pricing Model	10
	3	3.2	Option Pricing Model	10
	4 Reference Curves and Reference Rates			
	4	1.1	Zero-Coupon Government Curve	11
	4	1.2	Zero-Coupon Swap Curve	11
	4	1.3	At-the-Money Swaption Implied Volatility Surface	12
	5	Sir	ngle Security Analytics	12
	5	5.1	Price	12
	5	5.2	Yield	12
	5	5.3	Duration	14
	5	5.4	Convexity	16
	5	5.5	Spread	18
	5	5.6	Accrued Interest	18
	6	Co	orporate Events Handling	21
	6	5.1	Issuers Corporate Event Handling	2
	6	5.2	Issue Level Corporate Event Handling	24
	7	Fο	rward Looking Information	30



8	Add	ditional Published Reference Data	30
	8.1	Government Amount Outstanding Allocation	30
	8.2	HasEquity Flag	31
9	Ma	rket Conventions	31
	9.1	Market Calendars and Settlement Conventions	31
	9.2	Timing of Prices and Reference Data	32
1() D	ata Sources and Quality Assurance	34
	10.1	Reference Data and Terms and Conditions Quality Assurance	34
	10.2	Pricing Data Quality Assurance	34
11	l D	ata Governance	35
12	2 A	ppendices	36
	12.1	MSCI Rating Methodology	36
	12.2	Market Calendars and Settlement Conventions	38
	12.3	Currency Specific Model Definitions & Reference Curves	55
	12.4	Data for Back-Calculated History	59
	12.5	Corporate Event Terminology	61
	12.6	Glossary	74
	12.7	Excluded Security Types	79
	12.8	MSCI Fixed Income Data Methodology Book Tracked Changes	83
13	3 R	eferences	87



1 MSCI Fixed Income Data Methodology Overview

This document provides information regarding the fixed income data, models, methods, formulas, and statistics that are used in the construction of fixed income universe supporting MSCI products such as the MSCI Fixed Income Indexes.

The following list outlines each section and gives a basic overview of the topics covered.

Opportunity Set and Eligibility Criteria: this section introduces the key attributes of the various fixed income instruments that are considered when classifying and defining their eligibility in each relevant MSCI fixed income universe.

Asset Pricing: this section summarizes the pricing models, both bond and option pricing, used across the various asset types.

Reference curves: this section details the various interest rate reference curves required by the pricing models and used for the calculation of Single Security Analytics (SSAs). These curves are also used in the MSCI quality assurance processes.

Single Security Analytics (SSA): this section provides an overview of the security level statistics computed by MSCI's RiskServer calculation engine using best practice modeling defined by the MSCI Pricing and Model Validation Research team. Statistics such as duration, convexity, option-adjusted spread, accrued interest, and yield are detailed in this section.

Corporate Events: the handling of corporate events and all changes in terms and conditions is critical for the maintenance of the opportunity set and universe selection. Information regarding how daily changes to corporate structures are reflected and their impact to issued bonds is described in this section.

Forward Looking Information covers prospective corporate events that result in an asset status change or amount outstanding change for all active assets received from vendor in the MSCI fixed income universe.

Additional Published Reference Data: covers additional reference data points including derived methodology supporting index calculations.

Market Conventions: information regarding the calendars and settlement conventions which impact cashflows and return calculations is covered in this section, as well as details about data collection times for different markets and regions.

Data Sources and Quality Assurance: this section describes the methodology and rules governing the daily review of reference and terms and conditions as well as pricing data.

Data Governance: provides information on the committees helping oversee the Fixed Income Data Methodology.



2 Opportunity Set and Eligibility Criteria

This section introduces the key attributes of the various instruments that are considered when classifying and defining their eligibility in each relevant MSCI Fixed Income Universe referred to as "Index Universe."

2.1 Currency

The currency of denomination for a bond's principal and interest payments is a key characteristic used by investors to segment the global fixed income market. Within the Index Universe it is used not only for defining the eligibility of a bond, but also to identify the relevant interest rate reference curves (Government, Swap and At-the-Money Swaption) used to compute all the single security analytics of a security.

Dual currency bonds are not considered as eligible assets for the Index Universe.

2.2 Asset Classification

Fixed income assets can be classified into five universally accepted asset categories. They reflect the distinct characteristics of the assets as well as the investment processes, allocation decisions and specialization of investors within the respective categories.

- Sovereign bonds
- Sub-sovereign bonds¹
- Supranational bonds
- Corporate bonds
- Securitized Products

MSCI currently considers Sovereign, Supranational and Corporate bonds as eligible assets for the Index Universe. Bonds issued by sub-sovereign entities such as government agencies, non-U.S. municipalities and provinces are considered eligible. Bonds issued by U.S. municipalities are excluded from the Index Universe.

2.3 Credit Quality

Rating agencies are the main providers of credit ratings, which are commonly used to define credit quality. There is usually a clear distinction between investment grade bonds (BBB-/Baa3 and above) and High Yield bonds (BB+/Ba1 through C-/C3) reflected in asset allocation decisions, as well as investment management specialization. These two credit

¹ Sub-sovereign entities include government agencies and sub-national political entities, including municipalities and provinces.



rating categories also require different pricing quality assurance methods as detailed in section 10.2 Pricing Data Quality Assurance.

MSCI currently uses Standard and Poor's Rating Services (S&P) and Moody's Investor Service (Moody's) as the two credit ratings agencies to determine the MSCI Average Rating which is a key criterion in defining the eligibility of an asset in the Index Universe.

MSCI uses the lower of the two credit ratings between the two agencies to determine the eligibility of an asset in the Index Universe. If the bond is rated by only one agency, that rating is used as the minimum rating available.

Eligible bonds are required to be rated, except for government bonds issued by sovereign entities in local currency. These bonds are considered eligible regardless of whether they are rated as long as the sovereign issuer is rated by either S&P or Moody's. Bonds not rated by either S&P or Moody's are excluded from the Index Universe. Please refer to 12.1 MSCI Issuer Rating Methodology for more details on sovereign entities and local currencies supported.

MSCI currently publishes issuer level ratings for government bonds issued by sovereign entities in local currency only. The Moody's derived Long-Term Issuer Rating (or Moody's Long-Term Issuer Rating if the former is not available) and the Standard and Poor's Long-Term Issuer Rating are used to determine the issuer level ratings for sovereign entities. The lower of the two credit ratings between the two agencies is used to determine eligibility. If the issuer is rated by only one agency, then that rating is used as the minimum rating available.

See 12.1 MSCI Rating Methodology for more details on composite rating.

2.4 Seniority

Seniority types cover two components:

- A ranking indicator: senior, subordinated (junior included).
- A collateral indicator: secured vs unsecured.

The ranking indicator defines the priority at which debt holders must be repaid in a bankruptcy event. Senior debt has a higher ranking compared to subordinated. As such, senior debt of an issuer is considered lower risk than subordinated debt.

The collateral indicator indicates whether the debt is backed or secured by the pledge of collateral, mortgage, or other lien in which case it is defined as a secured debt. Secured debt holders have a priority on claims of assets over unsecured debt holders in a bankruptcy event and are protected with specific collateral. Therefore, secured debt is considered lower risk than unsecured debt.

Except for the seniority types listed in Section 12.7.2, all issuances irrespective of their ranking indicator or collateral indicator are eligible assets for the Index Universe.



2.5 Bonds and Coupon Types

2.5.1 Eligible Bond Types

The following bond types are currently considered eligible for the Index Universe:

- Fixed-rate coupon bonds
- Fixed-to-Floating Rate bonds are eligible for inclusion during their fixed-rate term only
- Step-up/Step-down coupons
- Puttable and callable bonds
- Perpetual Bonds
- Bullet bonds
- Regulation S securities (RegS)²
- Private placements
- Equity Clawbacks
- Hybrid securities with deferrable interest payments that have not been deferred

2.5.2 Non-Eligible Bond Types

The following bond types are not currently eligible for the Index Universe:

- Floating-rate coupon bonds
- Zero-coupon bonds
- Defaulted bonds
- Inflation protected bonds
- Payment-in-Kinds (PIKs) and sinking funds
- Strips (Interest Only/Principal Only)
- Hybrids including bonds with equity features (convertible, warrants, preferred) Error! Bookmark not defined.
- Hybrid securities whose interest payments have been deferred by the issuer
- Exchange-traded notes

 $^{^2}$ RegS issuances are treated as independent from their corresponding 144A issuances as their terms, corporate events and pricing might differ



- Dual currency
- Excluded instrument types³
- Excluded seniority types⁴

2.6 Amount Outstanding

2.6.1 Issuer Amount Outstanding Calculation

The issuer amount outstanding is an important statistic to quantify the size of an issuer. In addition, it serves as a proxy measure for the liquidity of assets associated with an issuer. These are two important considerations for defining inclusion in the Index Universe.

The calculation of the issuer amount outstanding is performed at the issuer level and accounts for all the active outstanding bonds of the issuer using the issuer (entity) to issue mapping provided by the reference data vendor. This calculation only includes bonds for which terms and conditions data is available but excludes assets in the securitized products and bank loan asset categories. The issuer amount outstanding will be calculated for all issuers in the Index Universe. It includes all issuer debt in the calculation regardless of whether the debt meets the eligible universe criteria or not. In this calculation, Regulation S (RegS) issues are excluded to avoid double counting, whereas private placements are included. Strips that consist of the interest or principal component only are also excluded. The issuer amount outstanding is accrued by currency. This means, for instance, that the issuer amount outstanding in USD for an entity will accrue debts in USD only, without considering debts in other currencies listed under this entity.

2.6.2 Minimum Issue Outstanding

A minimum amount for issue amount outstanding is required for inclusion in the Index Universe to obtain appropriate price coverage from vendors, adequate liquidity to investors as well as a critical issuance size for investment suitability.

The minimum amount for issue amount outstanding is defined for various markets, regions or currencies and asset classifications respectively, as detailed in the table below.

³ Excluded instrument types can be found in Section 12.7.1

⁴ Excluded seniority types can be found in Section 12.7.2



Currency / Market	Minimum Issue Outstanding		
AUD	AUD 100 million		
CAD	CAD 100 million		
CHF	CHF 100 million		
CNY	CNY 10 billion		
DKK	DKK 10 billion		
EURO	EUR 100 million		
GBP	GBP 100 million		
ILS	ILS 100 million		
JPY	JPY 10 billion		
MXN	MXN 10 billion		
MYR	MYR 1 billion		
NOK	NOK 10 billion		
SEK	SEK 10 billion		
SGD	SGD 100 million		
USD	USD 100 million		
ZAR	ZAR 10 billion		

2.6.3 Country of Domicile

Issuer country of domicile is the current country of the issuer's principal executive offices. Assets from Developed Markets and Non-developed Markets are considered eligible for Index Universe.



3 Asset Pricing

A pricing model is required to compute single security analytics (SSAs), such as spread over riskless curve for fixed-rate bonds, option-adjusted spread (OAS) for callable bonds and statistics such as duration and convexity. We can separate the pricing components into the price of a non-callable bond and the price of a bond option, where the price of a callable bond is equal to the price of a non-callable bond minus the price of the call option.

3.1 Bond Pricing Model

Non-callable bonds are priced by discounting cash-flows using a suitable interest rate curve.

Using this pricing model, the (dirty) model value of a bond can be expressed as:

$$P_{model} = \sum_{i}^{m} K_i D(r_i, t_i)$$
 (1)

Where:

m = remaining scheduled payments (including coupon payments and principal)

 K_i = flow amount at each payment time t_i

D =discount factor for discount rate r_i at time t_i

 r_i = discount rates corresponding to each payment time t_i

 t_i = payment time i = 1, ..., m

3.2 Option Pricing Model

Bonds with embedded optionality are priced using the Hull-White One-Factor (HW1F) model, which assumes that the interest rate curve is driven by a stochastic short rate that is normally distributed and mean-reverting. The model is calibrated using liquid swaption prices and involves two parameters: the short rate volatility σ , and the mean reversion rate σ . Both the short rate volatility σ , and the mean reversion rate σ are calibrated to a set of swaption prices in each currency. The model can be calibrated to exactly reproduce the expected discounted cashflows for bonds without embedded optionality and is therefore able to consistently model both callable and non-callable bonds.



4 Reference Curves and Reference Rates

The reference interest rate curves required by the bond pricing model and option pricing model, in each currency, are:

- Zero-Coupon Government Curve
- Zero-Coupon Swap Curve
- At-the-Money (ATM) Swaption Surface

These reference curves are a critical component for:

- Computing accurate SSAs, such as option-adjusted spread (OAS), effective duration, effective convexity, etc.
- Our Quality Assurance process, for assessing vendor price stability and validity

Please see 12.3 Currency Specific Model Definitions & Reference Curves for details and curves characteristics market-by-market.

4.1 Zero-Coupon Government Curve

The zero-coupon government curve in each currency determines the risk-free rate used in the bond pricing model. The constituent basket of bonds used in the estimation of a government curve consists of any government issued fixed-coupon bond with the following properties:

- Not inflation linked
- Not callable
- Not the On-the-Run

4.2 Zero-Coupon Swap Curve

A zero-coupon swap curve, determined by currency and reference rate, is necessary for the accurate pricing of fixed-to-floating rate bonds. The curve is used to establish a forward-looking expectation for the floating coupon payments which impact the pricing of fixed-to-float bonds.



4.2.1 Reference Rates

For fix-to-float bonds referencing an overnight indexed rate that settles in arrears, such as SOFR, the reference rate time series over the interest period is required to determine the average of the rate over the interest period.

4.3 At-the-Money Swaption Implied Volatility Surface

The At-the-Money (ATM) Swaption Implied Volatility Surface is used in the pricing of bonds with embedded optionality such as Puttable and Callable bonds. It is the volatility series used to calibrate the short rate volatility and the mean reversion speed parameters of the Hull-White One-Factor (HW1F) option pricing model.

When an ATM swaption surface is not available the zero-coupon swap curve time series is used to calibrate the short rate volatility and the mean reversion speed parameters of the option pricing model.

5 Single Security Analytics

The Single Security Analytics (SSAs) are computed by MSCI's RiskServer Calculation engine using best practice modeling defined by the MSCI Pricing and Model Validation Research team.

5.1 Price

5.1.1 Present Value

The Present Value is the present value (dirty price) of a bond on the analysis date. See Eq. (1) for the (dirty) model value of a bond.

5.1.2 Clean Present Value

The Clean Present Value is the present value (clean price) of a bond on the analysis date, equal to Present Value minus Accrued Interest. See Eq. (1) for the (dirty) model value of a bond and 5.6 Accrued Interest.

5.1.3 Settlement Price

The Settlement Price is the present value (dirty price) of a bond on the settlement date (analysis date plus settlement period). See Eq. (1) for the (dirty) model value of a bond.

5.2 Yield

The compounding frequency for all yield analytics is annual.



5.2.1 Yield-to-Maturity

Yield-to-maturity is obtained by calibrating y to the price of the bond P according to the formula below:

$$P = \sum_{i=1}^{N} D(y, t_i) c_i$$
 (2)

Where:

 $c_i = \text{cashflow at time } t_i$

D =discount factor for discout rate y at time t_i

P =clean price

 $t_i = \text{time to coupon / principal payment}$

y = yield-to-maturity

Yield-to-maturity assumes that the bond is held to maturity and all coupon payments are reinvested at the interest rate equal to the yield-to-maturity.

5.2.2 Yield-to-Worst

The yield at which a callable or puttable bond is most likely to be redeemed. It is the lower of the yield-to-call/put (see below) and the yield-to-maturity (see 5.2.1 Yield-to-Maturity). An optionable bond can be redeemed on any redemption payment date established in the contract and will be redeemed when it is most advantageous to the holder of the option to do so. In other words, it is the minimum yield for callable bonds and the maximum yield for puttable bonds across all the possible redemption payment dates.

5.2.2.1 Yield-to-Call

Yield-to-call is defined as the internal rate of return on any callable investment that will make the present value of the cash flows equal to the price assuming the bond is called on the next call/put date.

To calculate yield-to-call the bond is assumed to be held until its first viable call date, T_c . The first viable call date is the first call date that is later than the settlement date d_s . The bond is redeemed at T_c for the corresponding strike price, K (Note that K is a dirty price and includes accrued interest up to T_c). In this case the yield is calibrated using:

$$P = \sum_{i=1}^{n_c} D(y, t_i) c_i + D(y, T_c) K$$
 (3)



where the sum covers the n_c cashflows before or on T_c , and we have explicitly separated the contribution from the bond redemption at T_c .

5.2.2.2 Yield-to-Put

To calculate yield-to-put the bond is assumed to be held until its first viable put date, T_p . The first viable put-date is the first put date that is later than the settlement date d_s . The bond is redeemed at T_p for the corresponding strike price, K (Note that K is a dirty price and includes accrued interest up to T_p). In this case the yield is calibrated using:

$$P = \sum_{i=1}^{n_p} D(y, t_i) c_i + D(y, T_p) K$$
 (4)

where the sum covers the n_p cashflows before or on T_p , and we have explicitly separated the contribution from the bond redemption at T_p .

5.3 Duration

Duration is a linear approximation of the price sensitivity of a bond to changes in interest rates.

5.3.1 Macaulay Duration

Macaulay duration (MD_m) represents the time-weighted present value of cash flows of a bond divided by the bond's price. Macaulay duration implicitly assumes that a bond's cash flows do not change when interest rates change. Therefore, Macaulay duration is not an appropriate measure of duration for bonds with embedded options.

Macaulay Duration is defined as:

$$MD_{m} = \frac{1}{|P|} \sum_{i=1}^{N} t_{i} D(y, t_{i}) c_{i}$$
 (5)

Where:

 $c_i = \text{cashflow at time } t_i$

D =discount factor for discout rate y_k at time t_i

P =clean price

 t_i = time to coupon / principal payment

y = yield-to-maturity



5.3.2 Modified Duration

Modified duration is a measure of price sensitivity of a bond with respect to the yield-to-maturity. It assumes that the expected cash flows for a bond remain constant for a given change in yield. This assumption holds for bonds without embedded options, however, given this assumption modified duration is not an appropriate measure of duration for bonds with embedded options.

Modified Duration is defined as:

$$MD = -\frac{1}{|P|} \frac{\partial P}{\partial y} = \frac{MD_m}{(1 + y/k)} \tag{6}$$

Where:

k = annual compounding frequency

 $MD_m = Macaulay Duration$

MD = Modified Duration

P =clean price

y = yield-to-maturity

5.3.3 Effective Duration

Effective duration directly measures the price sensitivity of a bond with respect to changes in the par yield curve and is an appropriate measure of price sensitivity for bonds with embedded options.

Effective duration is defined as:

$$D_{effective} = -\frac{1}{|P|} \frac{P_{+\Delta x} - P_{-\Delta x}}{2\Delta x} * 10000 \tag{7}$$

Where:

 Δx = parallel shift in basis points applied to the par yield curve (equal to 5 bps)

 $D_{effective} = Effective Duration$

P =clean price

5.3.4 Duration-to-Worst

Duration to worst is modified duration calculated with respect to yield-to-worst. See section 5.2.2 Yield-to-Worst.



5.3.5 Effective Spread Duration

Effective spread duration measures the price sensitivity of a bond with respect to changes in the credit spread. See 5.5.1 Option-Adjusted Spread.

Effective Spread Duration is defined as:

$$SD_{zc} = -\frac{1}{|P|} \frac{P_{+\Delta s} - P_{-\Delta s}}{2\Delta s} * 10000$$
 (8)

Where:

 Δs = shift in basis points applied to the OAS (equal to 10 bps)

 SD_{zc} = Effective Spread Duration

P =clean price

5.3.6 Key Rate Duration

Key rate duration (KRD) is a component of Effective duration, where the parallel shift in the par yield curve is replaced with a "tent-shaped" shift centered at a given key-rate node.

Key Rates are defined as 1M, 6M, 1Y, 2Y, 5Y, 7Y, 10Y, 20Y, 30Y, 50Y.

5.3.7 Dollar Value of a Basis Point

The Dollar Value of a Basis Point (DV01) is the change in the price of a bond for a parallel, positive one basis point shift in the par-yield curve.

$$DV01 = -\frac{\Delta P}{\Delta y} \tag{9}$$

Where:

 ΔP = change in price

 $\Delta y = +1$ basis point shit in the par-yield curve

5.4 Convexity

Convexity is the second derivative of the price-yield function and measures the second-order sensitivity of the price of a bond with respect to yield changes.

5.4.1 Effective Convexity

Effective convexity is the second order sensitivity of the price of a bond with respect to changes in the par-yield curve.



Effective convexity is defined as:

$$Convexity_{py} = -\frac{1}{100|P|} \frac{P_{+\Delta x} + P_{-\Delta x} - 2P}{\Delta x^2} * 10000$$
 (10)

Where:

 Δx = parallel shift in basis points applied to the par yield curve (equal to 10 bps)

 $Convexity_{py} = Effective Convexity$

P =clean price

5.4.2 Modified Convexity

Modified convexity is the second-order sensitivity of the price with respect to yield-to-worst. See 5.2.1Yield-to-Maturity5.2.2 Yield-to-Worst

$$MC = -\frac{1}{|P|} \frac{\partial^2 P}{\partial y^2} \tag{11}$$

Where:

MC = Modified Convexity

P =clean price

y = yield-to-worst

5.4.3 Spread Convexity

Spread convexity is the second order sensitivity of the price with respect to credit spread. See 5.5.1 Option-Adjusted Spread.

$$Convxty_{spread} = -\frac{1}{|P|} \frac{\partial^2 P}{\partial s^2} = -\frac{1}{P} \frac{P_{\Delta s} + P_{-\Delta s} - 2P}{\Delta s^2}$$
 (12)

Where:

 Δs = shift in basis points applied to the OAS (equal to 10 bps)

 $Convexity_{py} = Effective Convexity$

P =clean price

s = credit spread



5.5 Spread

5.5.1 Option-Adjusted Spread

Option Adjusted Spread (OAS) is a constant spread (s) above the zero-coupon risk-free (government) rate (r) that makes a bond's model price (P_{model}) equal to its market price (P_{market}):

$$P_{market} = P_{model}(r, s) \tag{13}$$

Where:

 $P_{market} = market price$

 $P_{model} = model price$

 $r = \text{zero-coupon risk-free (government)} \ rate$

s = OAS

5.6 Accrued Interest

Accrued Interest is the calculated amount of interest on a fixed income security which has been earned but not yet paid between the last coupon date and the analysis date. Accrued interest is calculated as-of the pricing date and not the settlement date.

5.6.1 Coupon Payments

The generic form for calculation of a coupon payment is given by:

$$\sum_{k=1}^{n} \hat{P}_k * c_k * \tau_k \tag{14}$$

Where:

 c_k = the coupon rate for period (t_k, t_{k+1})

 $\hat{P}_k =$ the modified outstanding principal at τ_k

 τ_k = the time between t_k and t_{k+1} , computed according to the bond's day count convention

5.6.2 Fixed-Coupons

The method for calculating accrued interest for a fixed-rate bond with a single fixed-coupon rate and regular coupon periods is detailed below.

Coupon payments are computed using Eq. (14):



ACT_ACT, 30_ACT, and 30E_ACT define τ_k as the fraction of coupon periods between τ_k and t_{k+1} divided by the coupon frequency in 1/years

$$t_k = \frac{\tau(t_k, t_{k+1})}{\tau(T^{start}, T^{end})} / couponFrequency$$
 (15)

Where:

- ACT_ACT is the actual/actual ICMA day-count convention
- 30_ACT is the SIA 30/actual day-count convention
- 30E_ACT is the E 30 (ICMA)/actual ICMA day-count convention

5.6.3 Ex-Dividend Bonds

Bonds that trade ex-dividend do not include the interest or coupon payment when purchased or sold. The last date a bond trade settles on a cum-dividend basis is the exdividend date. Trades settling after the ex-dividend date and inclusive of the next coupon date trade on an ex-dividend basis. RiskServer defines the ex-dividend date as the date corresponding to the number of specified ex-dividend days before the next scheduled coupon date.

The impact of ex-dividend treatment on accrued interest is when a bond settles on an exdividend basis the accrued interest is negative. If $ACI_{cum}(t)$ represents the accrued interest at time t assuming the bond does not trade ex-dividend and instead settles cumdividend accrued interest at time t can be expressed as:

$$ACI(t) = ACI_{cum}(t) \tag{16}$$

When a bond settles on an ex-dividend basis the discounted value of the next coupon is subtracted from the accrued interest cum-dividend and accrued interest is negative.

$$ACI(t) = ACI_{cum}(t) - C_n e^{-(r_n + s_d)t_n}$$
(17)

Regardless if a bond trades cum-dividend or ex-dividend, the clean and dirty price at time t are bound by Eq. (18).

$$P_{clean}(t) = P_{dirtv}(t) - ACI(t)$$
 (18)

Where:

 $P_{clean}(t)$ = clean present value

 $P_{dirty}(t)$ = present value

ACI = Accrued Interest



*Note that the PV statistics report the present value of a bond on analysis date, regardless of settlement period.



6 Corporate Events Handling

Corporate events consist of all events resulting in a change to the asset level outstanding amount or asset characteristics that can impact eligibility throughout the lifespan of a bond included in the Index Universe. The redemption price is attached to each event given the vendor's best knowledge and availability of information from the market. The new effective bonds due to exchange or funge events will be linked to the existing bonds, to better reflect the replacement relationship. Events that do not impact the asset level amount outstanding but impact the qualitative status of an asset like defaults or recovery from defaults will also be recorded as corporate events.

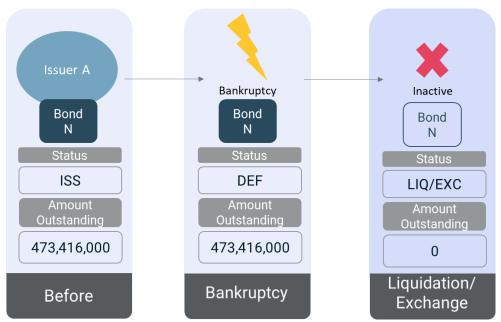
Corporate events data not only reflects changes in the historical asset level outstanding amount but can also have forward-looking functionality, foreshowing announced events in the future.

Assets that originally qualified to be added to the Index Universe will remain in the Index Universe after a corporate event even if the assets do not meet eligibility criteria postevent.

6.1 Issuers Corporate Event Handling

6.1.1 Issuer Bankruptcy

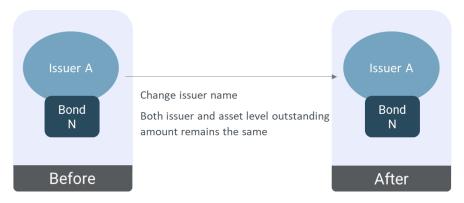
Once an issuer files for bankruptcy, and the event becomes effective, the assets attached to the issuer will be classified as "In default." If the issuer emerges from bankruptcy and has a reorganization plan, the assets will be updated as "liquidated" or "exchanged" as applicable.





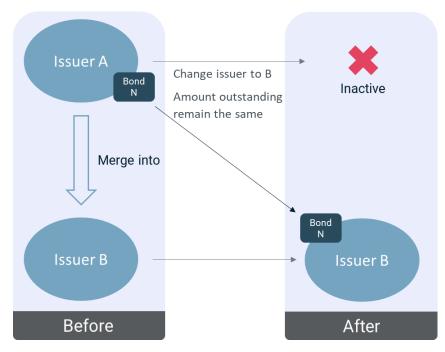
6.1.2 Issuer Name Change

Issuer's name changes are reflected at the time they occur. Such events do not impact the attributes of the issuer/bond in the universe.



6.1.3 Issuer Merger

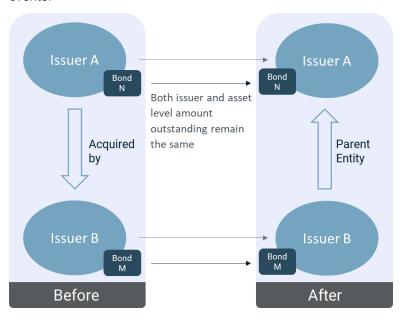
In the event Issuer A merges with, and into, Issuer B, all of instruments associated with Issuer A will be moved to Issuer B. The issuer amount outstanding of Issuer B will increase by an amount equivalent to the issuer amount outstanding of Issuer A after the completion of the merger. There is no impact to the asset level outstanding amount due to such events.





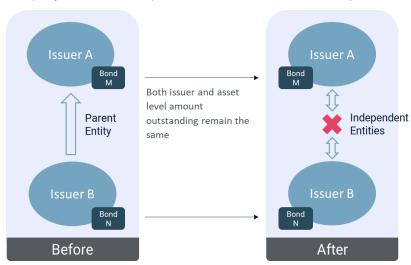
6.1.4 Issuer Acquisition

In the event Issuer A is acquired by Issuer B, both issuers are still treated as active and there is no impact to the issuer to issue mapping. Issuer B will be marked as new parent entity of Issuer A. There is no impact to the asset level outstanding amount due to such events.



6.1.5 Issuer Spin-off

A spun-off entity will remain as "active" as it is either a creation of an independent company or distribution of new shares of an existing business or division of a parent company. There is no impact to the asset level outstanding amount due to such events.



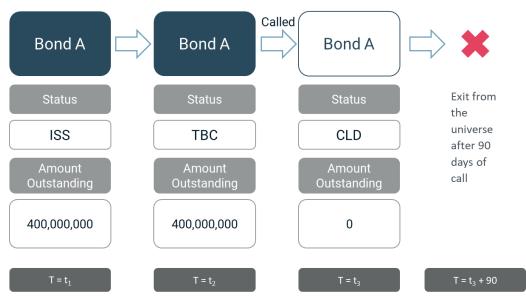


6.2 Issue Level Corporate Event Handling

The following charts represent the logic of some common corporate events on an issue level. Please refer to 12.5 Corporate Event Terminology for the exhaustive list of issue level corporate events.

6.2.1 Asset Called

An asset is called when there is a cancellation of debt issued by the issuer. There is no change in the asset identifier nor a transfer of amount to any existing or new security. The debt will be terminated and its amount outstanding decreased to zero. 90 days after the call date, the asset will exit from the universe.



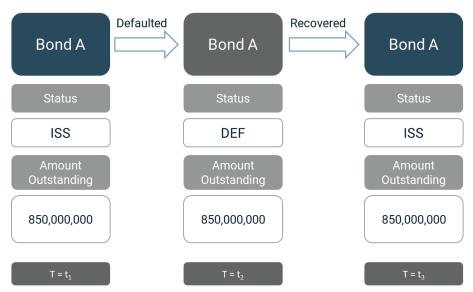


6.2.2 Asset-in-Default

When the reference data vendor confirms a bond issuer is under financial difficulty and fails to make an interest or principal payment within the specified period for payment, the bond will be classified as "in default." There is no change in asset identifier nor a transfer of amount to any existing or new security.

6.2.2.1 Asset Recovered from Default

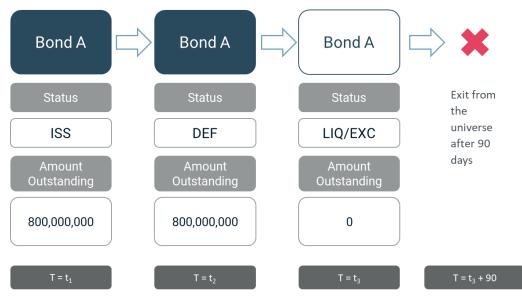
If the liquidity of the issuer of a defaulted bond improves and the issuer can repay the missing interest or principal payments, the bond will recover from default and change back to "Issuance" status.





6.2.2.2 Asset Liquidated/Exchanged after Default

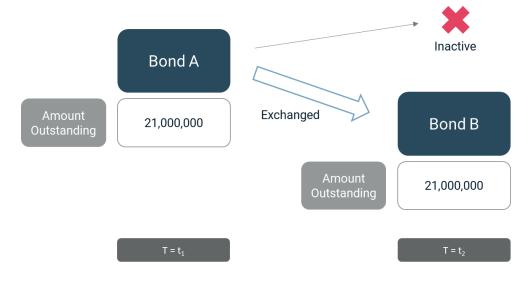
If the financial difficulty of the issuer persists and leads to bankruptcy of the issuer, the bond will be liquidated or exchanged into other instruments as part of the reorganization plan. In either case, the bond will become inactive after the liquidation/exchange.



6.2.3 Asset Exchanged

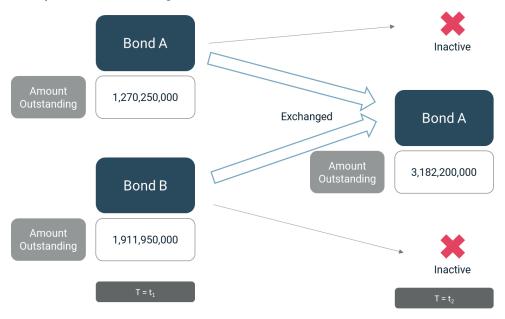
When an existing security is fully exchanged to a new security the asset status is updated to "Exchanged/Converted." A new asset identifier will be generated, and the exchanged amount of the old security will be transferred to the new security.

6.2.3.1 One-to-One Exchange



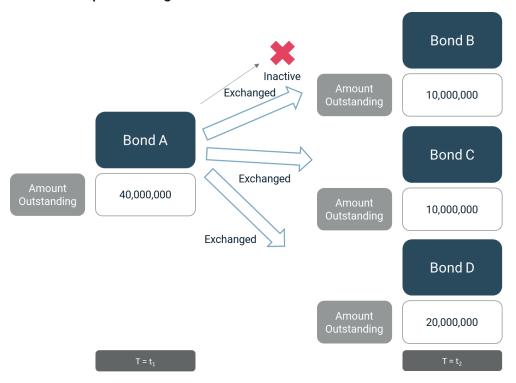


6.2.3.2 Multiple-to-One Exchange





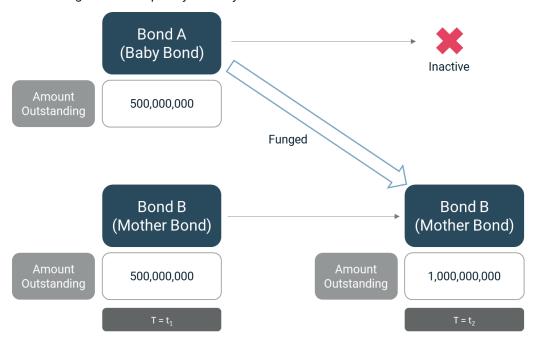
6.2.3.3 One-to-Multiple Exchange





6.2.4 Asset Funged

Funging is the process of retiring the temporary identifiers for a temporary security (baby bond) and merging the temporary security with the permanent security (mother bond). There will be a temporary security with a unique identifier which trades separately for a certain number of days (generally 40 days) and is then funged. The asset status of the temporary security is updated to "FNG" (inactive) and the amount outstanding will be added to the current amount outstanding of the mother bond. Consequently, the amount outstanding for the temporary security/identifier becomes zero.





7 Forward Looking Information

Forward looking information covers prospective corporate events for all active issues received from vendor in the Index Universe.⁵ Such information is used to calculate forward looking issuer amount outstanding covering T+1 to T+10 as well as issue amount outstanding using the same methodology as described in section 2.6

8 Additional Published Reference Data

8.1 Government Amount Outstanding Allocation

Government amount outstanding allocation, also-known-as government holdings, refers to the amount outstanding held by the issuing government represented as a percentage of the current amount outstanding. Please note that this data point is not supported for every government. Lack of support for this data point is typically due to insufficient market information. MSCI reserves the right not to disclose government amount outstanding for a given government entity. Currently, government amount outstanding is supported for U.S., UK, and CA government bonds.

Central banks conduct open market operations as part of their monetary measures by holding government bonds issued. Therefore, there is usually a difference between total amount outstanding of sovereign bonds and the actual amount available in the marketplace, the difference being the amount held by the government.

The percentage of government holding is calculated by the sum of the amount outstanding held by the government and the amount outstanding held by central banks divided by the total amount outstanding. The amount held by central banks is only applicable to GB gilts, representing the portion of the current amount outstanding held by Debt Management Office.

The bellow is an example of the percentage of government holding for a U.S. Treasury bond with ISIN US912828K585.

Da	ntes	Amount held by:		Total Amount	Govt	
Effective	End	Government	Others	Outstanding	Holdings %	
1/1/2020	3/19/2020	303,031,700	0	35,127,646,800	0.86%	
3/20/2020	3/22/2020	403,031,700	0	35,127,646,800	1.15%	
3/23/2020	4/29/2020	523,031,700	0	35,127,646,800	1.49%	

⁵ The information, while prospective, is based on announced publicly available information.



Da	ntes	Amount held by:		Total Amount	Govt
Effective	End	Government	Others	Outstanding	Holdings %
4/30/2020	12/31/3999	0	0	0	0%

8.2 HasEquity Flag

HasEquity is a binary tag that details whether the issuer has any active equity listings. It is a time-dimensional data point. There are seventy-two supported equity subcategories⁶. MSCI does not support equity positions from thirty-one exchanges or sources⁷ due to restrictions on data usage rights. Consequently, listings that do not fall within the seventy-two supported asset subcategories or are from exchanges with data rights restrictions. They will not be considered and be set to 0 when computing the hasEquity flag.

Below is an example of has Equity flag representation

Effective Date	End Date	ISSUER	HAS_EQUITY
11/14/2022	11/15/2022	FORTRESS TRANSPORTATION AND INFRASTRUCTURE INVESTORS LLC	1
11/16/2022	12/31/3999	FORTRESS TRANSPORTATION AND INFRASTRUCTURE INVESTORS LLC	0

In the example above, the HasEquity flag value changed from 1 to 0 on November 16th, 2022 due to the delisting of the ordinary share of FORTRESS TRANSP AND INFRA INV on the Nasdaq Exchange.

9 Market Conventions

9.1 Market Calendars and Settlement Conventions

Calendar conventions vary across markets and currencies. The calendar convention for a given currency/market determines the holiday schedule for that market and if pricing and SSAs data will be published on designated holidays.

Please refer to 12.2 Market Calendars and Settlement Conventions for market calendars detailed by market.

⁶ Seventy-two supported asset subcategories can be found in Section 12.7.3

⁷ Thirty-one exchanges or sources can be found in Section 12.7.4



Standard index settlement convention will be same day (e.g., T+0) unless otherwise specified. The market settlement convention varies across markets and currencies.

9.2 Timing of Prices and Reference Data

9.2.1 Bond Pricing

The timing of the bond pricing data collection used for the instruments included in the Index Universe is presented in the table below.

Cycle	Source	Bond Pricing Timing
AMER 8	Primary Source	3:00pm EST (15.00 local New York)
	Ancillary Source	3:00pm EST (15.00 local New York)
EMEA 9	Primary Source	4:00pm GMT/BST (16.00 local London)
	Ancillary Source	4:15pm GMT/BST (16.15 local London)
APAC ¹⁰	Primary Source	4:00pm JST (16.00 local Tokyo)
	Ancillary Source	3:00pm JST (15.00 local Tokyo)

9.2.2 Bond Terms and Conditions

Sovereign, supranational, and corporate bond reference data with terms and conditions for bonds included in the Index Universe, including rating, is collected throughout the day to ensure timely maintenance as well as appropriate quality assurance.

The final timing of terms of reference data is synchronized with the bond pricing data collection used for any currency covered in the Index Universe.

9.2.3 Swap Data Timing

The timing of the swap pricing data collection is coordinated with the respective bond pricing data collection specified for that currency.

⁸ Refers to the currencies and bond markets of the following: CAD, MXN & USD.

⁹ Refers to the currencies and bond markets of the following: CHF, DKK, EUR, GBP, ILS, NOK, SEK & ZAR. Please note that during summer, the local London time changes from GMT (Greenwich Mean Time) to BST (British Summer Time).

¹⁰ Refers to the currencies and bond markets of the following: AUD, CNY, JPY, MYR, & SGD.



Currency / Market	Par Swap Pricing Timing	Reference Rates
USD	3PM ET (15.00 local New York)	ICE Libor Rates 11.55GMT (11:55: local London)
USD Secured Overnight Financing Rate	3PM ET (15.00 local New York)	SOFR 08:00ET (08:00 local New York)
CAD	3PM ET (15.00 local New York)	CDOR 10.15ET (10.15 local Toronto)
EUR	4.15PM GMT (16.15 local London)	EURIBOR® 11.00CET (11.00 local Brussels)
EUR Euro short-term rate	4.30PM GMT (16.30 local London)	€STR 09.00CET (09:00 local Brussels)
GBP	4.15PM GMT (16.15 local London)	ICE Libor Rates 11.55GMT (11:55: local London)
GBP Sterling Overnight Interbank Average rate	4.30PM GMT (16.30 local London)	SONIA 09.00GMT (09:00 local London)

9.2.4 Swaption Data Timing

The timing of the ATM Swaption volatilities data collection is coordinated with the respective bond pricing data collection specified for that currency.

Currency / Market	ATM Swaption Timing	
USD	3PM ET pricing (15.00 local New York)	
CAD	3PM ET pricing (15.00 local New York)	
EUR	4.15PM GMT pricing (16.15 local London)	
GBP	4.15PM GMT pricing (16.15 local London)	



10 Data Sources and Quality Assurance

MSCI uses a well-established global provider of reference and terms & conditions (T&C) data as a consistent source across all markets and segments as well as multiple sources for bonds pricing from readily available data providers whenever relevant and or available.

10.1 Reference Data and Terms and Conditions Quality Assurance

Throughout the day, MSCI applies stringent QA processes to the T&C data to ensure data integrity and the timeliness of changes provided by our vendor. MSCI escalates to the T&C data provider for scenarios such as:

- Daily changes in any critical data fields including maturity date, coupon, call schedule entries, etc.
- Nullified T&C data
- Logical inconsistencies or mismatches between related T&C data fields.

10.2 Pricing Data Quality Assurance

The instruments included in the Index Universe use pricing data from readily available asset pricing products from multiple global price vendors, when available and relevant.

MSCI performs stringent pricing QA to ensure adequate coverage and validity of the pricing data through:

- Asset universe pricing coverage by market
- Static asset price review and vendor confirmation
- Multiple pricing source comparison (when available and relevant)
- Extreme or suspicious price and return review and vendor confirmation

10.2.1 Handling of Missing Prices

In the case of a missing price from vendors, MSCI systematically escalates to vendors to challenges missing prices. In the absence of vendor's response or until vendor responds, for any instrument already eligible for inclusion in the Index Universe with a price missing from vendors, MSCI applies a price filling rule for up to ten consecutive business days after which the asset is dropped from the Index Universe.

MSCI's price filling rules are defined based on the instrument level rating. However, for government bonds issued by sovereign entities in local currency, issuer level ratings are considered in-lieu if instrument level ratings are not available:

For Investment Grade bonds, MSCI applies a flat-spread price filling method. This
method assumes that Investment Grade bond prices are predominantly driven by



changes in the interest rate term structure. In this case, a new price is derived daily by applying the spread as of the date of last available vendor price on top of the relevant daily risk-free curve.

For High-Yield bonds, MSCI applies a flat price filling method. This method
assumes that High-Yield bond prices are predominantly driven by credit specific
characteristics and are not overly sensitive to the interest rate term structure. In
this case, the latest available vendor price is carried forward.

10.2.2 Handling of Outlier Prices

In the case of severe outlying prices MSCI rejects the received price, generates an escalation to the vendor, and applies price filling as described in section 10.2.1. Severe outlying prices are defined as any price received which is negative (<0) or greater than a specified threshold that is determined on a market-by-market basis.

10.2.3 Handling of Abnormal Returns

In the case of receipt of a price which implies a severe outlying return, MSCI rejects the received price, generates an escalation to the vendor and applies price filling as described in section 10.2.1. for up to two consecutive business days. If the vendor does not confirm that the price implying an abnormal return is incorrect within two consecutive business days, the price is deemed valid and no longer rejected.

Severe outlying returns are dynamically defined relative to returns for similar bonds as well as across pricing sources (when available and relevant).

Comparative analysis across multiple pricing sources is leveraged (when available and relevant) to inform severe outlying price and return validation.

11 Data Governance

The Fixed Income Data Committee (FIDC) presides over the development, review and calibration of the fixed income data methodology and provides its recommendations to other product or research level bodies, such as the FIIC (Fixed Income Index Committee).



12 Appendices

12.1 MSCI Rating Methodology

12.1.1 MSCI Average Rating Methodology

To be eligible in the Index Universe, each instrument must be rated by at least one nationally recognized statistical rating organization (NRSRO). For government bonds issued by sovereign entities in local currency, issuer level ratings are provided if the instrument is not rated. MSCI sources ratings from Standard and Poor's Rating Services (S&P) or Moody's Investor Service (Moody's). The MSCI Average Rating is the average rating of S&P and Moody's, rounded up to the nearest integer, if a half value occurs.

The MSCI average rating is based on the mappings and scores below:

Moody's	S&P	Score	MSCI
Aaa	AAA	0	AAA
Aa1	AA+	1	AA+
Aa2	AA	2	AA
Aa3	AA-	3	AA-
A1	A+	4	A+
A2	А	5	А
A3	A-	6	A-
Baa1	BBB+	7	BBB+
Baa2	BBB	8	BBB
Baa3	BBB-	9	BBB-
Ba1	BB+	10	BB+
Ba2	BB	11	BB
Ba3	BB-	12	BB-
B1	B+	13	B+
B2	В	14	В
B3	B-	15	B-
Caa1	CCC+	16	CCC+
Caa2	CCC	17	CCC



Moody's	S&P	Score	MSCI
Caa3	CCC-	18	CCC-
Ca1	CC+	19	CC+
Ca2	СС	20	CC
Ca3	CC-	21	CC-
C1	C+	22	C+
C2	С	23	С
C3	C-	24	C-
D ¹¹	D	25	D

12.1.2 MSCI Issuer Rating Methodology

MSCI currently provides issuer level ratings for government bonds issued by sovereign entities in local currency only. Such bonds will be considered eligible if issuer level ratings are available, regardless of availability of bond level rating. Currently, MSCI supports below sovereign government issuers and corresponding local currencies:

Sovereign Government	Local Currency
United States	USD
Canada	CAD
Austria	EUR
Belgium	EUR
Cyprus	EUR
Estonia	EUR
Finland	EUR
France	EUR
Germany	EUR
Greece	EUR

¹¹ Average ratings methodology applies to defaulted assets too, and default events are reported individually in corporate action

MSCI.COM | Page 37 of 89



Sovereign Government	Local Currency
Ireland	EUR
Italy	EUR
Latvia	EUR
Lithuania	EUR
Luxembourg	EUR
Malta	EUR
Netherlands	EUR
Portugal	EUR
Slovakia	EUR
Slovenia	EUR
Spain	EUR
United Kingdom	GBP

12.2 Market Calendars and Settlement Conventions

12.2.1 Settlement Conventions

For the US and Canada bond settlement shifted to T+2 business days as-of September 2nd, 2017. For all days prior to this date, corporate settlement conventions are T+3 business days to settle.

For EURO and GBP, the specific settlement conventions are determined by various clearing systems and are a function of, instrument type, issuer country of domicile, and type of issuer. With settlement days ranging from T+1 to T+3, 90% of bonds in the Index Universe have a settlement between T+2 and T+3 business days based on our analysis¹².

12.2.2 USD Market Calendar

The US holiday calendar is derived from the SIFMA US holiday guidelines and populated from year 1996 up to 2099. The assumptions of each holiday and its observed rule are outlined below.

¹² Analysis conducted as of April 12, 2021.



Holiday Name	Rule	Observed Rule (If applicable)
New Year's Day	First day of each year	Take the next day as observed holiday if holiday falls on Sunday, no observed holiday if falls on Saturday.
Martin Luther King Day	3 rd Monday of January	N/A
Presidents' Day	3 rd Monday of February	N/A
Good Friday	The Friday before the first Sunday after the first ecclesiastical full moon that occurs on or after March 21st	N/A
Memorial Day	Last Monday of May	N/A
Independence Day	4 th of July	Take the next day as observed holiday if falls on Sunday. Take the preceding day if falls on Saturday.
Labor Day	First Monday of September	N/A
Columbus Day	Second Monday of October	N/A
Veterans Day	11 th of November	Take the next day as observed holiday if holiday falls on Sunday, no observed holiday if falls on Saturday.
Thanksgiving Day	4 th Thursday of November	N/A
Christmas Day	25 th of December	Take the next day as observed holiday if falls on Sunday. Take the preceding day if falls on Saturday.

In addition, the market will close early on 2PM Eastern Time (14.00 local New York) on the weekday preceding or succeeding the following six holidays:

Early Close Date	Observed Rule (if applicable)
Day before New Year's Day	Take the previous Friday if the observed holiday falls on Monday.



Early Close Date	Observed Rule (if applicable)
Thursday before Good Friday	N/A
Friday before Memorial Day	Take the previous Friday.
Day before Independence Day	Take the previous Friday if the observed holiday falls on Monday.
Friday after Thanksgiving Day	N/A
Day before Christmas Day	Take the previous Friday if the observed holiday falls on Monday.

12.2.3 CAD Market Calendar

The CAD holiday calendar is derived from the Toronto Stock Exchange's published settlement holidays and populated from year 1974 up to 2068. The assumptions of each holiday and its observed rule are outlined below.

Holiday Name	Rule	Observed Rule (If applicable)
New Year's Day	First day of each year	Take the next Monday day as observed holiday if holiday falls on Saturday or Sunday.
Family day	3 rd Monday of February	N/A
Good Friday	The Friday before the first Sunday after the first ecclesiastical full moon that occurs on or after March 21 st	N/A
Victoria Day	Penultimate Monday of May	N/A
Canada Day	1 st of July	Take the next day as observed holiday if falls on Sunday, no observed holiday if falls on Saturday.
Civic Holiday	First Monday of August	N/A
Labour Day	First Monday of September	N/A



Holiday Name	Rule	Observed Rule (If applicable)
National Day for Truth and Reconciliation	30 th of September	Take the next Monday day as observed holiday if holiday falls on Saturday or Sunday.
Thanksgiving Day	4 th Thursday of November	N/A
Remembrance Day	11 th of November	Take the next Monday day as observed holiday if holiday falls on Saturday or Sunday.
Christmas Day	25 th of December	Take the next Monday as observed holiday if falls on Sunday or Saturday.
Boxing Day	26 th of December	Take the next Tuesday as observed holiday if falls on Sunday or Monday. Take the next Monday as observed holiday if falls on Saturday.

12.2.4 EURO Market Calendar

The EURO holiday calendar is derived from Trans-European Automated Real-time Gross Settlement Express Transfer (TARGET) settlement holidays and is populated from year 1950 up to 2100. The assumptions of each holiday and its observed rule are outlined below.

Holiday Name	Rule	Observed Rule (If applicable)
New Year's Day	First day of each year	No observed holiday if falls on Saturday or Sunday.
Good Friday	The Friday before the first Sunday after the first ecclesiastical full moon that occurs on or after March 21st	N/A
Easter Monday	First Monday after Good Friday	N/A
Labour Day	1 st of May	No observed holiday if falls on Saturday or Sunday.



Holiday Name	Rule	Observed Rule (If applicable)
Christmas Day	25 th of December	No observed holiday if falls on Saturday or Sunday.
Christmas Holiday	26 th of December	No observed holiday if falls on Saturday or Sunday.

12.2.5 GBP Market Calendar

The GBP holiday calendar is derived from London Stock Exchange's settlement holidays and is populated from year 1960 up to 2069. The assumptions of each holiday and its observed rule are outlined below.

Holiday Name	Rule	Observed Rule (If applicable)
New Year's Day	First day of each year	Take the next Monday day as observed holiday if holiday falls on Saturday or Sunday.
Good Friday	The Friday before the first Sunday after the first ecclesiastical full moon that occurs on or after March 21st	N/A
Easter Monday	First Monday after Good Friday	N/A
Early May Bank Holiday ¹³	First Monday in May	N/A
Late May Bank Holiday	Last Monday in May	N/A
Summer Bank Holiday	First Monday in August	N/A
Christmas Day	25 th of December	Take the next Monday as observed holiday if falls on Sunday or Saturday.
Boxing Day	26 th of December	Take the next Tuesday as observed holiday if falls on Sunday or Monday. Take the next

¹³ In 2020, this holiday was moved to May 8 (Friday) to coincide with Victory in Europe Day.



Holiday Name	Rule	Observed Rule (If applicable)
		Monday as observed holiday if falls on Saturday.

12.2.6 AUD Market Calendar

The AUD holiday calendar is derived from Australian Stock Exchange Settlement Holidays and is populated from 1988 up to 2073. The assumptions of each holiday and its observed rules (if any) are outlined below.

Holiday Name	Rule	Observed Rule (If applicable)
New Year's Day	First day of each year	Take the next Monday day as observed holiday if holiday falls on Saturday or Sunday.
Australia Day	16 th of January	Take the next Monday day as observed holiday if holiday falls on Saturday or Sunday.
Good Friday	The Friday before the first Sunday after the first ecclesiastical full moon that occurs on or after March 21	N/A
Easter Monday	First Monday after Good Friday	N/A
ANZAC Day	25 th of April	Take the next Monday day as observed holiday if holiday falls on Saturday or Sunday.
King's Birthday	2 nd Monday in June	N/A
Christmas Day	25 th of December	Take the next Monday day as observed holiday if holiday falls on Saturday or Sunday.
Boxing Day	26 th of December	Take the next Tuesday as observed holiday if falls on



Holiday Name	Rule	Observed Rule (If applicable)
		Sunday or Monday. Take the next Monday as observed holiday if falls on Saturday.

12.2.7 DKK Market Calendar

The DKK holiday calendar is derived from OMX Nordic Exchange Copenhagen Settlement Holidays and is populated from 1996 up to 2073. The assumptions of each holiday and its observed rules are outlined below.

Holiday Name	Rule	Observed Rule (If applicable)
New Year's Day	First day of each year	N/A
Holy Thursday	Last Thursday before Good Friday	N/A
Good Friday	The Friday before the first Sunday after the first ecclesiastical full moon that occurs on or after March 21	N/A
Easter Monday	First Monday after Good Friday	N/A
General Prayer Day	4 th Friday after Easter Sunday	N/A
Ascension Day	6 th Thursday after Easter Sunday	N/A
Day After Ascension	The next day after Ascension Day	N/A
Whitmonday	51st day after Easter	N/A
Constitution Day	5 th of June	N/A
Christmas Eve	24 th of December	N/A
Christmas Day	25 th of December	N/A



Holiday Name	Rule	Observed Rule (If applicable)
Christmas Holiday	26 th of December	N/A
New Year's Eve	31st of December	N/A

12.2.8 NOK Market Calendar

The NOK holiday calendar is derived from Oslo Bors Settlement Holidays and is populated from 1988 up to 2073. The assumptions of each holiday and its observed rules (if any) are outlined below.

Holiday Name	Rule	Observed Rule (If applicable)
New Year's Day	First day of each year	N/A
Holy Thursday	Last Thursday before Good Friday	N/A
Good Friday	The Friday before the first Sunday after the first ecclesiastical full moon that occurs on or after March 21	N/A
Easter Monday	First Monday after Good Friday	N/A
Labour Day	1 st of May	N/A
Constitution Day	17 th of May	N/A
Ascension Day	6 th Thursday after Easter Sunday	N/A
Whitmonday	51st day after Easter	N/A
Christmas Eve	24 th of December	N/A
Christmas Day	25 th of December	N/A
Boxing day	26 th of December	N/A
New Year's Eve	31st of December	N/A



12.2.9 SEK Market Calendar

The SEK holiday calendar is derived from OMX Nordic Exchange Stockholm Settlement Holidays and is populated from year 1988 up to 2073. The assumptions of each holiday and its observed rule are outlined below.

Holiday Name	Rule	Observed Rule (If applicable)
New Year's Day	First day of each year	N/A
Epiphany	6 th of January	N/A
Good Friday	The Friday before the first Sunday after the first ecclesiastical full moon that occurs on or after March 21	N/A
Easter Monday	First Monday after Good Friday	N/A
Labour Day	1 st of May	N/A
Ascension Day	6 th Thursday after Easter Sunday	N/A
National Day	6 th of June	N/A
Midsummer Eve OBS	The Friday between 19 th of June and 25 th of June	N/A
Christmas Eve	24 th of December	N/A
Christmas Day	25 th of December	N/A
Boxing day	26 th of December	N/A
New Year's Eve	31st of December	N/A

12.2.10 ZAR Market Calendar

The ZAR holiday calendar is derived from Johannesburg Stock Exchange Settlement Holidays and is populated from year 1988 up to 2073. The assumptions of each holiday and its observed rule are outlined below.



Holiday Name	Rule	Observed Rule (If applicable)
New Year's Day	First day of each year	Take the next Monday day as observed holiday if holiday falls on Saturday or Sunday.
Human Rights Day	21st of March	N/A
Good Friday	The Friday before the first Sunday after the first ecclesiastical full moon that occurs on or after March 21	N/A
Family Day (Easter Monday)	First Monday after Good Friday	N/A
Freedom Day	27 th of April	N/A
Workers' Day	1 st of May	N/A
Youth Day	16 th of June	Take the next Monday day as observed holiday if holiday falls on Saturday or Sunday.
National Women's Day	9 th of August	N/A
Heritage Day	24 th of September	Take the next Monday day as observed holiday if holiday falls on Saturday or Sunday.
Day of Goodwill	16 th of December	N/A
Christmas Day	25 th of December	N/A
Day of Goodwill	26 th of December	N/A

12.2.11 MXN Market Calendar

The MXN holiday calendar is derived from Mexico Stock Exchange Settlement Holidays and is populated from year 1988 up to 2073. The assumptions of each holiday and its observed rule are outlined below.



Holiday Name	Rule	Observed Rule (If applicable)
New Year's Day	First day of each year	N/A
Constitution Day	1 st Monday in February	N/A
Juarez's Birthday	3 rd Monday in March	N/A
Holy Thursday	Last Thursday before Good Friday	N/A
Good Friday	The Friday before the first Sunday after the first ecclesiastical full moon that occurs on or after March 21	N/A
Labour Day	1 st of May	N/A
Independence Day	16 th of September	N/A
All Souls' Day	2 nd of November	N/A
Mexican Revolution	3 rd Monday in November	N/A
Our Lady of Guadalupe	12 th of December	N/A
Christmas Day	25 th of December	N/A

12.2.12 JPY Market Calendar

The JPY holiday calendar is derived from Tokyo Stock Exchange Settlement Holidays and is populated from year 1988 up to 2073. The assumptions of each holiday and its observed rule are outlined below.

Holiday Name	Rule	Observed Rule (If applicable)
New Year's Day	First day of each year	N/A
Bank Holiday 2	2 nd of January	N/A
Bank Holiday 3	3 rd of January	N/A
Coming of Age (Adults') Day	2 nd Monday in January	N/A



Holiday Name	Rule	Observed Rule
		(If applicable)
National Founding Day	11 th of February	Take the next Monday day as observed holiday if holiday falls on Sunday.
Emperor's Birthday	23 rd of February	Take the next Monday day as observed holiday if holiday falls on Sunday.
Vernal Equinox	Usually on 20 th or 21 st of March. The date of the holiday is not officially declared until February of the previous year, due to the need for recent astronomical measurements.	Take the next Monday day as observed holiday if holiday falls on Sunday.
Showa Day (formerly Greenery Day)	29 th of April	Take the next Monday day as observed holiday if holiday falls on Sunday.
Constitution Day	3 rd of May	N/A
Greenery Day (formerly National Holiday)	4 th of May	N/A
Children's Day	5 th of May	Take the next Monday day as observed holiday if holiday falls on Sunday.
Marine Day	3 rd Monday in July	N/A
Mountain Day	11 th of August	Take the next Monday day as observed holiday if holiday falls on Sunday.
Respect for the Aged Day	3 rd Monday in September	N/A
Autumn Equinox	Usually on 22 nd or 23 rd of March. The date of the holiday is not officially declared until February of the previous year, due to the need for recent astronomical measurements.	Take the next Monday day as observed holiday if holiday falls on Sunday.



Holiday Name	Rule	Observed Rule (If applicable)
Health-Sports Day	2 nd Monday in October	N/A
Culture Day	3 rd of November	Take the next Monday day as observed holiday if holiday falls on Sunday.
Labour Thanksgiving Day	23 rd of November	Take the next Monday day as observed holiday if holiday falls on Sunday.
New Year's Eve	31st of December	N/A

12.2.13 MYR Market Calendar

The MYR holiday calendar is derived from Bursa Malaysia Settlement Holidays and is populated from year 1995 up to 2073. The assumptions of each holiday and its observed rule are outlined below.

Holiday Name	Rule	Observed Rule (If applicable)
New Year's Day	First day of each year	Take the next Monday day as observed holiday if holiday falls on Sunday.
Lunar New Year 1*	1 st day of 1 st lunar month	N/A
Lunar New Year 2*	2 nd day of 1 st lunar month	N/A
Federal Territory Day	1 st of February	Take the next Monday day as observed holiday if holiday falls on Sunday.
Thaipusam*	The day of 1 st full moon during the Tamil month of Thai	N/A
Nuzul Al Quran*	17 th of 9 th month in Islamic calendar	N/A
Hari Raya Puasa 1*	Last day of 9 th month in Islamic calendar	N/A
Hari Raya Puasa 2*	First day of 10 th month in Islamic calendar	N/A



Holiday Name	Rule	Observed Rule (If applicable)
Labour Day	1 st of May	Take the next Monday day as observed holiday if holiday falls on Sunday.
Wesak Day*	1st full moon day of May	N/A
Birthday of Yang DiPertuan Agong	1 st Monday in June	N/A
Hari Raya Haji*	10 th of the last month in Muslim calendar	N/A
First Day of Muharram*	First day of Islamic calendar	N/A
National Day	31 st of August	Take the next Monday day as observed holiday if holiday falls on Sunday.
Malaysia Day	16 th of September	Take the next Monday day as observed holiday if holiday falls on Sunday.
Prophet's Birthday*	12 th of 3 rd month in Islamic calendar	N/A
Deepavali*	15 th of 8 th month of India calendar as observed hol holiday falls on S	
Christmas Day	25 th of December	Take the next Monday day as observed holiday if holiday falls on Sunday.

^{*} Holiday varies every year based on the calendar rules it follows

12.2.14 CHF Market Calendar

The CHF holiday calendar is derived from SIX Swiss Exchange Settlement Holidays and is populated from year 1988 up to 2073. The assumptions of each holiday and its observed rule are outlined below.



Holiday Name	Rule	Observed Rule (If applicable)
New Year's Day	First day of each year	N/A
Berchtoldstag	2 nd of January	N/A
Good Friday	The Friday before the first Sunday after the first ecclesiastical full moon that occurs on or after March 21	N/A
Easter Monday	First Monday after Good Friday	N/A
Labour Day	1 st of May	N/A
Ascension Day	6 th Thursday after Easter Sunday	N/A
Whit Monday	51st day after Easter	N/A
National Day	1 st of August	N/A
Christmas	25 th of December	N/A
St. Stephen's Day	26 th of December	N/A

12.2.15 SGD Market Calendar

The SGD holiday calendar is derived from Singapore Exchange Settlement Holidays and is populated from year 1988 up to 2073. The assumptions of each holiday and its observed rule are outlined below.

Holiday Name	Rule	Observed Rule (If applicable)
New Year's Day	First day of each year	Take the next Monday day as observed holiday if holiday falls on Sunday.
Lunar New Year 1*	1 st day of 1 st new moon of lunar calendar	N/A
Lunar New Year 2*	2 nd day of 1 st new moon of lunar calendar	N/A



Holiday Name	Rule	Observed Rule (If applicable)
Good Friday	The Friday before the first Sunday after the first ecclesiastical full moon that occurs on or after March 21st	N/A
Hari Raya Puasa*	Last day of the 9 th month of the Islamic calendar	N/A
Labour Day	1 st of May	Take the next Monday day as observed holiday if holiday falls on Sunday.
Vesak Day*	1st full moon day of May	N/A
Hari Raya Haji*	9 th of the final month of the Islamic calendar	N/A
National Day	9 th of August	Take the next Monday day as observed holiday if holiday falls on Sunday.
Deepavali*	15 th of 8 th month of India calendar	Take the next Monday day as observed holiday if holiday falls on Sunday.
Christmas Day	25 th of December	Take the next Monday day as observed holiday if holiday falls on Sunday.

Holiday with * varies every year based on the specific calendars they refer

12.2.16 CNY Market Calendar

The CNY holiday calendar is derived from Shanghai Stock Exchange A-shares Settlement Holidays and is populated from year 1988 up to 2073. The assumptions of each holiday and its observed rule are outlined below.

Holiday Name	Rule	Observed Rule (If applicable)
New Year's Day	First day of each year	Take the next Monday day as observed holiday if holiday falls on Saturday or Sunday.



Holiday Name	Rule	Observed Rule (If applicable)
Lunar NY Eve*	Last day of lunar calendar	Take the next Monday day as observed holiday if holiday falls on Saturday or Sunday.
Lunar New Year*	6 days starting from 1 st day of 1 st new moon of lunar calendar	Take the next Monday day as observed holiday if holiday falls on Saturday or Sunday.
Qingming Festival*	15 th day after Spring Equinox - either the 4 th , 5 th , or 6 th of April	Take the next Monday day as observed holiday if holiday falls on Saturday or Sunday.
Labour Day	3 days starting from the 1st of May	Take the next Monday day as observed holiday if holiday falls on Saturday or Sunday.
Dragon Boat Festival*	5 th day of the 5 th month in the lunar calendar	Take the next Monday day as observed holiday if holiday falls on Saturday or Sunday.
Mid-Autumn Festival*	15 th day of the 8 th month in lunar calendar	Take the next Monday day as observed holiday if holiday falls on Sunday.
National Day	7 days starting from 1 st of October	Take the next Monday day as observed holiday if holiday falls on Sunday.

^{*} Holiday varies every year based on the calendar rules it follows

12.2.17 ILS Market Calendar

The ILS holiday calendar is derived from Tel Aviv Stock Exchange Settlement Holidays and is populated from year 1988 up to 2073. The assumptions of each holiday and its observed rule are outlined below. According to Israel exchange market conventions, trading days start from Sunday to Thursday and weekends include Friday and Saturday.



Holiday Name	Rule	Observed Rule (If applicable)
Feast of Purim (Tel Aviv) *	14 th of the month Adar in Jewish calendar	N/A
Pesach Day 1*	15 th of the moth Nissan in Jewish calendar	N/A
Pesach Day 7*	6 days after Pesach Day 1	N/A
National Independence Day*	5 th day of lyar in the Hbrew calendar	N/A
Shavuot*	6 th of the month Sivan in Jewish calendar	N/A
Fast of Ninth of Ab*	9 th of the month Av in Jewish calendar	N/A
Rosh Hashana*	First day in Jewish calendar	N/A
Rosh Hashana 2nd day*	Second day in Jewish calendar	N/A
Yom Kippur Eve*	9 th of the month Tishri in Jewish calendar	N/A
Yom Kippur*	10 th of the month Tishri in Jewish calendar	N/A
Sucot Day 1*	15 th of the month Tishri in Jewish calendar	N/A
Sucot Day 8*	7 days after Sucot Day 1	N/A

^{*} Holiday varies every year based on the calendar rules it follows

12.3 Currency Specific Model Definitions & Reference Curves

12.3.1 Zero-Coupon Government Curves

Zero-coupon government curves are derived using the most relevant methodology for each currency / market. The constituent basket used in estimation is defined as any Government issued fixed coupon bond with the following properties:

- Not inflation linked
- Not callable



Not the on-the-run bond for its associated benchmark tenor

The table below provides more details about the curve methodology and the constituent basket by currency / market.

Currency / Market	Constituent Baskets
AUD	Govt Bonds > 3M to Maturity
CAD	T-Bills between 1M and 6M and off-the-run T-bonds >1Y to Maturity
CHF	Govt Bonds > 9M to Maturity
CNY	Govt Bonds > 6M to Maturity
DKK	Bills between 1M and 6M and Govt Bonds >1Y to Maturity
EURO	Bubills between 3M and 6M and off-the-run Schaetze, Bobls, and Bunds >1Y to Maturity
GBP	T-Bills between 1M and 6M and off-the-run Gilts >1Y to Maturity
ILS	Govt Bonds > 6M to Maturity
JPY	Bills between 1M and 6M and Govt Bonds >1Y to Maturity
MXN	Govt Bonds > 6M to Maturity
MYR	Govt Bonds > 6M to Maturity
NOK	Govt Bonds > 9M to Maturity
SEK	Bills between 1M and 6M and Govt Bonds >1Y to Maturity
SGD	Govt Bonds > 6M to Maturity
USD	1M, 3M, 6M, 1Y Benchmark T-Bills, and off-the-run T-notes and T- bonds >1Y to Maturity
ZAR	Govt Bonds > 1Y to Maturity

12.3.2 Zero-Coupon Swap Curve

Zero-coupon swap curves are used to create a forward-looking expectation for the reference rates which are used in the pricing of fixed-to-float bonds. Additionally, swap curves are used to calibrate the short-rate volatility and the mean reversion speed parameters of the option pricing model for optionable bonds when at-the-money swaption surface is not available.

12.3.2.1 Zero-Coupon Swap Curve



Currency / Market	Constituent Baskets
USD	ICE Libor: Overnight, 1-Week, 2-Week, 1-Month, 2-Month, 3- Month
	Par-Swap: USD Semi-Annual Par Swap Rates on 3-Month ICE Libor, snap at 15:00 local New York from 1 to 10Y, plus 12Y, 15Y, 20Y and 30Y.
CAD	CDOR: 3-Month
	Par-Swap: CAD Semi-Annual Par Swap Rates on 3-Month CDOR, snap at 15:00 local New York from 2Y to 10Y, plus 12Y, 15Y, 20Y, 25Y, and 30Y.
EURO	EURIBOR®: 6-Month, published at 11.00 Brussels
	Par-Swap: EUR Annual Par Swap Rates on 6-Month EURIBOR®, snap at 16.15 local London from 1Y to 15Y, plus 20Y, 25Y, 30Y, 40Y, and 50Y.
GBP	ICE Libor: 6-Month
	Par-Swap: GBP Semi-Annual Par-Swap Rates on 6-Month Libor, snap 16:15 local London from 1Y to 10Y, plus 12Y, 15Y, 20Y, 25Y, 30Y, 40Y, and 50Y.

12.3.2.2 Zero-Coupon Overnight Indexed Swap Curve

Currency / Market	Constituent Baskets
USD	SOFR: Overnight
	Par-Swap: USD SOFR At-maturity and Annual Par Swap Rates on Overnight SOFR, snap at 15:00 local New York from 1 to 3W, monthly from 1M to 12M; 15M, 18M; yearly from 2Y to 10Y; 12Y; each 5 years from 20Y to 50Y.
EURO	€STR: Overnight
	Par-Swap: EUR €STR At-maturity and Annual Par Swap Rates on Overnight €STR, snap at 16:30 local London from 1 to 6W, monthly from 1M to 12M; quarterly from 15M to 33M; yearly from 3Y to 30Y; each 10 years from 40Y to 60Y.
GBP	SONIA: Overnight
	Par-Swap: GBP SONIA At-maturity and Annual Par Swap Rates on Overnight SONIA, snap at 16:30 local London from 1 to 3W, monthly from 1M to 12M; quarterly from 15M to 21M; yearly from 2Y to 15Y; each 10 years from 30Y to 70Y.



On December 13th, 2021, the swap curves for USD, EURO and GBP transitioned to Overnight Index Swaps used in the pricing of fixed-to-float bonds which are indexed to their corresponding alternative reference rate. This is to address the continuity of Swap curves after LIBOR Cessation. In the case of EURO, a multi-rate approach is taken with both EURIBOR® and €STR swap curves to co-exist.

12.3.3 ATM Swaption Implied Volatility Surface

The ATM swaption volatilities are used to calibrate the short rate volatility and the mean reversion speed parameters of the option pricing model. They are passed to the option pricing model as-is, no transformation of the swaption surface is applied.

The table below provides more details about the instruments used in the construction of the At-the-Money Swaption Surface by currency / market.

Currency / Market	Swap Terms	Option Terms	Reference Rates
USD	2-Year Swap, 10- Year Swap	1M, 3M, 6M, 1Y, 2Y, 3Y, 4Y, 5Y, 7Y, 10Y, 15Y, 20Y, 25Y, and 30Y.	ICE Libor
CAD	2-Year Swap, 10- Year Swap	1M, 3M, 6M, 1Y, 2Y, 3Y, 4Y, 5Y, 7Y, and 10Y.	CDOR
EURO	2-Year Swap, 10- Year Swap	1M, 3M, 6M, 1Y, 2Y, 3Y, 4Y, 5Y, 7Y, 10Y, 15Y, 20Y, 25Y, and 30Y.	ICE Libor
GBP	2-Year Swap, 10- Year Swap	1M, 3M, 6M, 1Y, 2Y, 3Y, 4Y, 5Y, 7Y, 10Y, 15Y, 20Y, 25Y, and 30Y.	ICE Libor
GBP	2-Year Swap, 10- Year Swap	1M, 3M, 6M, 9M,1Y,18M, 2Y, 3Y, 4Y, 5Y, 6Y, 7Y,8Y,9Y,10Y, 12Y,15Y, 20Y, 25Y, and 30Y.	SONIA

On December 13th, 2021, the volatilities for GBP (Pound Sterling) ATM Swaption used in the option pricing model transitioned to volatilities which are indexed and discounted to Sterling Overnight Interbank Average rate (SONIA). This is to address the continuity of ATM Swaptions after LIBOR Cessation.



12.4 Data for Back-Calculated History

This section lists the variations / assumptions used for deriving the data supporting the back-calculated history of the Index Universe.

Unless it is stated otherwise, the data quality assurance for reference data and term and conditions as well as pricing detailed in section 0



Data Sources and Quality Assurance is also applied for history.

12.4.1 For USD Index Universe

12.4.1.1 Bond Pricing for Treasury and Corporate Bonds

Historical pricing information for the period ranging from Feb 17, 2005, to Sep 13, 2018, has been sourced from end-of-day (EOD) pricing sources reflecting 8PM Eastern Time (20.00 local New York) fixed income asset prices.

12.4.1.2 Par-Swap Pricing

Historical swap pricing for the period ranging from Jan 1, 2005, to Jun 27, 2018, has been sourced from end-of-day (EOD) swap pricing sources reflecting prices as-of 5PM Eastern Time (17.00 local New York).

12.4.1.3 ATM Swaption Implied Volatility

Swaption collection as of 3PM Eastern Time (15.00 local New York) is only available beginning Aug 1, 2018, all historical prices prior to this date represent "market close" values. Swaption market close timing varies by market, for the US market, the effective close price represents data as-of 4PM Eastern Time (16.00 local New York).

Prior to the beginning of the ATM swaption surface time series (Aug 22, 2012), the swap curve is used for pricing the call option associated with puttable and callable bonds.

12.4.2 For CAD Index Universe

12.4.2.1 Bond Pricing for Treasury and Corporate Bonds

Historical pricing information for the period ranging from Feb 17, 2005, to Sep 13, 2018, has been sourced from end-of-day (EOD) pricing sources reflecting 8PM Eastern Time (20.00 local New York) fixed income asset prices.

12.4.2.2 Par-Swap Pricing

Historical swap pricing for the period ranging from Jan 1, 2005, to Sep 10, 2019, has been sourced from end-of-day (EOD) swap pricing sources reflecting prices as-of 5PM Eastern Time (17.00 local New York).

12.4.2.3 ATM Swaption Implied Volatility

Swaption collection as of 3PM Eastern Time (15.00 local New York) is only available beginning Nov 26, 2019, all historical prices prior to this date represent "market close" values. Swaption market close timing varies by market, for the US market, the effective close price represents data as-of 4PM Eastern Time (16.00 local New York).

12.4.3 For EURO Index Universe

12.4.3.1 Bond Pricing for Treasury and Corporate Bonds



Historical pricing information for the period ranging from Apr 8, 2005, to Oct 8, 2019, has been sourced from end-of-day (EOD) pricing sources reflecting 23.00 GMT fixed income asset prices.

12.4.3.2 Par-Swap Pricing

Historical swap pricing for the period ranging from Jan 1, 2005, to Dec 13, 2019, has been sourced from end-of-day (EOD) swap pricing sources reflecting prices as-of 21.15 GMT.

12.4.3.3 ATM Swaption Implied Volatility

Prior to the beginning of the ATM swaption surface time series (Feb 7, 2013), the swap curve is used for pricing the call option associated with puttable and callable bonds.

12.4.4 For GBP Index Universe

12.4.4.1 Bond Pricing for Treasury and Corporate Bonds

Historical pricing information for the period ranging from Apr 8, 2005, to Oct 8, 2019, has been sourced from end-of-day (EOD) pricing sources reflecting 23.00 GMT fixed income asset prices.

12.4.4.2 Par-Swap Pricing

Historical swap pricing for the period ranging from Jan 1, 2005, to Dec 3, 2019, has been sourced from end-of-day (EOD) swap pricing sources reflecting prices as-of 21.15 GMT.

12.4.4.3 ATM Swaption Implied Volatility

Prior to the beginning of the ATM swaption surface time series (Feb 7, 2013), the swap curve is used for pricing the call option associated with puttable and callable bonds.

12.5 Corporate Event Terminology

Event Type - Represents the reason for a change in the value of the amount outstanding on the instrument level.

Event Effective Date - Represents a schedule of the history and proforma of all obtainable dates of changed amounts outstanding.

Redemption Price - In case of an issuance, this is the price at which the public may purchase the individual tranche of the offered security, from the underwriter(s). In case of a redemption event, it represents price at which the issuer redeemed the individual tranche of the security.

Effective Instrument ID - Represents the exchanged/funged instrument from the existing instrument.

The below is a summary of supported event types and their definitions.



Event	Description	Details
CAN	Cancelled	Cancelation of debt issued by the issuer due to any event or any other cause. No change in identifier or transfer of amount to any existing or new security. The debt is terminated.
CAP	Capitalization of Interest	Increase in the principal amount outstanding of a security if the issuer has an option to add unpaid interest to the amount outstanding
CLD	Called	Debt issued by the issuer is called. No change in identifier or transfer of amount to any existing or new security. The debt is terminated.
СРТ	Call – Pro Rata	Debt issued by the issuer is partially called. No change in identifier or transfer of amount to any existing or new security. The debt is still alive.
CUR	Currency Redenomination	Used when a country has a currency redenomination.
DEF	In Default	When the bond issuer fails to make an interest or principal payment within the specific period. No change in identifier or transfer of amount to any existing or new security.
EXC	Exchange/Converted	Existing security is fully exchanged to new security then the asset status is updated to Exchanged/Converted. The new identifier will be generated, and the exchanged amount of the old security will be transferred to new security.
FDD	Repaid via Final Default Distribution	Generally, NOT CLEAR constitutes as a part of bankruptcy proceedings and creditors' claims are settled. No change in identifier or transfer of amount to any existing or new security.
FNG	Funged	Funging is a process of retiring the temporary identifiers and merging the temporary security (baby bond) with the permanent security (mother bond). There will be a temporary identifier/ identifier (Baby bond) which trades separately for certain days (generally 40 days) and then 'funged' with the original security post then the asset status for the baby bond is updated as FNG (inactive) and the amounts will be added to the current amount outstanding of mother bond thereby resulting amount outstanding as 0 for the temporary identifier (baby bond).



Event	Description	Details
IEX	Issued in Exchange	Issuance of a new instrument due to conversion or exchange from an old instrument. The amount outstanding is transferred from the old instrument.
INF	Increase due to Funding	Increase in amount outstanding of a mother bond due to funging of a baby bond.
ISA	Issuance due to a Switch Auction	Increase in amount outstanding due to switch auction.
ISS	Issued	When an instrument past its first settlement date and is available in the market. External identifiers will be made available. Amount outstanding may change if "ISS" status in use.
LIQ Liquidated proceeding and creditors' cla in identifier or transfer of am		Generally, the debt is liquidated as part of bankruptcy proceeding and creditors' claims are settled. No change in identifier or transfer of amount to any existing or new security
MAT	Expired/Matured	When the debt is fully repaid by issuer on the scheduled maturity date and no other action occurred that resulted in a full repayment before the maturity date.
MLT	Multiple Actions	When the reduction in the amount outstanding of the debt is due to multiple corporate action events.
NAC	Not Active	When vendor has confirmed information that the asset is inactive, but the reason is unknown. For example, if we receive a Null/Void or worthless status from clearing house, the issuer was in default for many years and no bankruptcy proceedings is ongoing in any court of law then we will update the asset as NAC.
OVA	Overallotment	Increase in outstanding amount due to overallotment from the issuer.
PPT	Prepayment	Decrease in outstanding amount due to Prepayment made by the issuer.
PRE	Preliminary	Instruments that are added based on initial data for Norwegian bonds, without Final Terms and Conditions.
PRT	Prepayment – Pro Rata	When each bondholder is paid out as part of repurchase.
PUT	Put	When a security is fully repaid via the exercise of a put option then we update asset status as 'Put.'



Event	Description	Details
RBM	Repaid before Maturity	When the debt is fully repaid by the issuer before maturity and the repayment was not a result of a call or a put.
RDM	Euro Redenominated	Security redenominated in EUR when the country responsible for the currency of denomination joins the European Monetary Union.
REF	Refinancing Transaction	When the issuer redeems a portion of the debt by replacing it with a new debt obligation.
REM	Remarketing	When the security is remarketed by the remarketing agent with few changes in terms and conditions.
REO	Reorganization	Represents the principal reduction in a security due to restructuring of the security to equity/other issuances.
REP Repurchased/Bought option by the issuer and not the call of the security repurchased is not tra		The outstanding debt is fully bought back by repurchase option by the issuer and not the call option. The amount of the security repurchased is not transfer to any existing or new security. The security is turned to inactive.
RES	Restructured	The existing debt of the issuing entity is restructured into new debt, equity, preferred stock, etc. as part of bankruptcy proceedings. The restructured debt may convert into new securities (debt, equity, preferred stock, etc.) as per the plan of reorganization approved by the bankruptcy court or via voluntary restructuring.
REV	Reverse Auction	When there is a decrease in amount when the seller of the security (the holder) places bids to retire the debt.
RMK	Remarketed	When the security is remarketed by the remarketing agent with few changes in terms and conditions then we update the status of bond to remarketed (active status). Remarketed means investor will have the option to sell their bonds to the market. The re-marketing agent will manage the resale process. The remarketing agent receives notices from investors who want to sell their bonds. The remarketing agent then surveys the market to determine a rate at which all the bonds being put up for sale can be sold to other investors. Sometimes new identifier is generated.
RPN	Reopened	Re-opening is an option of the issuer to issue additional Notes under the original indenture without any new identifiers. The 'Reopened' securities will have identical terms and conditions same as the notes originally issued save for the amount, issue price and settlement date. These reopening securities will be immediately



Event	Description	Details	
		consolidated and form a single series with the already issued and outstanding securities. There will be an increase in amount outstanding. There will not be a new identifier issued/assigned.	
RTA	Retained Amount	When issuers market their bonds and retain a small portion of the issue amount and sell it later when they need funds, which are represented as retained amount.	
RTP	Reinstatement – Pro Rata	Issuers can reinstate the amount written down. This event is related to Contingent Convertible bonds only.	
TEN	Tendered	The security is fully bought back as part of a tender offer by the issuer. No change in identifier or transfer of amount to any existing or new security. The security is either fully or partially repaid by the issuer which leads to a reduction in amount outstanding. (In case of a partial tender we will not update the asset status).	
UNK	Unknown	Represents all remaining uncategorized events not listed herein due to no details received from vendor, in terms of the event nature. The outstanding amount change is published, without further specifying the details.	
WDP	Write Down – Pro Rata	Issuers can write down their Contingent Convertible bonds on a pro rata basis.	
WRT	Write Down	Contingent Convertible bonds that absorb losses when the capital of the issuing bank falls below a certain level.	
CAN	Cancelled	Cancelation of debt issued by the issuer due to any event or any other cause. No change in identifier or transfer of amount to any existing or new security. The debt is terminated.	

12.5.1 Issuer Corporate Actions Examples

12.5.1.1 Issuer Bankruptcy

In May 2012, issuer RESIDENTIAL CAPITAL LLC filed for chapter 11 bankruptcy protection and bond US76113BAR06 under this issuer changed status to "DEF" (in default). The issuer was liquidated in December 2013 and the asset status was changed to "LIQ" (liquidation).

T&C Received from Vendor



I								
ISIN	EFF_DA TE	END_DA TE	ASSET_STAT US_CD	ISSUER_LONG_ NAME	AMT_OU TSD			
US76113B AR06	4/17/20 12	5/13/20 12	ISS	RESIDENTIAL CAPITAL LLC	4734160 00			
US76113B AR06	5/14/20 12	12/16/2 013	DEF	RESIDENTIAL CAPITAL LLC	4734160 00			
US76113B AR06	12/17/2 013	12/31/3 999	LIQ	RESIDENTIAL CAPITAL LLC	0			
	Index Universe							
ISIN	EFF_DA TE	END_DA TE	MARKET_STA TUS	ISSUER_NAME	OUTSTD			
US76113B AR06	4/18/20 12	5/13/20 12	ISS	RESIDENTIAL CAPITAL LLC	4734160 00			
US76113B AR06	5/14/20 12	12/16/2 013	DEF	RESIDENTIAL CAPITAL LLC	4734160 00			
US76113B AR06	12/17/2 12/31/3 013 999		LIQ	RESIDENTIAL CAPITAL LLC	0			
		Issuer An	nount Outstandii	ng				
DATE		ISSUE	AMT_OU	TSTD				
7/30/2013	RESIDENTIAL CAPITAL LLC			1770388	8641			
12/17/201 3	RES	SIDENTIAL CA	APITAL LLC	0				

12.5.1.2 Issuer Name Change

In December 2018, issuer WESTROCK RKT CO changed its name to WESTROCK RKT LLC. This event does not affect its outstanding amount nor the relationship between the parent and child entity. It is treated in the following manner:

T&C Received from Vendor								
ISIN	EFF_DA	END_DA	ASSET_STAT	ISSUER_LONG_	AMT_OU			
	TE	TE	US_CD	NAME	TSD			
US772739	11/2/20	12/27/2	ISS	WESTROCK	3990000			
AL23	18	018		RKT CO	00			
US772739	12/28/2	5/8/201	ISS	WESTROCK	3990000			
AL23	018	9		RKT LLC	00			



	Index Universe								
ISIN	EFF_DA TE	END_DA TE	MARKET_STA TUS	ISSUER_NAME	OUTSTD				
US772739 AL23	11/2/20 12/27/2 18 018		ISS	WESTROCK RKT CO	3990000 00				
US772739 AL23	12/28/2 018	5/8/201 9	ISS	WESTROCK RKT LLC	3990000 00				
		Issuer An	nount Outstandi	ng					
DATE		ISSUE	R	AMT_OU	TSTD				
12/27/201 8		WESTROCK	1450000	0000					
12/28/201 8		WESTROCK F	RKT LLC	1450000	0000				

12.5.1.3 Issuer Merger

In May 2019, COOPER INDUSTRIES merged into EATON CORPORATION, and the assets under issuer COOPER US INC (subsidiary of Cooper Industries) changed issuer to EATON ELECTRIC HOLDINGS LLC with outstanding amount transferred to EATON ELECTRIC HOLDINGS LLC. This event is treated as follows:

	T&C Received from Vendor						
ISIN	EFF_ DATE	END_ DATE	ISSUER_LONG_NA ME	PARENT_ISSUER_ LONG_NAME	AMT_ OUTSD		
US2168 71AE36	5/28/ 2019	5/28/ 2019	COOPER US INC	COOPER INDUSTRIES	23896 7000		
US2168 71AE36	5/29/ 2019	12/31 /3999	EATON ELECTRIC HOLDINGS LLC	EATON CORPORATION PLC	23896 7000		
			Index Universe				
ISIN	EFF_ DATE	END_ DATE	ISSUER_NAME	P_ISSUER_NAME	OUTST D		
US2168 71AE36	5/28/ 2019	5/28/ 2019	COOPER US INC	COOPER INDUSTRIES	23896 7000		
US2168 71AE36	5/29/ 2019	12/31 /3999	EATON ELECTRIC HOLDINGS LLC	EATON CORPORATION PLC	23896 7000		



	Issuer Amount Outstanding							
DATE	ISSUER	AMT_OUTSTD						
5/28/20 19	COOPER US INC	238967000						
5/28/20 19	EATON ELECTRIC HOLDINGS LLC	N/A						
5/29/20 19	COOPER US INC	0						
5/29/20 19	EATON ELECTRIC HOLDINGS LLC	238967000						

12.5.1.4 Issuer Acquisition

BECTON DICKINSON acquired BARD (C.R.) by the end of 2017, and the assets under issuer C R BARD INC did not change issuer but added BECTON DICKINSON AND CO as its parent entity. The outstanding amount of the asset remained the same. This event is treated as following:

	T&C Received from Vendor							
ISIN	EFF_D ATE	END_D ATE	ISSUER_LON G_NAME	PARENT_ISSUER_L ONG_NAME	AMT_O UTSD			
US06738 3AC36	12/29/ 2017	12/31/ 2017	C R BARD INC		677820 00			
US06738 3AC36	1/1/20 18	1/2/20 18	C R BARD INC	BECTON DICKINSON AND CO	677820 00			
Index Universe								
ISIN	EFF_D ATE	END_D ATE	ISSUER_NAM E	P_ISSUER_NAME	OUTST D			
US06738 3AC36	12/29/ 1/1/20 2017 18		C R BARD INC		677820 00			
US06738 3AC36	1/2/20 1/10/2 18 018		C R BARD INC	BECTON DICKINSON AND CO	677820 00			
	Issuer Amount Outstanding							
DATE	ISSUER			AMT_OUTS1	D			
12/29/20 17		C R BARI	DINC	610658000)			



1/1/2018	C R BARD INC	610658000
----------	--------------	-----------

12.5.1.5 Issuer Spin-Off

In June 2018, WYNDHAM HOTELS & RESORTS INC was spun-off from its parent entity WYNDHAM DESTINATIONS INC. Post the event, WYNDHAM HOTELS & RESORTS INC is a standalone entity and the bonds under this issuer remained under the same entity except that the new independent entity does not have a parent issuer anymore. Assets under the original parent entity remained the same.

	-	O Dogo	wad from Vandar (nor	ant antitul	
	ı,	&C Recei	ved from Vendor (par	ent entity)	
ISIN	EFF_ DATE	END_ DATE	ISSUER_LONG_NAME	PARENT_ISSUER_ LONG_NAME	AMT_ OUTS D
US0673 83AC36	6/1/2 018	6/3/2 018	WYNDHAM DESTINATIONS INC		40000 0000
US0673 83AC36	6/4/2 018	9/27/ 2018	WYNDHAM DESTINATIONS INC		40000 0000
		Inde	ex Universe (parent en	tity)	
ISIN	EFF_ DATE	END_ DATE	ISSUER_NAME	P_ISSUER_NAME	OUTST D
USU983 23AA39	6/1/2 018	6/3/2 018	WYNDHAM DESTINATIONS INC		40000 0000
USU983 23AA39	6/4/2 018	9/27/ 2018	WYNDHAM DESTINATIONS INC		40000 0000
		T&C Rece	eived from Vendor (su	bsidiary)	
ISIN	EFF_ DATE	END_ DATE	ISSUER_NAME	P_ISSUER_NAME	OUTST D
USU983 23AA39	6/1/2 018	6/18/ 2018	WYNDHAM HOTELS & RESORTS INC	WYNDHAM DESTINATIONS INC	50000 0000
USU983 23AA39	6/19/ 2018	8/7/2 018	WYNDHAM HOTELS & RESORTS INC		50000 0000
		Ind	lex Universe (subsidia	ry)	
ISIN	EFF_ DATE	END_ DATE	ISSUER_NAME	P_ISSUER_NAME	OUTST D



USU983 23AA39	6/1/2 018	6/18/ 2018	WYNDHAM HOTELS & RESORTS INC	WYNDHAM DESTINATIONS INC	50000 0000		
USU983 23AA39	6/19/ 2018	8/7/2 018	WYNDHAM HOTELS & RESORTS INC		50000 0000		
	Issuer Amount Outstanding						
DATE			ISSUER	AMT_OUTS	TD		
6/18/20 18	W	/YNDHAM I	DESTINATIONS INC	239006700	00		
6/19/20 18	W	/YNDHAM I	DESTINATIONS INC	239006700	00		

12.5.2 Asset Level Corporate Event Examples

12.5.2.1 Asset Called

For instance, Bond US854502AF89 changed status from "ISS" (issuance) to "TBC" (to-be-called) on Jan 25, 2019, and were called on Feb 25, 2019. Its outstanding amount changed to zero when its status changed to "CLD."

T&C Received from Vendor				
ISIN	ASSET_STATUS_CD	STATUS_EFF_DT	AMT_OUTSD	
US854502AF89	ISS	12/3/2013	40000000	
US854502AF89	TBC	1/25/2019	40000000	
US854502AF89	CLD	2/25/2019	0	
Index Universe				
ISIN	EVENT_TYPE	EVENT_EFF_DATE	OUTSTANDING_AMT	
US854502AF89	ISS	12/3/2013	40000000	
US854502AF89	CLD	2/25/2019	0	

12.5.2.2 Asset Recovered from Default

In July 2003, MIRANT AMERICAS GENERATION LLC, issuer of bond US60467PAH73, filed for bankruptcy. In January 2006, the issuer fully recovered from bankruptcy and made all missing interest payments. Outstanding amount of 850,000,000 remained unchanged.

T&C Received from Vendor



ISIN	ASSET_STATUS_C D	STATUS_EFF_DT	AMT_OUTSD
US60467PAH73	ISS	9/19/2001	85000000
US60467PAH73	DEF	7/14/2003	85000000
US60467PAH73	ISS	1/3/2006	85000000
Index Universe			
	muex	Universe	
ISIN	EVENT_TYPE	EVENT_EFF_DATE	OUTSTANDING_AM T
ISIN US60467PAH73			OUTSTANDING_AM T 850000000
	EVENT_TYPE	EVENT_EFF_DATE	Т

12.5.2.3 Asset Liquidated after Default

Bond US281023AX91 defaulted in December 2012 when its issuer EDISON MISSION ENERGY filed for bankruptcy. The bond was further liquidated as part of the issuer's plan of reorganization in March 2014.

T&C Received from Vendor				
ISIN	ASSET_STATUS_CD	STATUS_EFF_DT	AMT_OUTSD	
US281023AX9 1	ISS	11/20/2007	800000000	
US281023AX9 1	DEF	12/17/2012	800000000	
US281023AX9 1	LIQ	3/11/2014	0	
	Index Universe			
ISIN	EVENT_TYPE	EVENT_EFF_DATE	OUTSTANDING_AM T	
US281023AX9 1	ISS	11/20/2007	800000000	
US281023AX9 1	DEF	12/17/2012	800000000	
US281023AX9 1	LIQ	3/11/2014	0	



12.5.2.4 Asset Exchanged (One-to-One)

Bond US96647KAF93 was exchanged into a new bond US713448EA28 on Nov 9, 2018. Outstanding amount of 88,230,000 was transferred to the new bond.

T&C Received from Vendor				
ISIN	ASSET_STATUS_CD	STATUS_EFF_DT	AMT_OUTSD	
US96647KAG7 6	ISS	9/23/1996	21000000	
US96647KAG7 6	EXC	11/9/2018	0	
US713448EB0 1	IEX	11/9/2018	21000000	
	Index Universe			
ISIN	EVENT_TYPE	EVENT_EFF_DATE	OUTSTANDING_AM T	
US96647KAG7 6	ISS	9/23/1996	21000000	
US96647KAG7 6	EXC	11/9/2018	21000000	

12.5.2.5 Asset Exchanged (Multiple-to-One)

Bonds US611688AA01 and US61166WAC55 were exchanged into a new bond US07274NBA00 on Jul 12, 2018. Total outstanding amount of 318,220,000 was transferred to the new bond.

	T&C Received from Vendor			
ISIN	AMT_OUTSD_C HG_CD	AMT_OUT_DT	AMT_OUTSD	
US611688AA01	ISS	7/15/2005	150000000	
US611688AA01	EXC	7/12/2018	22975000	
US61166WAC55	ISS	7/15/2005	250000000	
US61166WAC55	EXC	7/12/2018	58805000	
US07274NBA00	IEX	7/12/2018	3182200000	
Index Universe				



ISIN	EVENT_ TYPE	EVENT_EFF_DA TE	OUTSTANDIN G_AMT	EFEFCTIVE_INSTRU MENT_ID
US611688 AA01	ISS	7/15/2005	150000000	
US611688 AA01	EXC	7/12/2018	22975000	US07274NBA00
US61166W AC55	ISS	7/15/2005	250000000	
US61166W AC55	EXC	7/12/2018	58805000	US07274NBA00

12.5.2.6 Asset Funged

Baby bond USA8372TAH17 was funged on Dec 19, 2018. The bond issue amount outstanding was decreased to zero and was added to the issue amount outstanding of the mother bond USA8372TAC20:

T&C Received from Vendor				
IS	IN	AMT_OUTSD_C HG_CD	STATUS_EFF_D T	AMT_OUTSD
USA837	2TAH17	ISS	11/6/2018	50000000
USA837	2TAH17	FNG	12/19/2018	0
USA837	2TAC20	RPN	10/22/2017	50000000
USA8372TAC20		RPN	12/19/2018	100000000
	Index Universe			
ISIN	EVENT_ TYPE	EVENT_EFF_DA TE	OUTSTANDING _AMT	EFEFCTIVE_INSTRU MENT_ID
USA8372 TAH17	ISS	11/6/2018	50000000	
USA8372 TAH17	FNG	12/19/2018	0	USA8372TAC20



12.6 Glossary

12.6.1 Bond Terminology

- Accrued Interest The amount of interest as a percentage of par that accrues between the last coupon date and the bond settlement date owed to a buyer of the bond.
- Amount outstanding The amount outstanding or par value of a bond
 determines not only the notional balance on which an issuer pays interest, but
 the amount of principal to be repaid by an issuer at the end of a bond's term. Par
 amount outstanding is seen as a measure of relative liquidity and as a proxy of
 the float available for investors to purchase, with larger bonds viewed as more
 accessible than smaller ones.
- **Bullet Bond** A bond whose entire principal value is paid all at once on the maturity date, as opposed to amortizing the bond over its lifetime. Bullet bonds cannot be redeemed early by an issuer, which means they are non-callable.
- Callable Bond A bond that can be redeemed or "called" by the issuer on or after
 a specific date. Interest payments on these bonds are typically higher to
 compensate buyers for reinvestment risk as issuers will tend to redeem them
 when prevailing interest rates fall as they can reissue/refinance at a lower rate.
- Convertible Bond A convertible bond is a fixed-income debt security that pays
 interest payments but can be converted into a predetermined number of
 common stock or equity shares. The conversion from the bond to stock can be
 done at certain times during the bond's life and is usually at the discretion of the
 bondholder.
- **Coupon** The effective interest rate for the instrument.
- **Coupon Payment Frequency** Represents the frequency of scheduled accrued interest payments per year.
- Credit Quality of a bond as measured by the ratings agencies, Moody's, Standard and Poor's, and Fitch. This is important for index users with investment guidelines that make a clear distinction between investment grade (rated BBB-/Baa3 and above) and high yield (rated BB+/Ba1 thru C-/C3) securities.
- Currency –Denomination of a bond's principal and interest payments
- Day Count Convention Represents the number of days in a month and the number of days assumed in a year. The day count convention is used to calculate the accrued interest on the offered instrument.
- Defaulted Bond A bond is defaulted when it fails to repay its interest or principal. A default can occur when a borrower is unable to make timely payments, misses payments, or avoids or stops making payments.



- Dual Currency Bond A debt instrument in which the coupon and principal
 payments are made in two different currencies. The currency in which the bond is
 issued, which is called the base currency, will be the currency in which interest
 payments are made.
- **Equity Clawbacks** Equity Clawbacks allow the issuer to refinance a certain amount of the outstanding bonds with proceeds from an equity offering.
- Exchange-Traded Notes A type of bond that does not pay interests and pays
 the return of the index it tracks at maturity. Prices of exchange-traded notes
 fluctuate like stocks.
- **Fixed-Rate Coupon** Coupon or interest payment on a bond that remains fixed at a given rate throughout the term of the bond.
- Floating-Rate Coupon Coupon or interest payment on a bond is tied to a
 benchmark rate such as a U.S. Treasury note rate, the Federal Reserve funds rate,
 the London Inter-bank Offered Rate (LIBOR), or the prime rate throughout the
 term of the bond. The coupon rate is calculated based on the aggregation of
 underlying index level and a predetermined margin spread.
- Hybrid securities Bonds that have the qualities of both an interest-bearing debt and equity. These allow borrowers to defer interest payments without defaulting.
 Deferred interest can be cumulative or non-cumulative. Interest payments are made from pre-taxed income.
- **Inflation linked bonds** Bonds where the principal to be repaid at maturity is indexed to inflation or deflation daily over the life of the bond.
- Issue Amount Represents the amount issued at initial issuance.
- Issue Date The settlement date for the first placement that resulted in an issuance of securities.
- Issuer Company, government, government-sponsored entity, or any other entity
 accessing capital markets and that sells newly created bonds to raise money for
 funding operations.
- Make Whole Call A type of call provision on a bond allowing the issuer to pay off remaining debt early. The issuer typically must make a lump sum payment to the investor derived from a formula based on the net present value (NPV) of future coupon payments that will not be paid incrementally because of the call combined with the principal payment the investor would have received at maturity.
- Maturity Redemption date of the security from the auction.
- NVCC Non-viability Contingent Convertibles are subordinated debt or preferred shares that are issued by banks in Canada and can be converted into common stocks if a trigger event occurs. This conversion has two potential trigger events:



- 1) when a bank is facing financial difficulties so severe that it is deemed "non-viable" by the Office of the Superintendent of Financial Institutions (OSFI); or 2) if a government injection of capital or similar support has been provided or agreed to, without which the bank would be non-viable.
- Par Value The face value of a security, typically in \$100 or \$1000.
- Parent issuer A parent issuer is a company that owns or controls the issuer through the ownership of greater than 50% of the voting stock.
- Payment-in-Kind Bond A bond that pays interest in additional bonds rather than cash. These are considered a type of deferred coupon bond and usually issued by firms in financial distress. Sometimes referred to as PIK bonds.
- Perpetual -Perpetual bond is a type of bond with no maturity date assigned.
 Issuers will make nonstop periodic coupon payments on perpetual bonds, and the issuer does not have the obligation to redeem the principal as no maturity is defined.
- Preferred Security A preferred security is a form of instrument with properties of both equity and a debt instrument and is typically considered a hybrid instrument. Preferred shareholders have priority over common stockholders when it comes to dividends, which generally yield more than common stock and can be paid monthly or quarterly.
- Private Placement A bond or other security that is sold to a small number of large, qualified investors (Qualified Institutional Buyers ("QIBs") for example) without being registered with the SEC.
- Puttable Bond A bond where the holder can demand the issuer redeem on or after specific dates before maturity. The interest payments will be lower than prevailing interest rates as the option to force redemption has value to the holder.
- Reg-S Bonds Bonds offered and sold outside the U.S. and thus not subject to SEC registration requirements. As such, offering participants (the issuer, banks involved in offer or their affiliates) cannot engage in direct selling efforts nor can offers and sales be made to U.S. persons, including U.S. persons physically located outside the U.S.
- Sector Classification of the bond issuer, recognizing the wide range of issuer types in the fixed income market including corporate, government and securitized borrowers.
- **Secured Debt** Any type of debt or general obligation that is protected by a guarantor or collateralized by a lien on specific assets of the borrower in the case of a bankruptcy or liquidation or failure to meet the terms for repayment.



- Senior Debt Senior unsecured debt of an issuer's outstanding bonds, is
 considered lower risk than subordinated debt. Although senior debt holders must
 be repaid before other unsecured creditors in a bankruptcy event, the securities
 are backed only by the credit of the issuer and its ability to service the debt.
- Sinking Bonds These are bonds backed by funds set aside to ensure principal
 and interest payments are made as promised and often accompanied by call
 schedules covering the life of the bond. They are often referred to as Sinkable
 Bonds or Sinking Fund Bonds.
- **Step-down Coupon** Coupon or interest payment on a bond that can decrease by a given increment at some point or points over the life of the bond.
- **Step-up Coupon** Coupon or interest payment on a bond that can increase by a given increment at some point or points over the life of the bond.
- **Strippable** It is the process of separating a bond into its principal component and interest components. These components are then sold separately into interest only and principal only bonds.
- Strips –STRIPS (Separate Trading of Registered Interest and Principal of Securities) are debt securities that are created through the process of coupon stripping. The bond's principal and interest have been separated as two separate instruments.
- **Subordinated Issues** Bonds or notes that rank below other debt in terms of claims on the issuer assets in the event of a bankruptcy or liquidation.
- Ultimate Parent Issuer An ultimate parent issuer is a company that owns or controls the parent issuer through the ownership of greater than 50% of the voting stock.
- **Unsecured Debt** –Any type of debt or general obligation that is not protected by a guarantor or collateralized by a lien on specific assets of the borrower in the case of a bankruptcy or liquidation or failure to meet the terms for repayment.
- Warrant-linked bond Bonds issued with warrants that entitle the bearer to buy shares in the issuing company at a predetermined price, usually following a given period.
- Zero-Coupon Bonds that do not have a coupon or make periodic interest
 payments. They sell at a discount to par value and pay out par value at maturity.
 The discount equates to interest paid by the issuer and is amortized over the
 holding period of the bond.
- **144(a) Bonds** Privately placed bonds that can trade under SEC rule 144(a). This rule allows privately placed bonds to trade among QIBs without the minimum two-year holding period assuming other provisions are met.



12.6.2 Single Security Analytics Terminology

- Convexity –This is the second derivative of the price-yield function and measures the second-order change in the price of a bond with respect to yield changes. Convexity is positive for conventional bonds. Negative convexity dampens the price appreciation if interest rates fall and aggravates the price decline if interest rates rise.
- **Current Yield** This is the ratio of the annual income (interest) received by the bond divided by the current price of the security.
- Duration Times Spread (DTS) Duration Times Spread is usually calculated as L-OAS * OASD. This measure is popular for spread/credit risk analysis, as the volatility of the spread return of a security is typically proportional to its DTS. DTS is one input of our Volatility & our Value FI Factor index.
- Key Rate Duration a component of Effective Duration, where the parallel shift in the par yield curve is replaced with a "tent-shaped" shift centered at a given keyrate node.
- **Macaulay Duration** This is a measure of the weighted average time to maturity (in years) for an investor to receive the present value cash flows from a bond.
- Maturity The time (in years) for which an instrument remains outstanding. The
 term refers to a finite period at the end of which the instrument will no longer
 exist and the principal is repaid with
- Modified Duration This is a measure of the effect that a 100bp change in interest rates will have on the price of a bond.
- Nominal Yield This represents the coupon rate on a bond. The nominal yield is
 the interest rate (to par value) that the bond issuer promises to pay the bond
 holders.
- Option-Adjusted Spread (OAS) This is the constant spread that when added to
 all discount rates from the government curve on the binomial interest rate tree
 model (used by the indices) will make the theoretical value of the future cash
 flows equal to the market price of the instrument.
- Yield-to-Maturity it represents the rate of return anticipated on a bond if held
 until its maturity. The YTM calculation accounts for the bond's current market
 price, par value, coupon interest rate and time to maturity under the assumptions
 that all cash flows received are reinvested at the same rate as the bond's current
 yield.
- Yield-to-Worst- Represents the lowest potential yield that an investor would receive on a bond if the issuer does not default. The yield to worst is calculated by making worst-case scenario assumptions on the issue by calculating the returns that would be received if provisions, including prepayment, call or sinking



fund, are used by the issuer. The YTW is used to evaluate the worst-case scenario for yield to help investors manage their risk and exposures.

12.7 Excluded Security Types

12.7.1 Excluded Instrument Types

Instrument Type Code	Description
ABS	Asset Backed Security
	Asset Covered Security
ACS	(Covered Bond)
	Certificate of
C2	Participation
	Certificate of
C3	Obligation
CAPSEC	Capital Security
	Insurance Linked
CAT	Security
CDDCDD	Contificate of Dominate
CDBCRP	Certificate of Deposit
CDINST	Certificate of Deposit - Institutional
CDINST	Collateralized Debt
CDO	Obligation
СБО	Synthetic Collateralized
CDOSYN	Debt Obligation
CLN	Credit Linked Note
CLIN	Credit Linked Note
COLLTR	Collateral Trust
COLLIN	Conditional Trade
CTF	Certificate
CVDBND	Covered Bond (Other)
	Depositary Share of
DEPSH	Preferred Stock
	Enhanced Equipment
EETC	Trust Certificate
EQUIPTR	Equipment Trust

Instrument Type Code	Description
LOB	Lease Obligation Bond
LPN	Loan Participation Note
LTRGAGE	Lettre de Gages (Covered Bond)
MBS	Mortgage-Backed Security
PASSTHRU	Pass Through Certificate
PFDSTK	Preferred Stock
DEOLETIN	Oeffentlicher Pfandbrief (Covered
PFOFFEN	Bond) Equity Participation Note
SAKOBL	Sakerstallda Obligation (Covered Bond)
STPROD	Structured Product
SUKIJA	Islamic Sukuk (Ijara)
SUKITH	Islamic Sukuk (Istithmar)
SUKMUD	Islamic Sukuk (Mudaraba)
SUKMUR	Islamic Sukuk (Murabaha)
SUKMUS	Islamic Sukuk (Musharaka)
SUKUK	Islamic Sukuk (Other)
SUKWAK	Islamic Sukuk (Wakala bil istithmar)



Instrument Type Code	Description
EQUNIT	Equity Unit
FAC	Facility Bond
INCBND	Income Bond
INCNT	Income Note
INT	Strip - Interest only

Instrument Type Code	Description
SYKHYB	Islamic Sukuk (Hybrid)
TR	Trust
TRCTF	Trust Certificate
	Preferred Security
TRPFDSEC	(Trust, SPV)
UNIT	Unit

12.7.2 Excluded Seniority Types

Seniority Type Code	Description
2NDLIEN	Senior Secured - Second Lien
2NDMTG	Senior Secured - Second Mortgage
3RDMTG	Senior Secured - Third Mortgage
MTG	Senior Secured - Mortgage
REFMTG	Senior Secured - General & Refunding Mortgage

12.7.3 Supported Equity Subcategories

Supported Classes	Description
ADR	American Depository Receipts
BDR	Brazilian Depository Receipts
BRAZILUNT	Brazilian Units
CAPSEC	Capital Securities (NYSE)
CEDEAR	Argentinian Depository Receipts
CEF	Closed-Ended Fund
CFD	Contract for Difference
CHESS	CHESS Depository Interests
CHINDR	Chinese Depository Receipts
СРО	Mexican Ordinary Participation Certificates
CPR	Convertible Preference Shares
CRTTRACK	Tracker Certificates
СИМ	Cumulative Preference Shares
DEFER	Deferred Shares



Supported Classes	Description
DEPOSITSHS	Depository Shares
DRC	Depository Receipt
DUTCHCERT	Dutch Certificates
DVR	Differential Voting Rights Shares
EDR	European Depository Receipts
ELN	Equity-linked Note
ETC	Exchange-Traded Commodity
ETF	Exchange-Traded Fund
ETFA	Alternative ETFs
ETFB	Fixed Income ETFs
ETFC	Commodity ETFs
ETFE	Equity ETFs
ETFM	Money Market ETFs
ETFO	Other ETFs
ETFR	Real Estate ETFs
ETFX	Mixed Asset ETFs
ETMF	Exchange-Traded Managed Fund
ETN	Exchange Traded Note
ETV	Exchange-Traded Products
FULLPAID	Fully Paid Ordinary Shares
GDR	Global Depository Receipts
GEAREDUNT	Geared Ordinary Units
GENUS	Genussscheine
GROWUNT	Growth Units
INDIDR	Indian Depository Receipts
INS	Insurance Fund
INVCERT	Investment Certificates
INVESTSHAR	Peruvian Investment Shares
IRREDEEM	Irredeemable Preference Shares
NONCPR	Non-Convertible Preference Shares
NONCUM	Non-Cumulative Preference Shares
NONPARTPRF	Non-Participating Preference Shares
NVDR	Thai Non-Voting Depository Receipts



Supported Classes	Description	
OPAL	OPALS (Optimised Portfolio as Listed Securities)	
OPF	Open-Ended Fund	
ORD	Ordinary Shares	
ORDSUBR	Ordinary Subscription Receipts	
PAIDSUBRTS	Paid Subscription Rights	
PAIDSUBSHS	Paid Subscription Shares	
PART	Participation	
PARTPAID	Partly Paid Ordinary Shares	
PARTPRF	Participating Preference Shares	
PDR	Philippine Depository Receipts	
PERPCAP	Perpetual Capital Securities	
PREFERRED	Preferred Shares	
PRF	Preference Shares	
PRFSUBR	Preference Subscription Receipts	
REDEEM	Redeemable Preference Shares	
REDEM	Redemption Shares	
RTS	Rights	
SAVE	Savings Shares	
STAPLED	Spread	
STKDIV	Stock Dividend	
SUBOPT	Subscription Option	
SUBSRTS	Subscription Rights	
SWEDDR	Swedish Depository Receipts	
TCR	Transferable Custody Receipt	
UNT	Unit	

12.7.4 Excluded Exchange or Source

EXCHANGE_CODE	Description
ADC	NASD Alternative Display Facility for NYSE/AMEX Issues
ADF	NASD ADF when trading NASDAQ Global Market
ADS	NASD ADF when trading NASDAQ Capital Market



EXCHANGE_CODE	Description
BDS	BOAT - MIFID Aggregator Feed
BQT	BeQuoted.com
BT1	Cboe BATS One
BZX	Cboe BZX PITCH
CT1	CeTO-Regulated Market
DBA	Deutsche Boerse AG MiFID II APA Service
FDI	Spanish Investment Funds
FEP	Financial Express
GSD	NASD ADF when trading NASDAQ Global Select Market
JSF	JAPAN SECURITIES FINANCE
LCC	NYSE National Exchange for Nasdaq Large Cap
LIP	Lipper
LPC	Lipper Canadian Mutual Funds
NBA	NASDAQ OMX NASDAQ Basic Amex
NBN	NASDAQ OMX NASDAQ Basic NYSE
NEO	Aequitas NEO-N
NGA	Nigerian Stock Exchange
NLB	Aequitas NEO-L
NXB	NASDAQ OMX - NASDAQ BASIC
OAP	Oslo Stock Exchange APA
ОКВ	Oesterreichische Kontrollbank AG (OeKB)
PPB	Proveedor Integral De Precios SA de CV
RCT	Source is a Refinitiv Contributor
REU	Refinitiv
SCC	NYSE National Exchange for Nasdaq Capital Market
THM	NASDAQ INTERMARKET
UNL	Unlisted Public Company Market (UPCOM)
XDS	Cross-market Data Service

12.8 MSCI Fixed Income Data Methodology Book Tracked Changes

First version reviewed and published in December 2019.



The following modifications are effective from June 2020.

- General coverage of additional currencies released to Fixed Income Asset Platform: CAD, GBP, EUR throughout the document
- Section 2 Opportunity Set and Eligibility Criteria
 - Section 2.5.1 Eligible Bond Types addition of asset coverage approved by the Fixed Income Data Committee
 - Section 2.6.3 Country of Domicile added detail on the eligibility of emerging markets
- Section 7 Forward Looking Information
 - o Addition of Section 7
- Section 8 Market Conventions
 - Added currency specific timing
- Section 11 Appendix
 - Addition of currency specific definitions for market calendars, timing of prices and reference data, reference curves, back-calculated history

The following modifications are effective from August 2021.

- Section 2- Opportunity Set and Eligibility Criteria
 - Section 2.2 Asset Classification addition of Sub-sovereign bonds and removal of municipal bonds in effort to create alignment with MSCI Entity Classification and Relationship Methodology
 - Section 2.3 Credit Quality added detail on exceptions for rating requirements for government issued bonds if the issuer is rated.
 - Section 2.5.2 Non-Eligible Bond Types Clarification denoting that only STRIPS bonds are ineligible.
 - Section 2.6.1 Issuer Amount Outstanding Clarification that STRIPS are excluded in calculation of issuer amount outstanding
- Section 5 Single Security Analytics
 - o Section 5.2.2 Yield-to-Worst Improvement to statistic definition
 - Section 5.4.2 Modified Convexity Correction to statistic definition b/c it is in relation to YTW as opposed to YTM
- Section 8 Market Conventions
 - Section 8.1 Market Calendars and Settlement Conventions removal of language stating "interest accrued during the month will be reflected within the calendar month" because RiskServer is not currently able to accommodate this desired interest accrual.
- Section 9 Data Sources and Quality Assurance



 Section 9.2.1 – Handling of Missing Prices – clarifying language as to how handle missing prices for unrated issuances given that price filling is based on rating.

Section 11 – Appendix

- Section 11.1.1 MSCI Average Rating Methodology clarifying language detailing that for unrated government bonds issuer level ratings are provided in-lieu
- Section 11.1.2 MSCI Issuer Rating Methodology addition of this section
- Added Section 11.7 MSCI Fixed Income Data Methodology Book Tracked Changes

The following modifications are effective from December 2021.

- Section 1 Opportunity Set and Eligibility Criteria
 - Added pf Additional Published Reference Data: covers additional reference data points including derived methodology supporting index calculations.
- Section 2 Opportunity Set and Eligibility Criteria
 - Section 2.4 Seniority Added exception of seniority types eligible to the Index Universe.
 - Section 2.5.1 Eligible Bond Types Introducing hybrid securities with deferrable interest payments that have not been deferred.
 - Section 2.5.2 Non-Eligible Bond Types Clarification denoting that hybrid securities whose interest payments have been deferred by the issuer, addition of excluded instrument types and seniority types.
 - Section 2.6.3 Country of Domicile Correction to eligible issuer country of domicile from Emerging Markets to Non-developed markets.
- Section 4 Reference Curves and Reference Rates
 - Section 4.2.1 Reference Rates Added usage of reference rates and applicable scope.
- Section 8 Additional Published Reference Data
 - Section 8.1 Government Amount Outstanding Allocation Addition of the section, announcing the support of additional data attributes, including data definition, representation, calculation methodology.
- Section 9 Market Conventions



- Section 9.2.3 Swap Data Timing Added timing of the swap pricing data for USD Secured Overnight Financing Rate, EUR Euro short-term rate, GBP Sterling Overnight Interbank Average rate
- Section 12 Appendices
 - Section 12.2.3. CAD Market Calendar Inclusion of newly announced federal statutory holiday, National Day for Truth and Reconciliation
 - Section 12.3.2.1. Zero-Coupon Swap Curve Clarification denoting ICE as provider under GBP and USD LIBOR®.
 - Section 12.3.2.2. Zero-Coupon Overnight Indexed Swap Curve Addition of this section
 - Section 12.3.3. ATM Swaption Implied Volatility Surface Addition of GBP SONIA to construct ATM swaption surface. Clarification of reference rates used in the market.
 - Section 12.6.1. Bond Terminology Added definition of Hybrid Securities.
 - Section 12.7. Excluded Security Types Addition of this section.

The following modifications are effective from April 2023.

- Section 2 Opportunity Set and Eligibility Criteria
 - Section 2.6.2 Minimum Issue Outstanding Add coverage for twelve newly onboard currencies
- Section 8 Additional Published Reference Data
 - Section 8.2 Has Equity Flag Addition of the section, announcing the support of additional data attributes, including data definition, representation, methodology.
- Section 9 Market Conventions
 - Section 9.2 Timing of Prices and Reference Data The table specifying the timing of the bond pricing data collection has been adjusted to reflect the addition of the APAC region, as well as granularity for primary and ancillary pricing sources.
- Section 12 Market Calendars and Settlement Conventions
 - Section 12.2.6 Section 12.2.17 Addition of the sections for market calendar of twelve newly onboard currencies
 - Section 12.3.1 Zero-Coupon Government Curves The table specifying the details about the curves constituent basket by currency / market has been adjusted to reflect the addition of twelve newly onboard currencies.



13 References

- 1. ICE Benchmark Administration ICE LIBOR Methodology Methodology https://www.theice.com/publicdocs/ICE_LIBOR_Methodology.pdf
- European Money Markets Institute EURIBOR Benchmark Statement Benchmark Governance https://www.emmi-benchmarks.eu/euribor-org/about-euribor.html
- Refinitiv Benchmark Services (UK) Limited Canadian Dollar Offered Rate (CDOR)
 Methodology
 https://www.refinitiv.com/content/dam/marketing/en_us/documents/methodology/cdor-methodology.pdf
- 4. Bank of England SONIA key features and policies *Governance* https://www.bankofengland.co.uk/markets/sonia-benchmark/sonia-key-features-and-policies
- 5. European Central Bank Euro short-term rate (€STR) Methodology and Policies
 https://www.ecb.europa.eu/paym/interest_rate_benchmarks/WG_euro_risk-free_rates/shared/pdf/ecb.ESTER_methodology_and_policies.en.pdf
- 6. Federal Reserve Bank of New York Secured Overnight Financing Rate Methodology
 - $\frac{https://www.newyorkfed.org/markets/reference-rates/additional-information-about-reference-rates\#sofr_ai_calculation_methodology$



Contact us

AMERICAS

clientservice@msci.com

Americas 1 888 588 4567 *
Atlanta + 1 404 551 3212
Boston + 1 617 532 0920
Chicago + 1 312 675 0545
Monterrey + 52 81 1253 4020
New York + 1 212 804 3901
San Francisco + 1 415 836 8800
São Paulo + 55 11 3706 1360

Toronto+1 416 628 1007

EUROPE, MIDDLE EAST & AFRICA

Cape Town + 27 21 673 0100
Frankfurt + 49 69 133 859 00
Geneva + 41 22 817 9777
London + 44 20 7618 2222
Milan + 39 02 5849 0415
Paris 0800 91 59 17 *

ASIA PACIFIC

China North 10800 852 1032 * China South 10800 152 1032 * Hong Kong +852 2844 9333 Mumbai + 91 22 6784 9160 Seoul 00798 8521 3392 * 800 852 3749 * Singapore Sydney +61 2 9033 9333 Taipei 008 0112 7513 * Thailand 0018 0015 6207 7181 * Tokyo +81 3 5290 1555

* = toll free

ABOUT MSCI

MSCI is a leading provider of critical decision support tools and services for the global investment community. With over 50 years of expertise in research, data and technology, we power better investment decisions by enabling clients to understand and analyze key drivers of risk and return and confidently build more effective portfolios. We create industry-leading research-enhanced solutions that clients use to gain insight into and improve transparency across the investment process.

The process for submitting a formal index complaint can be found on the index regulation page of MSCl's website at: https://www.msci.com/index-regulation.

To learn more, please visit www.msci.com.



Notice and disclaimer

This document and all of the information contained in it, including without limitation all text, data, graphs, charts (collectively, the "Information") is the property of MSCI Inc. or its subsidiaries (collectively, "MSCI"), or MSCI's licensors, direct or indirect suppliers or any third party involved in making or compiling any Information (collectively, with MSCI, the "Information Providers") and is provided for informational purposes only. The Information may not be modified, reverse-engineered, reproduced or redisseminated in whole or in part without prior written permission from MSCI

The Information may not be used to create derivative works or to verify or correct other data or information. For example (but without limitation), the Information may not be used to create indexes, databases, risk models, analytics, software, or in connection with the issuing, offering, sponsoring, managing or marketing of any securities, portfolios, financial products or other investment vehicles utilizing or based on, linked to, tracking or otherwise derived from the Information or any other MSCI data, information, products or services.

The user of the Information assumes the entire risk of any use it may make or permit to be made of the Information. NONE OF THE INFORMATION PROVIDERS MAKES ANY EXPRESS OR IMPLIED WARRANTIES OR REPRESENTATIONS WITH RESPECT TO THE INFORMATION (OR THE RESULTS TO BE OBTAINED BY THE USE THEREOF), AND TO THE MAXIMUM EXTENT PERMITTED BY APPLICABLE LAW, EACH INFORMATION PROVIDER EXPRESSLY DISCLAIMS ALL IMPLIED WARRANTIES (INCLUDING, WITHOUT LIMITATION, ANY IMPLIED WARRANTIES OF ORIGINALITY, ACCURACY, TIMELINESS, NON-INFRINGEMENT, COMPLETENESS, MERCHANTABILITY AND FITNESS FOR A PARTICULAR PURPOSE) WITH RESPECT TO ANY OF THE INFORMATION.

Without limiting any of the foregoing and to the maximum extent permitted by applicable law, in no event shall any Information Provider have any liability regarding any of the Information for any direct, indirect, special, punitive, consequential (including lost profits) or any other damages even if notified of the possibility of such damages. The foregoing shall not exclude or limit any liability that may not by applicable law be excluded or limited, including without limitation (as applicable), any liability for death or personal injury to the extent that such injury results from the negligence or willful default of itself, its servants, agents or sub-contractors.

Information containing any historical information, data or analysis should not be taken as an indication or guarantee of any future performance, analysis, forecast or prediction. Past performance does not guarantee future results.

The Information should not be relied on and is not a substitute for the skill, judgment and experience of the user, its management, employees, advisors and/or clients when making investment and other business decisions. All Information is impersonal and not tailored to the needs of any person, entity or group of persons.

None of the Information constitutes an offer to sell (or a solicitation of an offer to buy), any security, financial product or other investment vehicle or any trading strategy.

It is not possible to invest directly in an index. Exposure to an asset class or trading strategy or other category represented by an index is only available through third party investable instruments (if any) based on that index. MSCI does not issue, sponsor, endorse, market, offer, review or otherwise express any opinion regarding any fund, ETF, derivative or other security, investment, financial product or trading strategy that is based on, linked to or seeks to provide an investment return related to the performance of any MSCI index (collectively, "Index Linked Investments"). MSCI makes no assurance that any Index Linked Investments will accurately track index performance or provide positive investment returns. MSCI Inc. is not an investment adviser or fiduciary and MSCI makes no representation regarding the advisability of investing in any Index Linked Investments.

Index returns do not represent the results of actual trading of investible assets/securities. MSCI maintains and calculates indexes, but does not manage actual assets. Index returns do not reflect payment of any sales charges or fees an investor may pay to purchase the securities underlying the index or Index Linked Investments. The imposition of these fees and charges would cause the performance of an Index Linked Investment to be different than the MSCI index performance.

The Information may contain back tested data. Back-tested performance is not actual performance, but is hypothetical. There are frequently material differences between back tested performance results and actual results subsequently achieved by any investment strategy.

Constituents of MSCI equity indexes are listed companies, which are included in or excluded from the indexes according to the application of the relevant index methodologies. Accordingly, constituents in MSCI equity indexes may include MSCI Inc., clients of MSCI or suppliers to MSCI. Inclusion of a security within an MSCI index is not a recommendation by MSCI to buy, sell, or hold such security, nor is it considered to be investment advice.

Data and information produced by various affiliates of MSCI Inc., including MSCI ESG Research LLC and Barra LLC, may be used in calculating certain MSCI indexes. More information can be found in the relevant index methodologies on www.msci.com.

MSCI receives compensation in connection with licensing its indexes to third parties. MSCI Inc.'s revenue includes fees based on assets in Index Linked Investments. Information can be found in MSCI Inc.'s company filings on the Investor Relations section of www.msci.com.

MSCI ESG Research LLC is a Registered Investment Adviser under the Investment Advisers Act of 1940 and a subsidiary of MSCI Inc. Except with respect to any applicable products or services from MSCI ESG Research, neither MSCI nor any of its products or services recommends, endorses, approves or otherwise expresses any opinion regarding any issuer, securities, financial products or instruments or trading strategies and MSCI's products or services are not intended to constitute investment advice or a recommendation to make (or refrain from making) any kind of investment decision and may not be relied on as such. Issuers mentioned or included in any MSCI ESG Research materials may include MSCI Inc., clients of MSCI or suppliers to MSCI, and may also purchase research or other products or services from MSCI ESG Research. MSCI ESG Research materials, including materials utilized in any MSCI ESG Indexes or other products, have not been submitted to, nor received approval from, the United States Securities and Exchange Commission or any other regulatory body.

Any use of or access to products, services or information of MSCI requires a license from MSCI. MSCI, Barra, RiskMetrics, IPD and other MSCI brands and product names are the trademarks, service marks, or registered trademarks of MSCI or its subsidiaries in the United States and other jurisdictions. The Global Industry Classification Standard (GICS) was developed by and is the exclusive property of MSCI and Standard & Poor's. "Global Industry Classification Standard (GICS)" is a service mark of MSCI and Standard & Poor's.

MIFID2/MIFIR notice: MSCI ESG Research LLC does not distribute or act as an intermediary for financial instruments or structured deposits, nor does it deal on its own account, provide execution services for others or manage client accounts. No MSCI ESG Research product or service supports, promotes or is intended to support or promote any such activity. MSCI ESG Research is an independent provider of ESG data, reports and ratings based on published methodologies and available to clients on a subscription basis. We do not provide custom or one-off ratings or recommendations of securities or other financial instruments upon request.

Privacy notice: For information about how MSCI LLC collects and uses personal data concerning officers and directors, please refer to our Privacy Notice at https://www.msci.com/privacy-pledge.